

Enclosures for the 3VA Circuit Breaker family

3VA Circuit Breaker enclosures for the 125A, 250A, 400A, 600A, 800A and 1000A breakers provide a significant

enhancement of the Siemens product offering. The fundamental objective of this family of enclosures is to reduce installation cost of the breaker, as well as reducing the space required for low amperage breaker enclosures.

These enclosures support the 3VA 125A, 250A, 400A, 600A, 800A and 1000A

Enclosure Type	125A Catalog No.	150A/250A Catalog No.	400A/600A Catalog No.	800A/1000A Catalog No.
Type 1 Surface	3VAE125N1S	3VAE250N1S	3VAE6001S	3VAE8001S
Type 1 Flush	3VAE125N1F	3VAE250N1F	3VAE6001F	3VAE8001F
Type 3R	3VAE125N3R	3VAE250N3R	3VAE6003R	3VAE8003R
Type 12	3VAE125N12	3VAE250N12	3VAE60012	3VAE80012
Type 4X	3VAE125N4X	3VAE250N4X	3VAE6004X	3VAE8004X
Type 4X 316 Stainless	3VAE125N4X316	3VAE250N4X316	3VAE6004X316	3VAE8004X316

Replacement Neutral Kits:

Breaker Size	Rating	Neutral Catalog No.	Wire Range
125A		N125X	(1) #14 - 3/0 Cu/Al Grd. (1) #14 - #4 Cu/Al
150A, 250A		N250X	(1) #6 - 350 kcmil CU/AL (1) Grd. #14 - 1/0 CU/AL
	200%	N2250X	(2) #6 - 350 kcmil CU/AL (1) Grd. #6 - 2/0 CU/AL
400A, 600A, 800A, 1000A		HN656ACB	(2) 1/0 AWG - 600 kcmil CU/AL (2) Grd. #6 - 300 kcmil CU/AL
	200%	HN678ACB	(4) 1/0 AWG - 600 kcmil CU/AL (2) Grd. #6 - 300 kcmil CU/AL

Enclosures

Type 1S, 1F

A general indoor, sheet-steel enclosure for use in normal atmospheres. Listed for use as service entrance equipment.

Type 3R

An outdoor, sheet-steel enclosure providing protection against driving rain, sleet or snow. Listed for use as service entrance equipment.

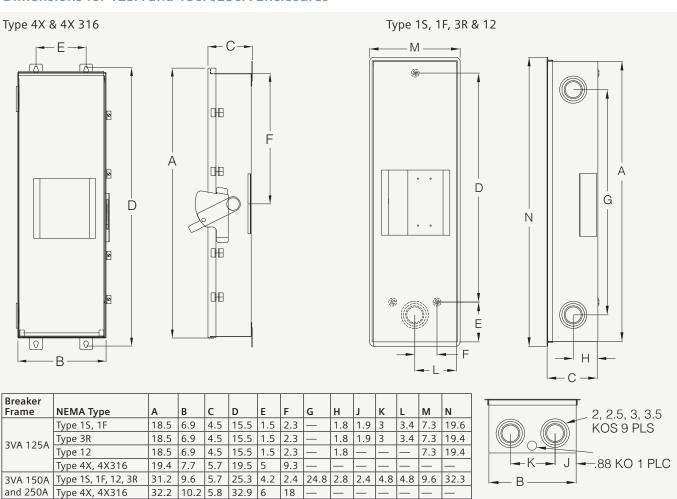
Type 12

A special-industry, sheet-steel enclosure for use in atmospheres containing particles of lint, dust, dirt, sawdust and other foreign matter. Listed for use as service entrance equipment.

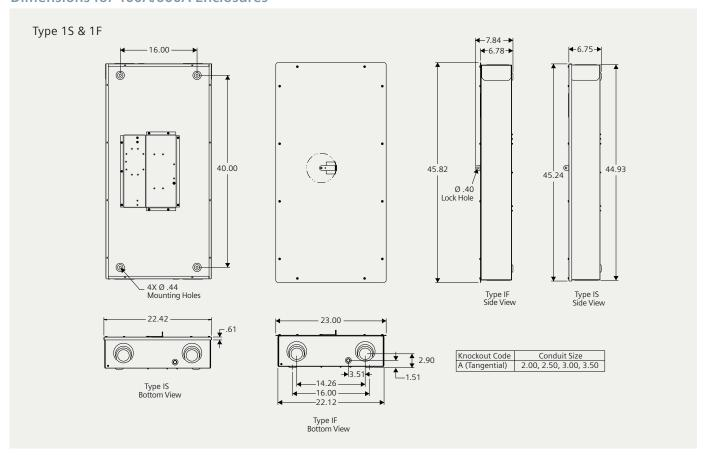
Type 4, 4X

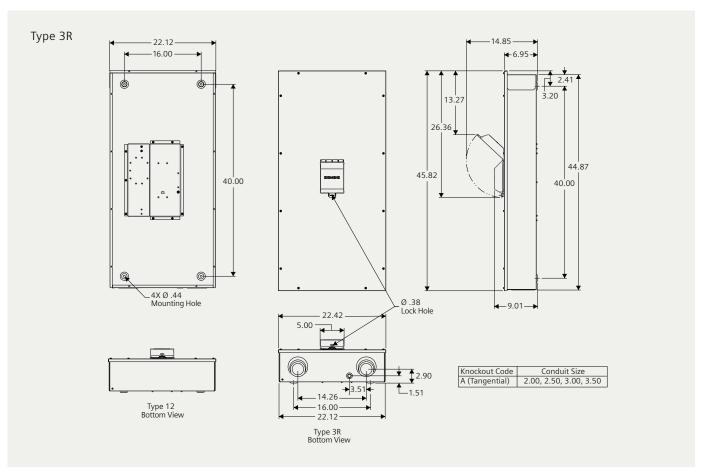
Stainless steel indoor or outdoor enclosure designed for use in areas where serious corrosion problems exist. They provide a degree of protection against windblown dust, rain, splashing water and hose-directed water. Available in both 304 Stainless Steel and 316 Stainless Steel. Meets Type 3, 4, 4X, 12 and 13 requirements and UL 508 Type 4 and 4X requirements. Listed for use as service entrance equipment.

Dimensions for 125A and 150A/250A Enclosures



Dimensions for 400A/600A Enclosures

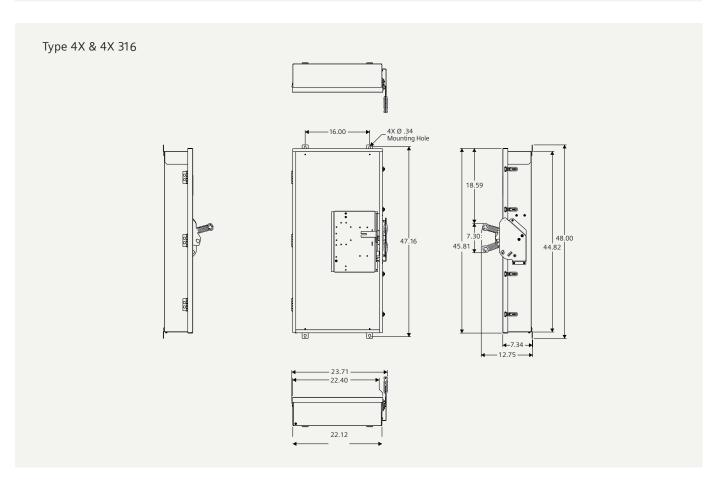




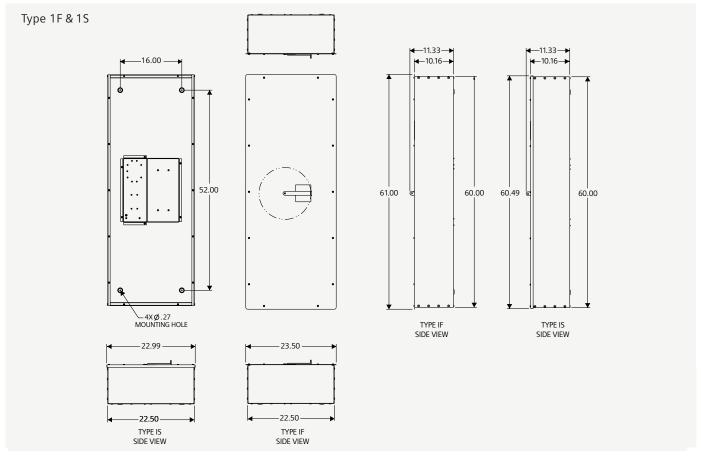
Dimensions for 400A/600A Enclosures

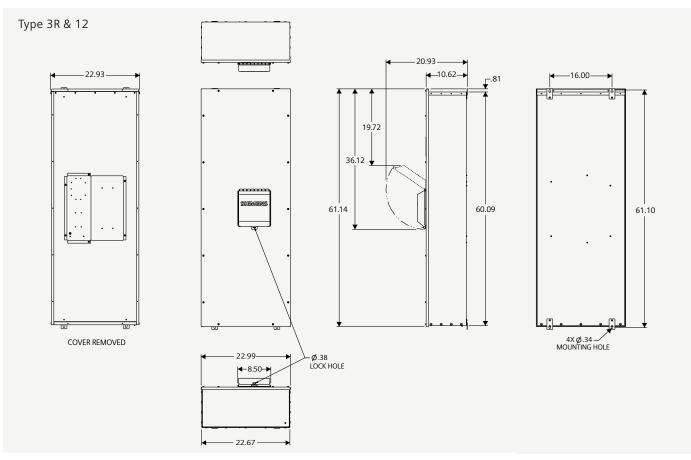
Type 12

A7.16

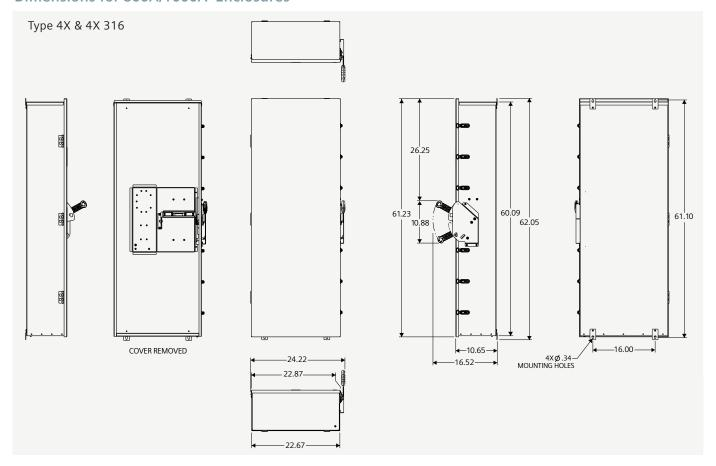


Dimensions for 800A/1000A Enclosures





Dimensions for 800A/1000A Enclosures



Published by Siemens Industry, Inc. 2021.

Siemens Industry, Inc. 3617 Parkway Ln Peachtree Corners, GA 30092 For more information, please contact our Customer Support Center. Phone: 1-800-241-4453

E-mail: info.us@siemens.com

usa.siemens.com/circuitbreakers

Order No.: CBDS-3VAEN-0421 Printed in U.S.A.

© 2021 Siemens Industry, Inc.

The technical data presented in this document is based on an actual case or on as-designed parameters, and therefore should not be relied upon for any specific application and does not constitute a performance guarantee for any projects. Actual results are dependent on variable conditions. Accordingly, Siemens does not make representations, warranties, or assurances as to the accuracy, currency or completeness of the content contained herein. If requested, we will provide specific technical data or specifications with respect to any customer's particular applications. Our company is constantly involved in engineering and development. For that reason, we reserve the right to modify, at any time, the technology and product specifications contained herein.