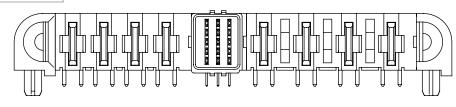


## **REVISION T**



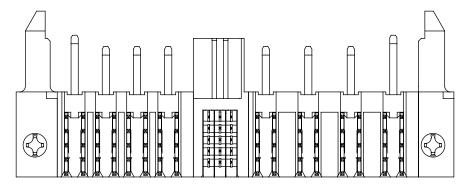


TABLE 2

(SEE NOTE 4)

"B"

2.54 [.100]

7.62 [.300]

12.70 [.500]

17.78 [.700]

22.86 [.900]

27.94 [1.100]

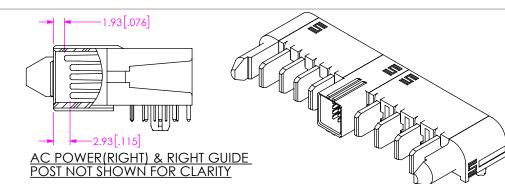


FIG 13 ET60T-D04-5-03-A04-X-RX-S-H SHOWN (DIFFERENT AS SHOWN, OTHERWISE SAME AS FIG 12)

| Г |              |               |               | -          |
|---|--------------|---------------|---------------|------------|
| L | TABLE 1      |               |               | TA         |
| L | (SEE NOTE 3) |               |               | (SEE       |
| L | POWER POS    | "A"           |               | SIGNAL POS |
| l | (LEFT)       | DC POWER      | AC POWER      | (-3 ROWS)  |
| L | 01           | N/A           | N/A           | -02        |
| L | -02          | 5.50 [.217]   | 7.50 [.295]   | -04        |
| L | -03          | 11.00 [.433]  | 15.00 [.591]  | -06        |
| L | -04          | 16.50 [.650]  | 22.50 [.886]  | -08        |
| L | -05          | 22.00 [.866]  | 30.00 [1.181] | -10        |
| L | -06          | 27.50 [1.083] | 37.50 [1.476] | -12        |
| L | -07          | 33.00 [1.299] | /             | ]          |
| L | -08          | 38.50 [1.516] | /             |            |
| L | -09          | 44.00 [1.732] | /             |            |
|   | -10          | 49.50 [1.949] | /             |            |

|           | TABLE 3       |               |  |  |  |
|-----------|---------------|---------------|--|--|--|
|           | (SEE NOTE 3)  |               |  |  |  |
| POWER POS | "C"           |               |  |  |  |
| (RIGHT)   | DC POWER      | AC POWER      |  |  |  |
| 01        | N/A           | N/A           |  |  |  |
| -02       | 5.50 [.217]   | 7.50 [.295]   |  |  |  |
| -03       | 11.00 [.433]  | 15.00 [.591]  |  |  |  |
| -04       | 16.50 [.650]  | 22.50 [.886]  |  |  |  |
| -05       | 22.00 [.866]  | 30.00 [1.181] |  |  |  |
| -06       | 27.50 [1.083] | 37.50 [1.476] |  |  |  |
| -07       | 33.00 [1.299] | /             |  |  |  |
| -08       | 38.50 [1.516] | /             |  |  |  |
| -09       | 44.00 [1.732] | /             |  |  |  |
| -10       | 49.50 [1.949] | 1             |  |  |  |
|           |               |               |  |  |  |

| TAD                     |              | 1          |
|-------------------------|--------------|------------|
| TAB<br>(SEE N           | -            |            |
| SIGNAL POS<br>(-5 ROWS) | "D"          | NO         |
| -01                     | N/A          | POW        |
| -02                     | 2.00 [.079]  |            |
| -03                     | 4.00 [.157]  | 1          |
| -04                     | 6.00 [.236]  | 1          |
| -05                     | 8.00 [.315]  |            |
| -06                     | 10.00 [.394] |            |
| -07                     | 12.00 [.472] |            |
| -08                     | 14.00 [.551] |            |
|                         |              | NO<br>POWE |
|                         |              |            |

\*

| TABLE 7 (SEE NOTE 3)         |              |  |
|------------------------------|--------------|--|
| NO OF SPLIT<br>POWER (LEFT)  | "G"          |  |
| -01                          | N/A          |  |
| -02                          | 8.00 [.315]  |  |
| -03                          | 16.00 [.630] |  |
| -04                          | 24.00 [.945] |  |
| TABLE 8 (SEE NOTE 3)         |              |  |
| NO OF SPLIT<br>POWER (RIGHT) | "H"          |  |
| -01                          | N/A          |  |
| -02                          | 8.00 [.315]  |  |
| -03                          | 16.00 [.630] |  |
| -04                          | 24.00 [.945] |  |


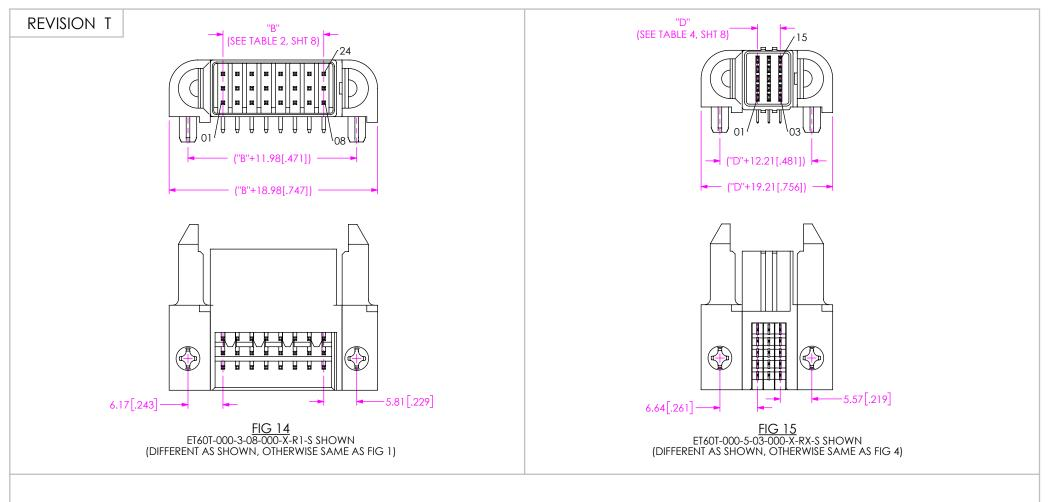
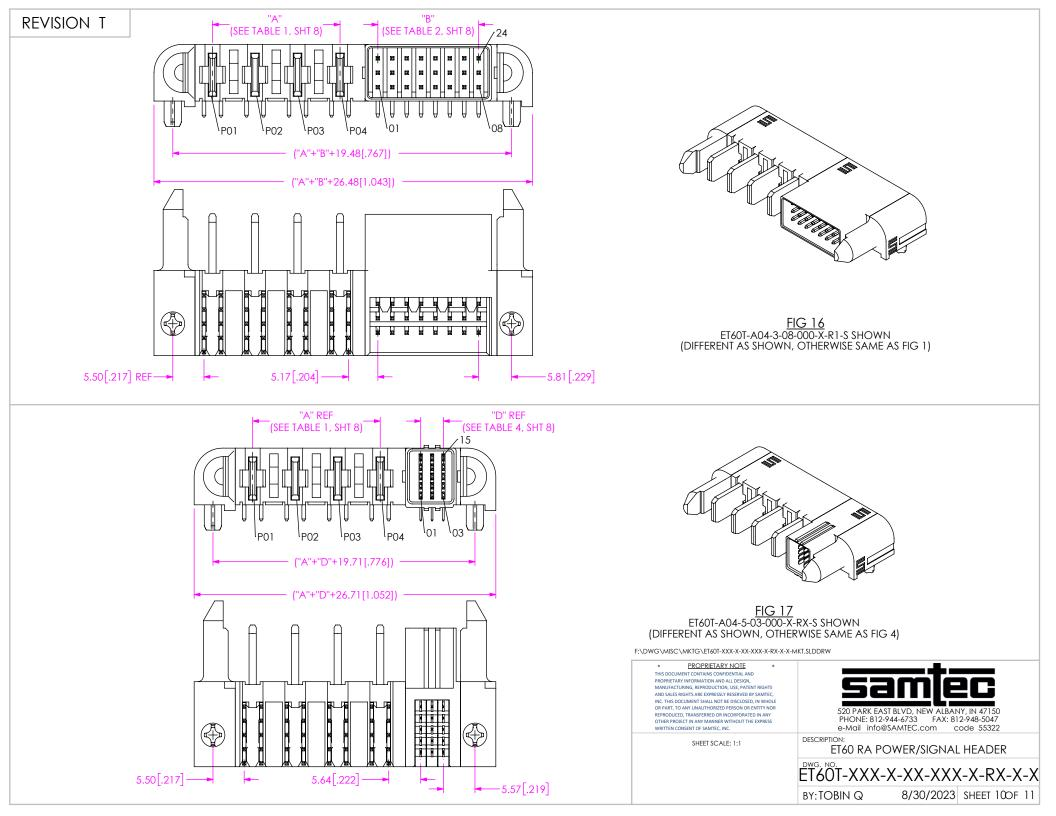


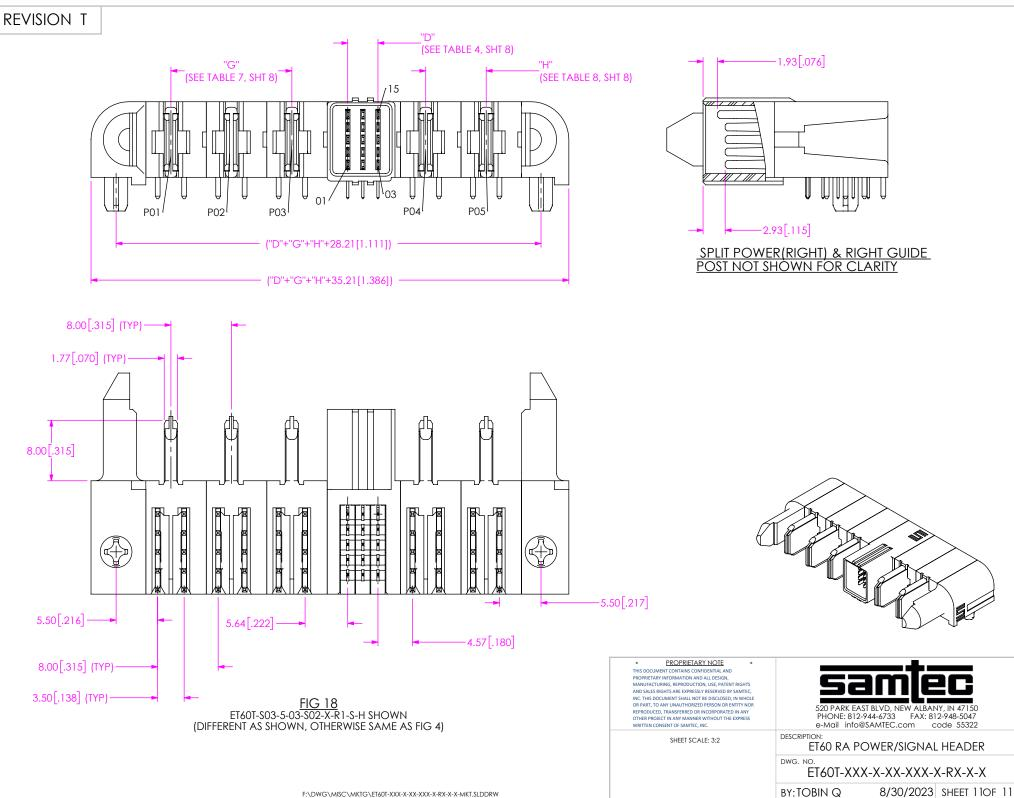
TABLE 5 "E" "F" TAIL -R1 2.84 [.112] 2.84 [.112] -R2 3.61 [.142] 3.41 [.134] -RP 3.28 [.129] 2.50 [.098]

F:\DWG\MISC\MKTG\ET60T-XXX-X-XX-XXX-X-RX-X-MKT.SLDDRW









F:\DWG\MISC\MKTG\ET60T-XXX-X-XX-XX-X-RX-X-MKT.SLDDRW