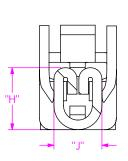


revision k



WIRE CRIMP SCALE 20:1

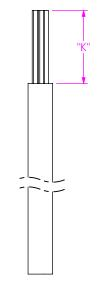
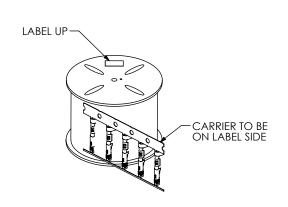


TABLE 2											
P/N	AWG	STRANDS / AWG	INSULATION OD	"H"	"J"	"K"	"P" MAX (TAB LENGTH)	"Q" MAX (VESTIGE LENGTH)	PULL FORCE (LBS)		
CC81X-2830-01-X	30	7/38	0.7366 - 0.889	.432	.838	3.180	.0075	.0010	1.5		
	30TC	7/38	0.7366 - 0.889	.432	.838	3.180	.0075	.0010	1.5		
	28	7/36	0.8128 - 0.9652	.457	.838	3.180	.0075	.0010	2		
	28TC	7/36	0.8128 - 0.9652	.457	.838	3.180	.0075	.0010	2		
CC81X-2426-01-X	26	7/34	1.2192 - 1.3716	.584	.889	3.180	.0075	.0010	3		
	24TC	7/32	1.0414 - 1.1938	.711	.889	3.180	.0075	.0010	5		
	24	7/32	1.3462-1.4986	.711	.889	3.180	.0075	.0010	5		

INSULATOR STRIP LENGTH

FIG 2 RECOMMENDED PROCESSING

UNWINDING DIRECTION



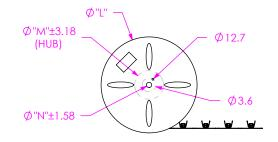


FIG 3
REEL SPECIFICATIONS

TABLE 3								
SUPPLIED	REEL PART NUMBER	"L"	"M"	"N"				
-R	RL-24-08.00-0.625	609.6	203.20	28.58				

PROPRIETARY NOTE

THIS DOCUMENT CONTAINS CONFIDENTIAL AND PROPRIETARY INFORMATION AND ALL DESIGN, MANUFACTURING, REPRODUCTION, USE, PATENT RIGHTS AND SALES RIGHTS ARE EXPRESSLY RESERVED BY SAMITEC, CHIES DOCUMENT SHALL NOT BE DISCLOSED, IN WHOLE OR PART, TO ANY UNALITHORIZED PERSON OR ENTITY NOR REPRODUCED, TRANSFERRED OR INCORPORATE DIN ANY OTHER PROJECT IN ANY MANURER WITHOUT THE EXPRESS WRITTEN CONSENT OF SAMITEC, IN

DO NOT SCALE DRAWING

SHEET SCALE: 8:1



520 PARK EAST BLVD, NEW ALBANY, IN 47150 PHONE: 812-944-6733 FAX: 812-948-5047 e-Mail info@SAMTEC.com code 55322

DESCRIPTION:

2mm C.L. DISCRETE WIRE CONTACT

DWG. NO.

CC81X-XXXX-01-X

BY: J. BORGELT 3/16/09 SHEET 2 OF 2

F:\DWG\MISC\MKTG\CC81X-XXXX-01-X-MKT.SLDDRW