REVISION E

DO NOT **SCALE FROM** THIS PRINT

DESIGNED & DIMENSIONED IN MILLIMETERS[INCHES]

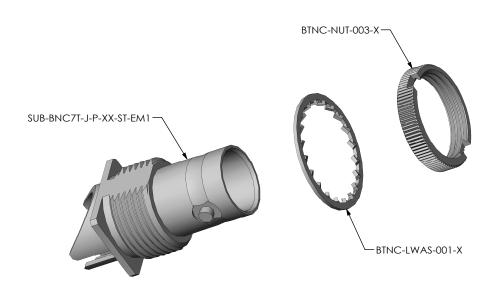


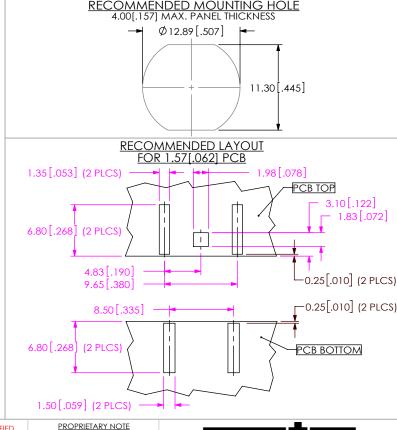
FIG 1 BNC7T-J-P-XX-ST-EM1 SHOWN

NOTES:

- 1. (C) REPRESENTS A CRITICAL DIMENSION.
- 2. FABRICATED PARTS MUST BE FREE OF SCRATCHES, TOOL MARKS, ETC.
- 3. SUPPLIER TO REMOVE BURRS.
- 4. RoHs COMPLIANT.
- 5. COMPONENT PLATING DESIGNATIONS:
- -H: .000030" MIN. GOLD OVER .000050. (MIN) NICKEL.
- -G .000010" MIN. GOLD OVER .000050" MIN. NICKEL
- -N: .000100" MIN. NICKEL.
- 6. ASSEMBLY PLATING DESIGNATIONS:
- -HN: (CENTER CONTACT)-H
 - (OUTER CONTACT) -N
 - (REMAINING METÁL PARTS) -N
- -GN, MN: (CENTER CONTACT)-G OUTER CONTACT) -N
 - (REMAINING METAL PARTS) -N
- 7. PRODUCT TO BE PACKAGED PER PACKAGING STANDARD CO-RF-WI-3040-M.

F:\DWG\MISC\MKTG\BNC7T-J-P-XX-ST-EM1-MKT.SLDDRW

BNC7T-J-P-XX-ST-EM1 **GENDER TERMINATION** -J: JACK -EM1: EDGE MOUNT (FOR 1.57[.062] THICK PCB) <u>TYPE</u> **ORIENTATION** -P: PCB -ST: STRAIGHT **PLATING SPECIFICATION** -HN: HEAVY GOLD/NICKEL (SEE NOTES 5 & 6) (SUB-BNC7T-J-P-HN-ST-EM1) (BTNC-NUT-003-N) (BTNC-LWAS-001-N) -GN: GOLD/NICKEL (SEE NOTES 5 & 6) (SUB-BNC7T-J-P-GN-ST-EM1) (BTNC-NUT-003-N) (BTNC-LWAS-001-N) -MN: MEDIUM GOLD/NICKEL (EXISTING CUSTOMERS ONLY) (SUB-BNC7T-J-P-GN-ST-EM1) (BTNC-NUT-003-N) (BTNC-LWAS-001-N) RECOMMENDED MOUNTING HOLE



UNLESS OTHERWISE SPECIFIED, DIMENSIONS ARE IN MILLIMETERS. TOLERANCES ARE:

DECIMALS **ANGLES** .X: ±0.3 [.01] .XX: ±0.13 [.005] .XXX: ±0.051 [.0020]

DO NOT SCALE DRAWING

THIS DOCUMENT CONTAINS INFORMATION

CONFIDENTIAL AND PROPRIETARY TO SAMTEC, INC. AND SHALL NOT BE REPRODUCED OR TRANSFERRED TO OTHER DOCUMENTS OR DISCLOSED TO OTHERS OR LISED FOR ANY PURPOSE OTHER THAN THAT WHICH IT WAS OBTAINED WITHOUT THE EXPRESSED WRITTEN CONSENT OF SAMTEC, INC.

SHEET SCALE: 2:1

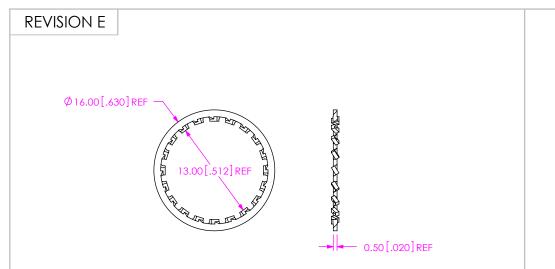
520 PARK EAST BLVD, NEW ALBANY, IN 47150 PHONE: 812-944-6733 FAX: 812-948-5047 e-Mail: info@SAMTEC.com

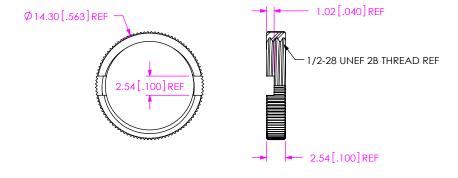
BNC7T EDGE MOUNT STRAIGHT JACK

DWG. NO.

BNC7T-J-P-XX-ST-EM1

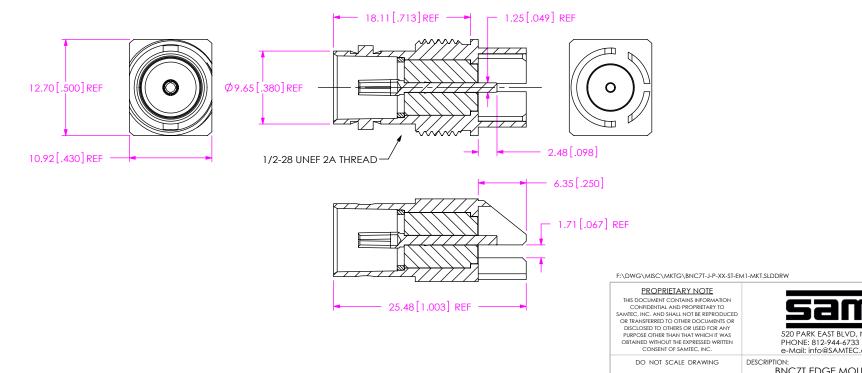
BY: G.HERMAN 01/04/2008 SHEET 1 OF 2





SAMTEC PART NUMBER	ITEM
BTNC-LWAS-001-X	LOCKWASHER

SAMTEC PART NUMBER ITEM BTNC-NUT-003-X KNURLED NUT



SAMTEC PART NUMBER **ITEM** SUB-BNC7T-J-P-XX-ST-EM1 SUB ASSEMBLY

SHEET SCALE: 2:1



520 PARK EAST BLVD, NEW ALBANY, IN 47150 PHONE: 812-944-6733 FAX: 812-948-5047 e-Mail: info@SAMTEC.com

BNC7T EDGE MOUNT STRAIGHT JACK

DWG. NO.

BNC7T-J-P-XX-ST-EM1

BY: G.HERMAN 01/04/2008 SHEET 2 OF 2