

RACON 12 S, THT outside, 3.6 ± 0.7 N, 1 NO



fields of application

- > Measurement-control-regulation
- > Mechanical and system engineering
- > Automotive
- > Electro-medical

special features

- > Gold contacts, reliable switching with low currents
- > Special tactile feedback
- > Different operating forces
- > Variable overall heights due to plunger
- > Terminal technology: SMT or THT
- > Traceability through product identification
- > sealable (tested media see Downloads)

CE

description

Our top-quality RACON 12 tactile switches – in the dimensions 12 x 12 mm – feature an unmistakeable click, high switching reliability, a sealed contact system and castability. That has made RACON the standard in many industries. Whether for automotive applications, systems with keycaps, or membrane keyboards, RACON impresses in the THT or SMT versions – for your application too.

RACON 12 tactile switches can be arranged individually, in rows or as key blocks. When used beneath membrane overlays, the RACON key switches should be combined with plungers. Suitable for the most important soldering techniques.

Soldering bath for THT versions

Reflow soldering for SMT versions

Vapor phase soldering for SMT versions

Manual soldering

Processing of the SMT designs with SMT automatic assembly machines

IMDS entry

technical data

/	general
	Calan

Color blue
Operating temperature, min. -40 °C
Operating temperature, max. 90 °C

Storage temperature, min. -50 °C
Storage temperature, max. 90 °C
illuminated No
Soldering time for manual 5 sec

soldering, max.

direct links

> RAFI eCatalog



Soldering temperature for manual

soldering

Soldering temperature for wave

soldering

Soldering Manual / wave

Solder heat resistance according

to standard

DIN EN 60068-2-20

350 °C

260 °C

Packaging Tube
Packaging unit 45 pcs.
net weight 1.2 g

Operating life 1,000,000 cycles B10 1,300,000 cycles

Degree of protection, front side, according to DIN EN 60529 IPx7
Degree of protection, rear side, according to DIN EN 60529 IPx7
MSL Moisture Sensitivity Level 1
Corrosive gas testing according to Yes

standard

MOQ order 450 pcs.

RoHS compliant Yes

REACH compliant Yes

Component material Elastomer

Product code 1A

> mounting diameters

Outside dimension, length 12 mm

Outside dimension, width 12 mm

Outside dimension, height $8,45^{\pm0,1}$ mm

Installation height $4.95^{\pm0.1}$ mm

Grid, min. 12.50 x 15.24 mm

> mechanical data

Actuation function momentary contact function

Operating force, max. 8 N

Operating force, min. $3.6 \pm 0.7 \text{ N}$ Switching travel $0.61^{\pm 0.1} \text{ mm}$

Contact function 1 NO

Contact system Snap-action contact

SPST - Single Pole Single Throw

Contact material Gold
Solderability Yes

Terminal on the rear THT outward

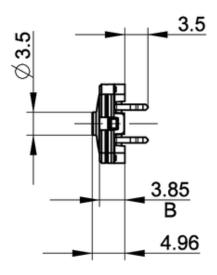
> electrical data

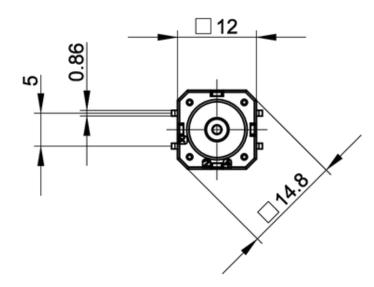
Rated voltage, min. 0.02 V
Rated voltage, max. 35 V
Rated current, min. 0.00001 A
Rated current, max. 0.1 A
Rated power, max. 1 W



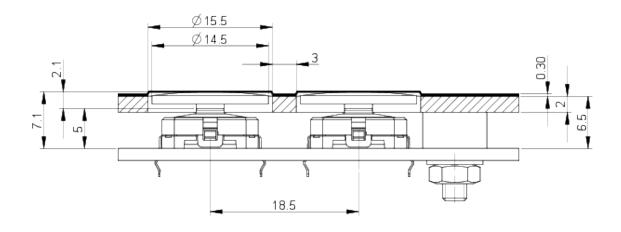
drawings

Dimensioned drawing



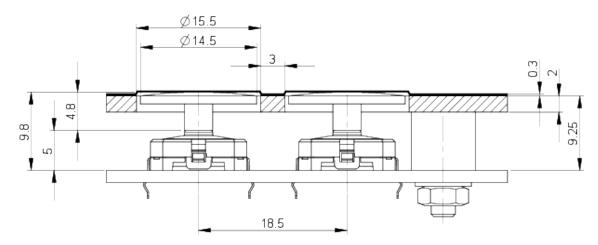


System drawing





System drawing



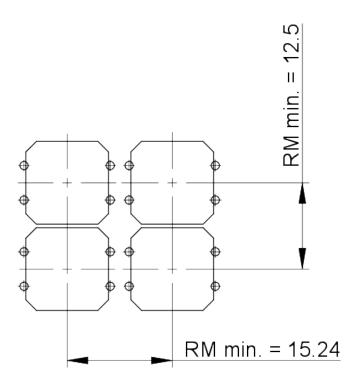
System drawing

THT connection external

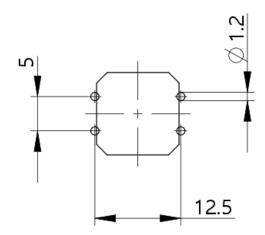
Recommended: Embossing: 0.35 mm Adhesive thickness: 0.15 mm FD spacer sleeve min.3 ST RM



PCB drawing



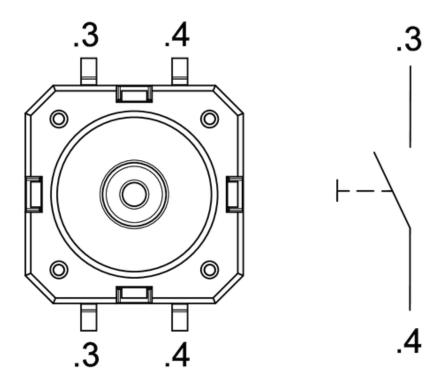
PCB drawing



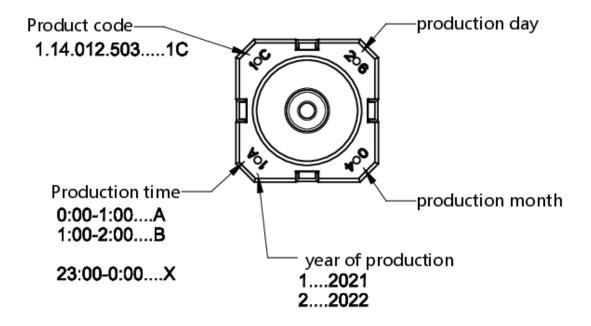
PCB hole pattern component side



Schematic diagram



Product labeling drawing





mounting

Medium Robust Electronics



Publication date: July 25, 2022

RACON 12 S

Valid for all variants RACON 12 S, 1.14.012.5XX-9XX

Approved potting compounds

WEVO-CHEMIE GmbH
 WEVOPUR 7210 FL/WEVONAT 507
 WEVOPUR PD4431 FL/WEVONAT 300

STOCKMAIER URETHANES GmbH & Co.KG
 Stobicast® L768.16 Polyol/Isocyanat

Important note

Maximum potting height B must not be exceeded.

Approved circuit board protection

Lackwerke Peters GmbH & Co.KG ELPEGUARD® SL 1307

Important note

If the tactile switch is completely painted, the paint may peel off the elastomer of the tactile switch during the first few actuations. Press the tactile switch only after the paint has hardened. We recommend leaving out the elastomer area when painting to prevent detachment.

TIEFCO Coating Company 3M[™] Novec[™] 1700

Important note

After coating, the contact resistance can increase. After repeated actuation, the contact resistance drops again under 100 m Ω .

General remark:

The potting, varnish and nano medium must be used in accordance with the manufacturer's technical data sheet. Actuation of the tactile switch only after the potting compound, varnish and nano medium has hardened.

Other potting compounds and processes for printed circuit board protection on request.

The information in this sheet only contains general descriptions and / or performance features, which may not apply precisely as described to the respective application, and which my change due to further product enhancements. The technical data, illustrations and other information about our products are the mere results of individual technical testing. These descriptions and other product features are only binding if they expressly agreed upon at the time of the conclusion of a binding contract. In all other cases, we reserve the right to make technical changes as well as changes of availability. Pictures and other graphic illustrations are approximations only. All product names may be trademarks or brand names of the RAFI Group or any other sub-supplier of RAFI. The use of such by any third parties for their own purposes may infringe the rights of the respective entity holding those rights. Subject to change and errors excepted. Details about delivery times and availability are noncommittal and have no legal force.

RAFI GmbH & Co. KG Ravensburger Str. 128-134, 88276 Berg / Ravensburg GERMANY – www.rafi-group.com

page 1 of 1

The information in this data sheet only contains general descriptions and / or performance features, which may not apply precisely as described to the respective application, and which my change due to further product enhancements. The technical data, illustrations and other information about our products are the mere results of individual technical testing. These descriptions and other product features are only binding if they expressly agreed upon at the time of the conclusion of a binding contract. In all other cases, we reserve the right to make technical changes as well as changes of availability. Pictures and other graphic illustrations are approximations only. All product names may be trademarks or brand names of the RAFI Group or any other sub-supplier of RAFI. The use of such by any third parties for their own purposes may infringe the rights of the respective entity holding those rights.

date: Jun 25, 2023 page: 7/7

RAFI GmbH & Co. KG