EAO – Your Expert Partner for Human Machine Interfaces

952F2000-00 - Stop switch

952F2000-00 - Stop switch



Attention: The preview is based on a sample product. This can differ from your current configuration.

Mounting

Behind panel depth Mounting cut-out Design

Front Front shape Front dimension

Other Attributes Weight

Operating-/Indication part

Lens optics Lens material Lens colour Lens profile Lens illumination

IP-Rating Front protection

Connection Method

Terminal

Actuator Switching action

Switching element

Switching current Contacts Switching system Contact material Switching voltage

Switching voltage

Stop switch



Ø 24 mm

0,019 kg

opaque Plastic red Mushroom non-illuminative

IP40

Solder 2.8 x 0.5 mm

Maintained


5 A 2 NC Slow-make switching element Silver 250 V AC



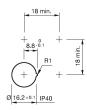
EAO – Your Expert Partner for Human Machine Interfaces

952F2000-00 - Stop switch

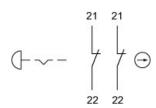
Dimensions



Mounting cut-outs



Wiring diagram



Additional information

Twist to unlock clockwise Use the location strip no. 260-0020-00 for anti-twisting of the front bezel. At momentary position the overturning force is max. 60 Ncm.

