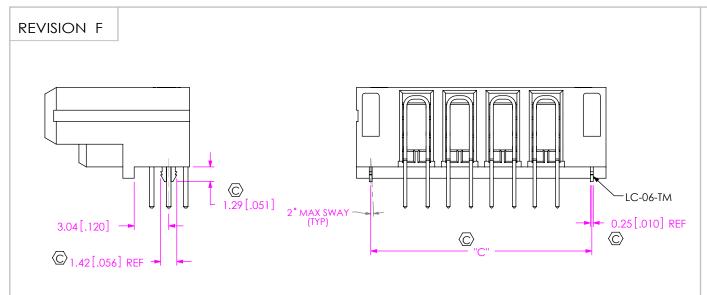
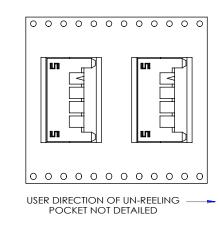


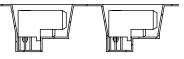
F:\dwg\sw\exisprod\assembly\150\UPS-XX-01-XX-X-RA-XX-XX-ASM.SLDDRW



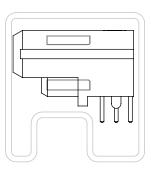
EIG\_2 (UPS-04-01-X-RA-LC SHOWN) (SAME AS FIG. 1, DIFFERENT AS SHOWN)

TABLE 3			
PLATING	POWER PIN CONTACT AREA	POWER PIN TAIL	
-L	LIGHT GOLD	MATTE TIN	
-T	MATTE TIN	MATTE TIN	





PACKAGING VIEW



PACKAGING TUBE VIEW

TUBE TABLE			
TAIL LENGTH	TUBE	PLUG	
ALL	PT-1-24-01-40	TP-13	

PROPRIETARY NOTE THIS DOCUMENT CONTAINES CONFIDENTIAL AND PROPRIETARY INFORMATION AND ALL DESIGN, MANUFACTURING, REPRODUCTION, USE, PATENT RIGHTS AND SAALS RIGHTS ARE EXPRESSIV RESERVED BY SAMTEC, INC. THIS DOCUMENTS FAULL NOT BE DISCLOSED, IN WHOLE OR PART, TO ANY UNAUTHORIZED PERSON OR ENTITY NOR REPRODUCET, TANAY MANNER WITHOUT THE DRIPESS WRITTEN CONSERVICE OF SAMTEC.	520 PARK EAST BLVD, NEW ALBANY, IN 47150 PHONE: 812-944-6733 FAX: 812-948-5047 e-Mail: info@SAMTEC.com code: 55322
DO NOT SCALE DRAWING	UPS-RA, ASSEMBLY
SHEET SCALE: 2:1	DWG. NO. UPS-XX-01-XX-X-RA-XX-XX
	BY: B RAY 10/09/2008 SHEET 2 OF 2