

F:\DWG\MISC\MKTG\TFC-1XX-XX-D-XX-X-XX-MKT.SLDDRW



PROPRIETARY INFORMATION AND ALL DESIGN,
MANUFACTURING, REPRODUCTION, USE, PATENT RIGHTS
AND SALES RIGHTS ARE EXPRESSLY RESERVED BY SAMTEC,
INC. THIS DOCUMENT SHALL NOT BE DISCLOSED, IN OCCUPIED
OR PART, TO ANY UNAUTHORIZED PERSON OR ENTITY NOR
EPRODUCED, TRANSFERRED OR INCORPORATED IN ANY
OTHER PROLECT IN ANY MANNER WITHOUT THE EXPRESS
WRITTEN CONSENT OF SAMTEC, IN

DO NOT SCALE DRAWING

SHEET SCALE: 2:1



520 PARK EAST BLVD, NEW ALBANY, IN 47150 PHONE: 812-944-6733 FAX: 812-948-5047 e-Mail info@SAMTEC.com code 55322

DESCRIPTION:

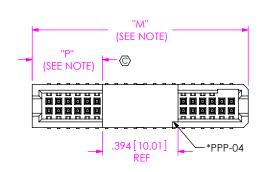
.050 X .050 TERMINAL STRIP

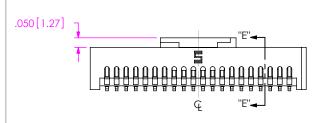
TFC-1XX-XX-XX-D-XX-XX

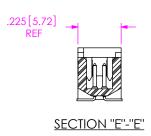
BY: BRATCHER 05/25/2001 SHEET 2 OF 4

REVISION A	١Q
------------	----

				TABLE 1					
LEAD STYLE	BODY	"A"	TERMINAL 1	TERMINAL 2	"C"	"D"	"E"	"F"	"J"
-01	TFM-XX-D-01-XX	.2200 [5.588]	T-1R16-01-XX-2	N/A	.428 [10.87]	.131 [3.33]	.303 [7.70]	.078 [1.98]	N/A
-11	TFM-XX-D-02-XX	.2900 [7.366]	T-1R20-03-XX	N/A	.645 [16.38]	.139 [3.53]	.375 [9.53]	.080 [2.03]	N/A
-21	TFM-XX-D-03-XX	.3600 [9.144]	T-1R20-04-XX	N/A	.645 [16.38]	.139 [3.53]	N/A	.080 [2.03]	N/A
-31	TFM-XX-D-04-XX	.4350 [11.049]	T-1R20-02-XX	N/A	.645 [16.38]	.139 [3.53]	.520 [13.21]	.080 [2.03]	N/A
-02	TFM-XX-D-01-XX	.2200 [5.588]	T-1R16-01-XX-2	N/A	.428 [10.87]	.131 [3.33]	.231 [5.87]	N/A	.226 [5.74]
-12	TFM-XX-D-02-XX	.2900 [7.366]	T-1R20-03-XX	N/A	.645 [16.38]	.139 [3.53]	.301 [7.65]	N/A	.296 [7.52]
-22	TFM-XX-D-03-XX	.3600 [9.144]	T-1R20-04-XX	N/A	.645 [16.38]	.139 [3.53]	.371 [9.42]	N/A	.366 [9.30]
-32	TFM-XX-D-04-XX	.4350 [11.049]	T-1R20-02-XX	N/A	.645 [16.38]	.139 [3.53]	.446 [11.33]	N/A	.441 [11.20]
-01-RA	TFM-XX-D-01-XX	.2200 [5.588]	T-1R16-02-XX	T-1R16-03-XX	N/A	.142 [3.61]	N/A	N/A	N/A



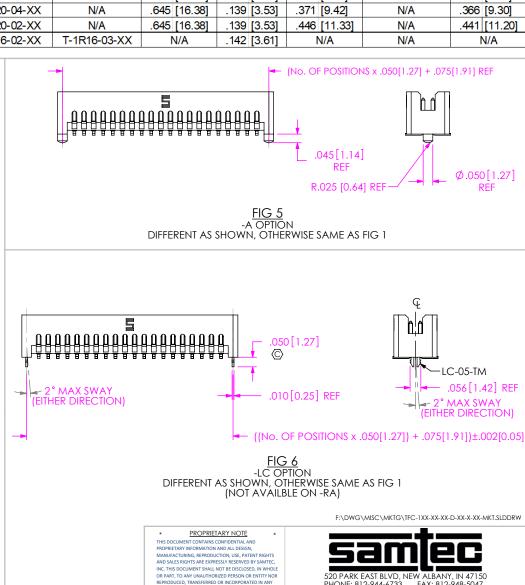




NOTE: "M" = (No. OF POS X .050[1.27]) + .125[3.18] (REF) "P" = {("M" - .394[10.01]) /2} \pm .020[.51]

* NOTCH ON PAD TO BE ON SAME END AS THE NOTCH IN THE TFM BODY

> <u>FIG 7</u> -P OPTION
> DIFFERENT AS SHOWN, OTHERWISE SAME AS FIG 1
> (PAD TO BE POSITIONED ON CL AS SHOWN)



WRITTEN CONSENT OF SAMTEC, INC.

DO NOT SCALE DRAWING

SHEET SCALE: 2:1

PHONE: 812-944-6733

DESCRIPTION:

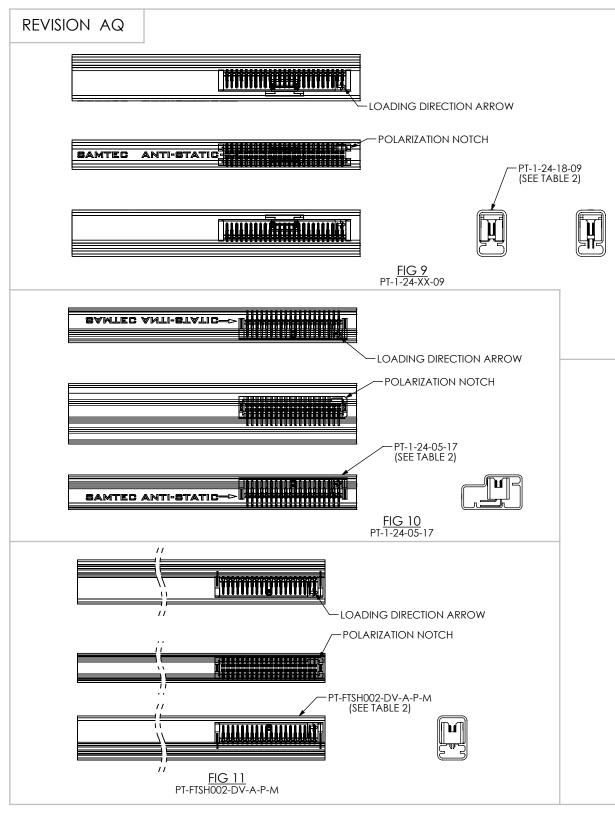
e-Mail info@SAMTEC.com

.050 X .050 TERMINAL STRIP

TFC-1XX-XX-XX-D-XX-XX BY: BRATCHER 05/25/2001 SHEET 3 OF 4

FAX: 812-948-5047

code 55322



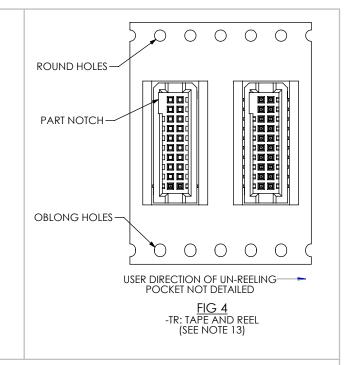


	TABLE 2							
LEAD STYLE	OPTION	TUBE	PLUG					
-01	-K, -LC-K, -LC-P, -A-P, -A-K, -P, -WT-P	PT-1-24-18-09	TP-09					
-01	BLANK, -A, -LC, -WT	PT-FTSH002-DV-A-P-M	TP-03					
-01-RA	ANY	PT-1-24-5-17	TP-07					
-11	BLANK, -A, -A-K, -LC, -LC-K, -K	PT-1-24-18-09	TP-09					
-11	-A-P, -LC-P, -P	PT-1-24-20-09	TP-07					
-21	BLANK, -A-P, -LC-P, -P	PT-1-24-05-09	TP-07					
-21	-A, -A-K, -LC, -LC-K, -K	PT-1-24-20-09	TP-07					
-31	BLANK, -A, -LC	PT-1-24-05-09	TP-07					
-31	-A-K, -LC-K, -K, -A-P, -LC-P, -P	PT-1-24-02-09	TP-07					
0.3	BLANK, -A, -A-K, -LC	PT-FTSH002-DV-A-P-M	TP-03					
-02	-LC-K, -K, -A-P, -LC-P, -P	PT-1-24-18-09	TP-09					
-12	ANY	PT-1-24-04-09	TP-07					
-22	BLANK, -A, -A-K, -LC, -LC-K, -K	PT-1-24-04-09	TP-07					
	-A-P, -LC-P, -P	PT-1-24-05-09	TP-07					
-32	ANY	PT-1-24-02-09	TP-07					

NOTE: PARTS TO BE PACKAGED WITH THE LOADING DIRECTION ARROW POINTED IN SAME DIRECTION AS THE ARROW ON TUBE.

F:\DWG\MISC\MKTG\TFC-1XX-XX-XX-D-XX-XX-MKT.SLDDRW

PROPRIETARY NOTE THIS DOCUMENT CONTAINS CONFIDENTIAL AND PROPRIETARY INFORMATION AND ALL DESIGN, MANUFACTURING, REPRODUCTION, USE, PATENT RIGHTS

AND SALES RIGHTS ARE EXPRESSLY RESERVED BY SAMTEC, INC. THIS DOCUMENT SHALL NOT BE DISCLOSED, IN WHOLE OR PART, TO ANY UNAUTHORIZED PERSON OR ENTITY NOR REPRODUCED TRANSFERRED OR INCORPORATED IN ANY OTHER PROJECT IN ANY MANNER WITHOUT THE EXPRESS WRITTEN CONSENT OF SAMTEC, INC.

DO NOT SCALE DRAWING

SHEET SCALE: 2:1



520 PARK EAST BLVD, NEW ALBANY, IN 47150 PHONE: 812-944-6733 FAX: 812-948-5047 e-Mail info@SAMTEC.com

DESCRIPTION:

.050 X .050 TERMINAL STRIP

TFC-1XX-XX-XX-D-XX-XX BY: BRATCHER 05/25/2001 | SHEET 4 OF 4