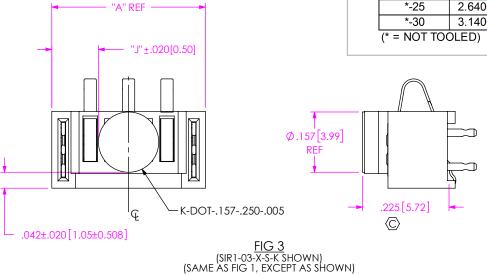


TABLE 3		
No. OF POS	"H"	"J"
-03	.3400 [8.636]	.122 [3.10]
-05	.5400 [13.716]	.222 [5.64]
-07	.7400 [18.796]	.322 [8.18]
-10	1.0400 [26.416]	.472 [11.99]
-15	1.5400 [39.116]	.722 [18.34]
*-20	2.1400 [54.356]	1.022 [25.96]
*-25	2.6400 [67.056]	1.272 [32.31]
*-30	3.1400 [79.756]	1.522 [38.66]



PROPRIETARY NOTE

THIS DOCUMENT CONTAINS CONFIDENTIAL AND PROPRIETARY INFORMATION AND ALL DESIGN, MANUFACTURING, REPRODUCTION, USE, PATENT RIGHTS AND SALES RIGHTS ARE EXPRESSLY RESERVED BY SAMTEC, INC. THIS DOCUMENT SHALL NOT BE DECLOSED, IN WHOLE OF PART, TO ANY UNAUTHORIZED PERSON OR ENTITY NOR PREPRODUCED, TRANSFERRED OR HOOSPIPORATED IN ANY OTHER PROJECT IN ANY MANUFER WITHOUT THE EXPRESS WRITTEN CONSENSOR OF SAMTE, ON

DO NOT SCALE DRAWING

SHEET SCALE: 4:1



520 PARK EAST BLVD, NEW ALBANY, IN 47150 PHONE: 812-944-6733 FAX: 812-948-5047 e-Mail info@SAMTEC.com code 55322

DESCRIPTION:

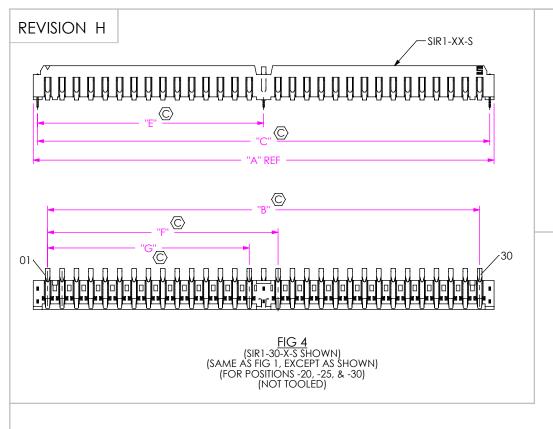
ONE PIECE POWER RIGHT ANGLE ASSEMBLY

DWG. NO.

SIR1-XX-X-S-X-XX

BY: ROY LUO 5/20/2010 SHEET 2 OF 4

F:\DWG\MISC\MKTG\SIR1-XX-X-S-X-X-XX-MKT.SLDDRW



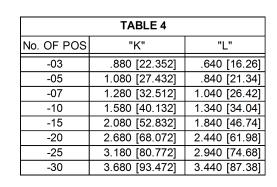


TABLE 5		
OPTION	THREADED INSERT	
-E	INS-14-2-56-115	
**-M	INS-14-M2-115-N	

** = METRIC THREADED INSERTS TO BE FLASH NICKEL PLATED

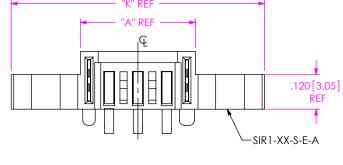
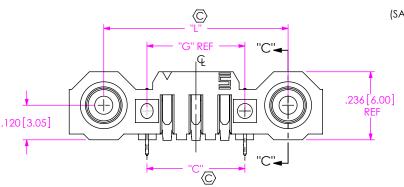
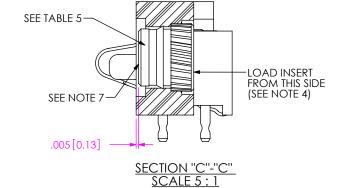


FIG 5 -E & -M OPTION (SIR1-03-X-S-X-A SHOWN) (SAME AS FIG 2, EXCEPT AS SHOWN) (NOT TOOLED)

F:\DWG\MISC\MKTG\SIR1-XX-X-S-X-X-XX-MKT.SLDDRW





* PROPRIETARY NOTE THIS DOCUMENT CONTAINS CONFIDENTIAL AND

PROPRIETARY INFORMATION AND ALL DESIGN,
MANUFACTURING, REPRODUCTION, USE, PATENT RIGHTS
MAND SLAES INGIFES ARE DEPRESSLY RESERVE BY SAMTEC,
INC. THIS DOCUMENT SHALL NOT BE DISCLOSED, IN WHOLE
OF PART, TO AN UNAUTHORIZED PERSON OR ENTITY NOR
REPRODUCED, TRANSFERRED OR INCORPORATED IN ANY
OTHER PROJECT IN ANY MANNER WITHOUT THE EXPRESS
WRITTEN CONSENT OF SAMTEC, INC.

DO NOT SCALE DRAWING

SHEET SCALE: 3:1



520 PARK EAST BLVD, NEW ALBANY, IN 47150 PHONE: 812-944-6733 FAX: 812-948-5047 e-Mail info@SAMTEC.com code 55322

DESCRIPTION:

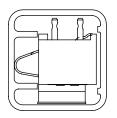
ONE PIECE POWER RIGHT ANGLE ASSEMBLY

VG. NO. _ . _ .

SIR1-XX-X-S-X-XX

BY: ROY LUO 5/20/2010 SHEET 3 OF 4





PACKAGING VIEW
TUBE: PT-1-24-11-63
PLUG: TP-09

PROPRIETARY NOTE

THIS DOCUMENT CONTAINS CONFIDENTIAL AND PROPRIETARY INFORMATION AND ALL DESIGN, MANUFACTURING, REPRODUCTION, U.S., PATENT RIGHTS AND SALES RIGHTS ARE EXPRESSLY RESERVED BY SAMTE, CH. THIS DOCUMENT SHALL NOT BE DISCLOSED, IN WHOLE OR PART, TO ANY UNAUTHORIZED PRESON OR ENTITY NOR PRODUCED, THANSFERED OR INCORPORATE IN ANY OTHER PROJECT IN ANY MANNER WITHOUT THE EXPRESS WRITTEN CONSENT OF SAMTE, IN

520 PARK EAST BLVD, NEW ALBANY, IN 47150 PHONE: 812-944-6733 FAX: 812-948-5047 e-Mail info@SAMTEC.com code 55322

DO NOT SCALE DRAWING

SHEET SCALE: 3:1

DESCRIPTION:

ONE PIECE POWER RIGHT ANGLE ASSEMBLY

SIR1-XX-X-S-X-XX

BY: ROY LUO 5/20/2010 SHEET 4 OF 4