

TABLE 7							
LEAD STYLE	"M"	"N"	"N" OES BODY CONTACT GROUND BLAN	" QFS BODY CONTACT GROUND PLANE	MATED TO	MATED	
LEADOTTEE	IVI	11	QI O DODI	OOMAO	GROOND I LANL	QMS-XX.XX	HEIGHT
-04.25	.293	.278	QFSS-26-04.25-D-XX-X	C-181-04.25-XX	T-1G20-04.25-L	QMS-05.75	.394[10.00] REF
						QMS-06.75	.433[11.00] REF
						QMS-09.75	.551[14.00] REF
-06.25	.371	.356	QFSS-26-06.25-D-XX-X	C-223-06.25-XX	T-1G28-06.25-L	QMS-05.75	.472[12.00] REF
						QMS-06.75	.512[13.00] REF
						QMS-09.75	.630[16.00] REF

SEE NOTE 4

TABLE 1				
No OF POSITIONS	No OF BANKS	COPLANARITY		
-026 THRU -078	1 THRU 3	.004[.10]		
-104 AND -130	4 AND 5	.006[.15]		

1. REPRESENTS A CRITICAL DIMENSION.

2. MAXIMUM BURR ALLOWANCE: .0015[0.038]

3. MINIMUM PUSHOUT FORCE: SIGNAL: .5 LB, GROUND: 1 LB, POWER: .5 LB, RF: .5 LB.

4. ALL CONTACTS ON THE -04.25 LEAD STYLE WILL BE SHEARED.

5. MAXIMUM VARIANCE OF .002[0.05].

6. DIMENSION APPLIES TO CONTACTS & GROUND PLANE.

7. GROUND PLANE PRESS HEIGHT MUST BE .003[0.08] LESS THAN THE MAXIMUM HEIGHT OR .001 [0.03] GREATER THAN THE MINIMUM HEIGHT OF THE TERMINAL.

8. TRAYS ARE STANDARD PACKAGING.

9. LEADSTYLE -01 MAY BE SUBSTITUTED IN PART CALLOUT FOR -04.25 FOR EXISTING CUSTOMERS ONLY.

10. ORDERS WILL BE PACKAGED ACCORDING TO THE SAMTEC PACKAGING EFFICIENCY

STANDARDS (SPES) FOUND ON WWW.SAMTEC.COM.

11. ATTACH LABEL TO EACH REEL. F:\DWG\MISC\MKTG\QFS-XXX-XX.XX-XX-D-XX-XXX-X-XX-MKT.SLDDRW

C .134[3,40] T-1G2X-XX.XX-L (SEE TABLE 7) (MEASURED CONTACT TO CONTACT) QFSS-26-XX.XX-D-02-A "M" ± .004[0.10] (SEE TABLE 7) (SEE NOTES 5, 6, & 7) $\langle C \rangle$ SEE TABLE 1 (SEE NOTE 6) C-XXX-XX.XX-XX-.320±.006 8.13±0.15 (SEE TABLE 7) SECTION "A"-"A" SCALE 3:1

PACKAGING

BLANK: TRAY (SEE NOTES 8 & 10)

-FR: FULL REEL QTY TAPE & REEL

-078 POS WITH NO END OPTIONS) (-104 & -130 POS NOT AVAILABLE IN -TR & FR)

(USE PPP-51, SEE FIG 4, SHT 2)

END OPTIONS -PC4: 4 POWER POS PER END (.062" THICK BOARD)

-PC8: 8 POWER POS PER END (.062" THICK BOARD)

(SEE FIG 3, SHEET 3) -PT4: 4 POWER POS PER END (.093" THICK BOARD)

(SEE FIG 3, SHEET 3)
-PT8: 8 POWER POS PER END (.093" THICK BOARD)

(SEE NOTES 10 & 11)

WITH NO END OPTIONS,

PICK & PLACE OPTION

-P: PICK & PLACE PAD

(SEE FIG 3, SHEET 3)

(SEE FIG 3, SHEET 3)

-RF1: 1 RF POS PER END (SEE FIG 5, SHEET 4)

-RF2: 2 RF POS PER EŃD (SEE FIG 6, SHEET 4) -RT1: 1 RT POS PER END

(SEE FIG 7, SHEET 5)

(-PXX & -RFX NOT AVAILABLE IN COMBINATION WITH -A OR -GP) (END OPTION APPLIES TO BOTH

ENDS, COMBINATIONS ARE NOT AVAILABLE)

-026, -052, & -078 ONLY)

(-RT1 AVAILABLE IN -026, -052, -078, & -104 POS WITH -A OPTION ONLY)

(-PXX, -RFX, & -RT1 AVAILABLE

ON -04.25 LEAD STYLE ONLY)

(-PXX & -RFX AVAILABLE IN POS

-TR: TAPE & RÈEL (SEE NOTES 10 & 11)

(-TR & -FR PACKAGING AVAILABLE FOR: -026 & -052 POS IN -04.25 LEAD STYLE,

-026 THRU -078 POS IN -06.25 LEAD STYLE

UNLESS OTHERWISE SPECIFIED. PROPRIETARY NOTE THIS DOCUMENT CONTAINS CONFIDENTIAL AND MANUFACTURING REPRODUCTION USE PATENT RIGHTS AND SALES RIGHTS ARE EXPRESSLY RESERVED BY SAMTEC, INC. THIS DOCUMENT SHALL NOT BE DISCLOSED. IN WHOLE OR PART, TO ANY UNAUTHORIZED PERSON OR ENTITY NOR REPRODUCED, TRANSFERRED OR INCORPORATED IN ANY OTHER PROJECT IN ANY MANNER WITHOUT THE EXPRESS WRITTEN CONSENT OF SAMTEC INC

QFS-XXX-XX.XX-XX-D-XX-XXX-X-XX

LEAD STYLE

-06.25

-04.25 (SEE NOTE 9)

ROW SPECIFICATION

-D: DOUBLE

OPTION

(AVAILABLE ON -04.25 LEAD STYLE ONLY)

* = NOT TOOLED

©,0040 [0,102]

-A: ALIGNMENT PIN

(SEE FIG 2, SHEET 2)

-GP: GUIDE HOLE

DO NOT SCALE DRAWING

INSULATOR: LCP, COLOR: BLACK CONTACTS & GROUND PLANE: PHOS BRONZE

ANGLES

2°



520 PARK EAST BLVD, NEW ALBANY, IN 47150 PHONE: 812-944-6733 FAX: 812-948-5047 e-Mail: info@SAMTEC.com code: 55322

DESCRIPTION

.635mm DOUBLE ROW TERMINAL STRIP

QFS-XXX-XX.XX-XX-D-XX-XXX-X-XX

BY: E.L.S.

6/09/2003

SHEET 1 OF 5

FIG 1 QFS-052-04.25-X-D-A SHOWN

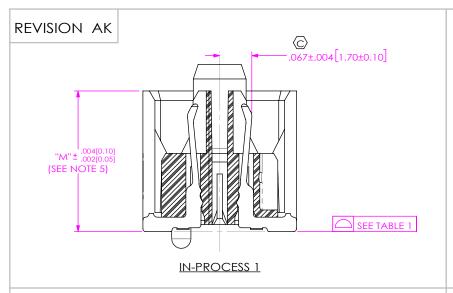
DIMENSIONS ARE IN INCHES.

TOLERANCES ARE:

.XX: ±.01[0.3] .XXX: ±.005[0.13]

.XXXX: ±.0020[0.051]

DECIMALS



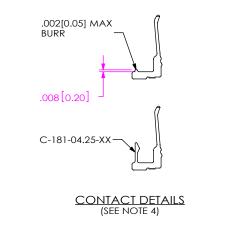
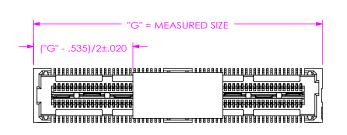
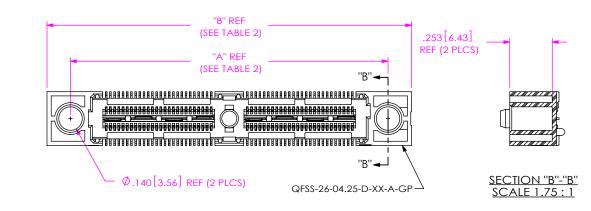


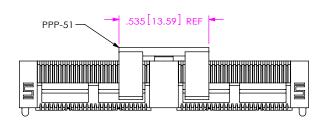
TABLE 2					
ASSEMBLY	"A"	"B"			
QFS-026-04.25-X-D-A-GP	1.050[26.67]	1.330[33.78]			
QFS-052-04.25-X-D-A-GP	1.890[48.00]	2.170[55.12]			
QFS-078-04.25-X-D-A-GP	2.730[69.34]	3.010[76.45]			
QFS-104-04.25-X-D-A-GP	3.570[90.68]	3.850[97.79]			
QFS-130-04.25-X-D-A-GP	4.410[112.01]	4.690[119.13]			

FIG 2

-GP: GUIDE HOLE OPTION
(QFS-052-04.25-X-D-A-GP SHOWN)
(NOT AVAILABLE WITH -PXX OPTIONS)
(AVAILABLE ON -04.25 LEAD STYLE ONLY)







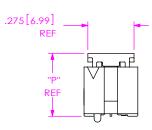


FIG 4
-P: PICK & PLACE PAD OPTION

TABLE 8			
LEAD STYLE	"P"		
-04.25	.373[9.47]		
-06.25	.451[11.46]		

	PROPRIETARY NOTE	
THIS DOCK	UMENT CONTAINS CONFIDENTIAL AND	
PROPRIETA	ARY INFORMATION AND ALL DESIGN,	
MANUFAC	CTURING, REPRODUCTION, USE, PATENT RIGH	ITS.
AND SALE	S RIGHTS ARE EXPRESSLY RESERVED BY SAMT	EC,
INC. THIS	DOCUMENT SHALL NOT BE DISCLOSED, IN WI	HOLE
OR PART,	TO ANY UNAUTHORIZED PERSON OR ENTITY	NOR
REPRODU	CED, TRANSFERRED OR INCORPORATED IN AI	NY
OTHER PR	OJECT IN ANY MANNER WITHOUT THE EXPRE	ESS
WRITTEN	CONSENT OF SAMTEC INC	

DO NOT SCALE DRAWING

e-Mail: info@SAMTEC.com code: .

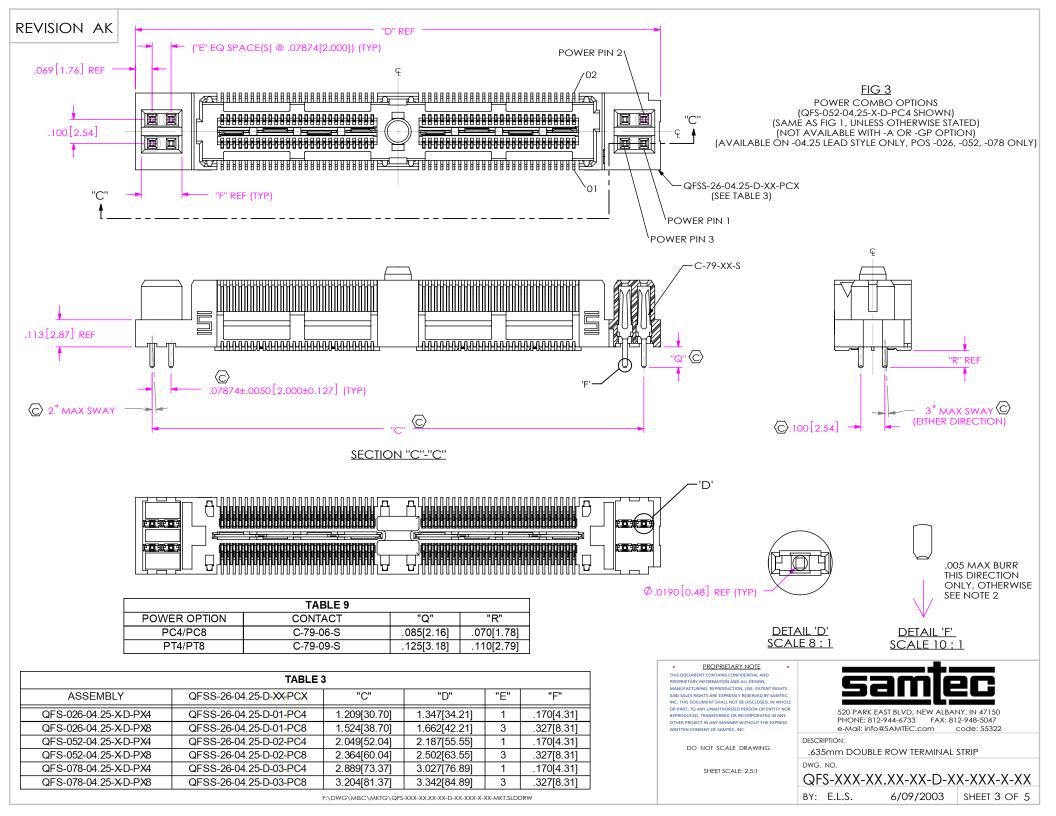
DESCRIPTION:
.635mm DOUBLE ROW TERMINAL STRIP

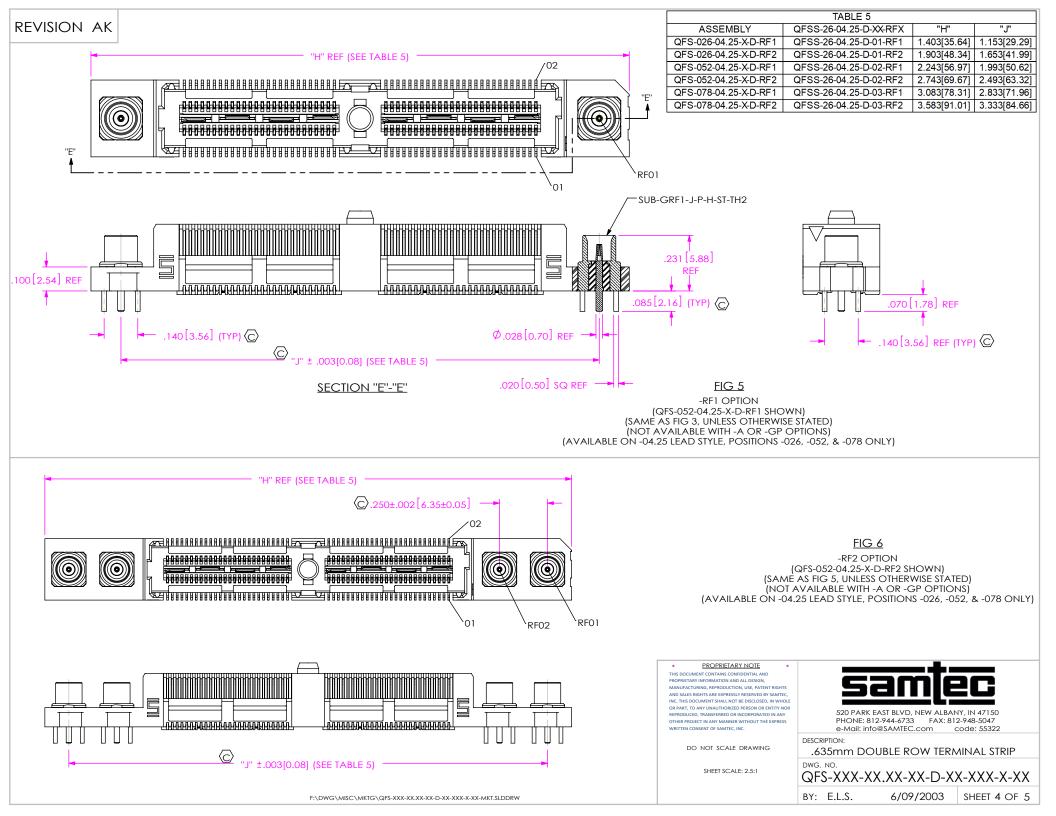
SHEET SCALE: 2.5:1

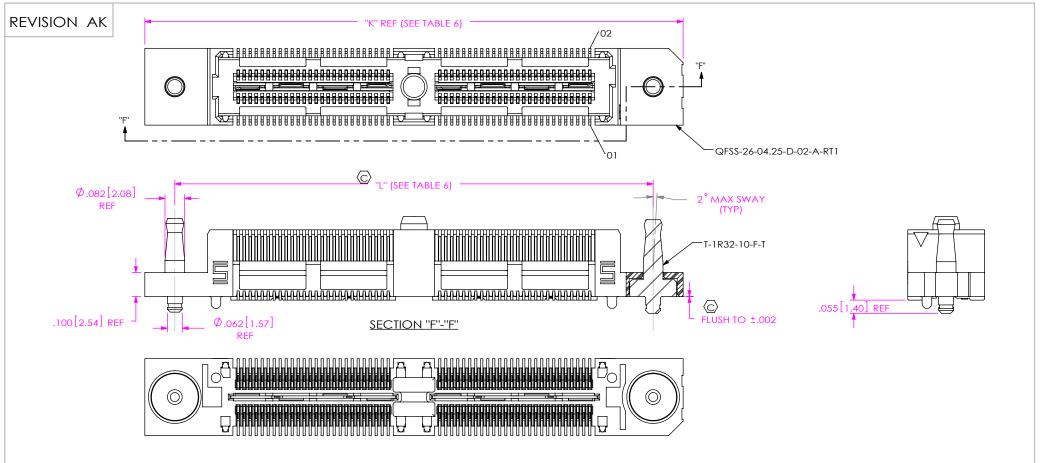
QFS-XXX-XX.XX-XX-D-XX-XXX-XX BY: E.L.S. 6/09/2003 SHEET 2 OF 5

520 PARK EAST BLVD, NEW ALBANY, IN 47150 PHONE: 812-944-6733 FAX: 812-948-5047

F:\DWG\MISC\MKTG\QFS-XXX-XX.XX-XX-D-XX-XXX-X-XX-MKT.SLDDRW







<u>FIG 7</u>

-RT1 OPTION

(QFS-052-04.25-X-D-A-RT1 SHOWN)

(SAME AS FIG 3, UNLESS OTHERWISE STATED)

(NOT AVAILABLE WITH -GP OR -RFX OPTIONS)

(AVAILABLE ON -04.25 LEAD STYLE, POSITIONS -026, -052, -078, & -104 WITH -A OPTION ONLY)

TABLE 6					
ASSEMBLY	QFSS-26-04.25-D-XX-RTX	"K"	"L"		
QFS-026-04.25-X-D-A-RT1	QFSS-26-04.25-D-01-A-RT1	1.403[35.64]	1.153[29.29]		
QFS-052-04.25-X-D-A-RT1	QFSS-26-04.25-D-02-A-RT1	2.243[56.97]	1.993[50.62]		
QFS-078-04.25-X-D-A-RT1	QFSS-26-04.25-D-03-A-RT1	3.083[28.31]	2.833[71.96]		
QFS-104-04.25-X-D-A-RT1	QFSS-26-04.25-D-04-A-RT1	3.923[99.64]	3.673[93.29]		

* PROPRIETARY NOTE THIS DOCUMENT CONTAINS CONFIDENTIAL AND PROPRIETARY INFORMATION AND ALL DESIGN, MANUFACTURING, REPRODUCTION, USE, PATENT RIGI

MANUFACTURING, REPRODUCTION, USE, PATENT RIGHTS AND SALES RIGHTS ARE EPRESSLY RESERVED BY SAMMEC, INC. THIS DOCUMENT SHALL NOT BE DISCLOSED, IN WHOLE OR PART, TO ANY UNAUTHORIZED PERSON OR ENTITY NOR REPRODUCED, TRANSFERRED OR INCORPORATED IN ANY OTHER PROJECT IN ANY MANNER WITHOUT THE EXPRESS WRITTEN CONSENT OF SAMMEC, INC.

DO NOT SCALE DRAWING

SHEET SCALE: 2.5:1

samtec

520 PARK EAST BLVD, NEW ALBANY, IN 47150 PHONE: 812-944-6733 FAX: 812-948-5047 e-Mail: info@SAMTEC.com code: 55322

DESCRIPTION:

.635mm DOUBLE ROW TERMINAL STRIP

WG. NO.

QFS-XXX-XX.XX-XX-D-XX-XXX-X-XX

BY: E.L.S. 6/09/2003 SHEET 5 OF 5