



TABLE 1								
No OF POS.	"A"	"B"	"C"	"D"	"E"	"F"	"G"	"H"
-05	10.20 [0.402]	7.20 [0.283]	9.10 [0.358]	2.00 [0.079]	6.00 [0.236]	7.25 [0.285]	5.15 [0.203]	7.36 [0.290]
-10	12.70 [0.500]	9.70 [0.382]	11.60 [0.457]	4.50 [0.177]	8.50 [0.335]	9.75 [0.384]	7.65 [0.301]	9.86 [0.388]
-20	17.70 [0.697]	14.70 [0.579]	16.60 [0.654]	9.50 [0.374]	13.50 [0.531]	14.75 [0.581]	12.65 [0.498]	14.86 [0.585]
-30	22.70 [0.894]	19.70 [0.776]	21.60 [0.850]	14.50 [0.571]	18.50 [0.728]	19.75 [0.778]	17.65 [0.695]	19.86 [0.782]
-40	27.70 [1.091]	24.70 [0.972]	26.60 [1.047]	19.50 [0.768]	23.50 [0.925]	24.75 [0.974]	22.65 [0.892]	24.86 [0.979]
-50	32.70 [1.287]	29.70 [1.169]	31.60 [1.244]	24.50 [0.965]	28.50 [1.122]	29.75 [1.171]	27.65 [1.089]	29.86 [1.176]

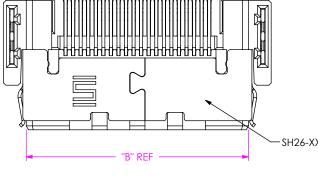
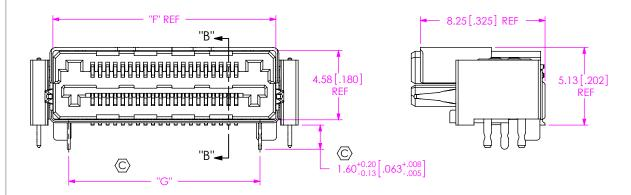
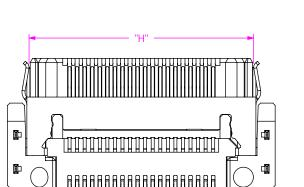


FIG 2 LSHM-120-X1-XXX-RH-A-S-X-XX SHOWN (SAME AS FIG 1, EXCEPT AS SHOWN)

-SH26-XX-01-RH-N





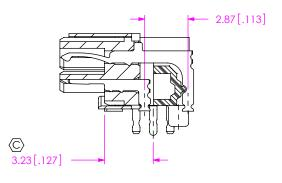


TABLE 2				
LEAD STYLE	CONTACT			
-01	C-261-04-XXX			
-01	C-261-05-XXX			
-l 1	C-261-L4-XXX			
1	C-261-L5-XXX			



## \* PROPRIETARY NOTE THIS DOCUMENT CONTAINS CONFIDENTIAL AND

PROPRIETARY INFORMATION AND ALL DESIGN,
MANUFACTURING, REPRODUCTION, USE, PATENT RIGHTS
AND SALES RIGHTS ARE EXPRESSLY RESERVED BY SAMITEC,
INC. THIS DOCUMENT SHALL NOT BE DISCLOSED, IN WITHOU
OR PART, TO ANY UNAUTHORIZED PERSON OR REITHOR
REPRODUCED, TRANSFERRED OR INCORPORATED IN ANY
OTHER PROJECT IN ANY MANNER WITHOUT THE EXPRESS
WRITTEN CONSENT OF SAMITEC, IN

DO NOT SCALE DRAWING

SHEET SCALE: 4:1



520 PARK EAST BLVD, NEW ALBANY, IN 47150 PHONE: 812-944-6733 FAX: 812-948-5047 e-Mail info@SAMTEC.com code 55322

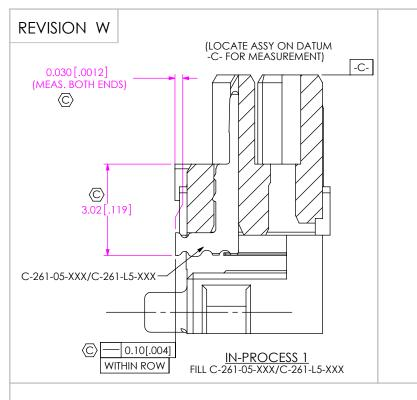
DESCRIPTION:

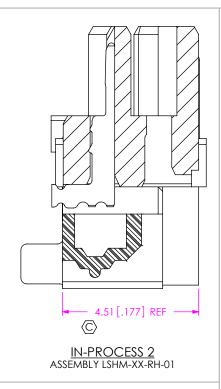
0.5mm TERMINAL/SOCKET COMBO

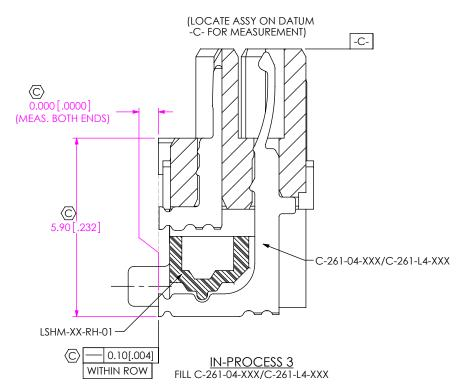
DWG. NO.

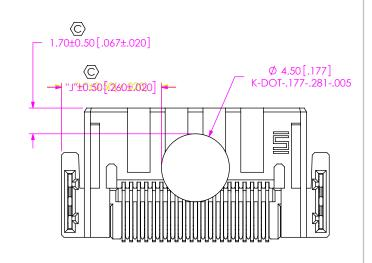
LSHM-1XX-XX-XXX-RH-A-X-XX

BY: VICKY Z 03/12/2011 SHEET 3 OF 4









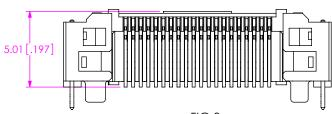


FIG 3 LSHM-120-X1-XXX-RH-A-N-K-XX SHOWN

TABLE 3						
No OF POS.	"J"					
-05	2.85 [0.112]					
-10	4.10 [0.161]					
-20	6.60 [0.260]					
-30	9.10 [0.358]					
-40	11.60 [0.457]					
-50	14.10 [0.555]					

F:\DWG\MISC\MKTG\LSHM-1XX-XX-XXX-RH-A-X-X-XX-MKT.SLDDRW

## \* PROPRIETARY NOTE

THIS DOCUMENT CONTAINS CONFIDENTIAL AND PROPRIETARY HOFORANTION AND ALL DESCION, MANUFACTURING, REPRODUCTION, USE, PATENT RIGHTS AND SALES RIGHTS ARE EXPRESSY RESERVED BY SAMMED, NC. THIS DOCUMENT SHALL NOT BE DISCLOSED, IN WHOLE OR PART, TO ANY UNAUTHORIZED PERSON OR ENTITY NOR PERPODUCED, TRANSFERRED OR HOROPROPATED IN ANY OTHER PROJECT IN ANY MANINER WITHOUT THE EXPRESS WAITTEN CONSENT OF SAMMED, IN

DO NOT SCALE DRAWING

SHEET SCALE: 4:1



520 PARK EAST BLVD, NEW ALBANY, IN 47150 PHONE: 812-944-6733 FAX: 812-948-5047 e-Mail info@SAMTEC.com code 55322

DESCRIPTION:

0.5mm TERMINAL/SOCKET COMBO

DWG. NO.

LSHM-1XX-XX-XXX-RH-A-X-XX

BY: VICKY Z 03/12/2011 SHEET 4 OF 4