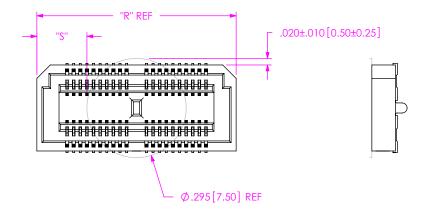


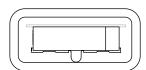


FIG 2 -K: POLYAMIDE FILM PAD (USE K-DOT-.295-.406-.005)

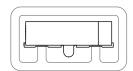


NOTE: "R" = ((No OF POSITIONS + 2) x .01969[.5000]) + .160[4.06] "S" = (("R" - .295[7.50]) / 2) \pm .020[.51]

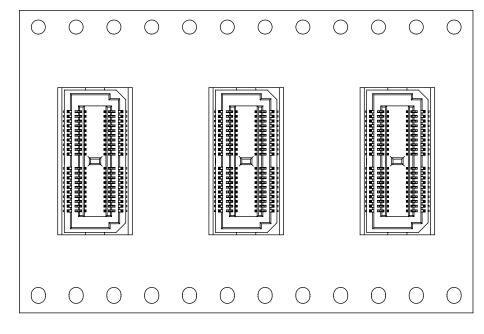
-K OPTION PACKAGING VIEW



TUBE: PT-1-24-02-23 PLUG: TP-12 (PARTS TO HAVE POSITIONS #1 LOADED IN SAME DIRECTION AS ARROW ON TUBE) (SEE NOTE 4)



TUBE: PT-1-24-01-97 PLUG: TP-12



USER DIRECTION OF REELING POCKET NOT DETAILED

PROPRIETARY NOTE

THIS DOCUMENT CONTAINS INFORMATION CONFIDENTIAL AND PROPRIETARY TO SAMITEC, INC. AND SHALL NOT BE REPRODUCED OR TRANSFERRED TO OTHER DOCUMENTS OR DISCLOSED TO OTHERS OR USED FOR ANY PURPOSE OTHER THAN THAT WHICH IT WAS OBTAINED WITHOUT THE EXPRESSED WRITTEN CONSENT OF SAMITEC, INC.

DO NOT SCALE DRAWING

SHEET SCALE: 3.5:1

samtec

520 PARK EAST BLVD, NEW ALBANY, IN 47150 PHONE: 812-944-6733 FAX: 812-948-5047 e-Mail: info@SAMTEC.com code: 55322

DESCRIPTION:

.5mm DOUBLE ROW SOCKET ASSEMBLY

DWG. NO.

LSH-XXX-01-X-D-A-X-XX

F:\DWG\MISC\MKTG\LSH-XXX-01-X-D-A-X-XX-MKT.SLDDRW

BY: ERIC M 7/1/99

SHEET 2 OF 2