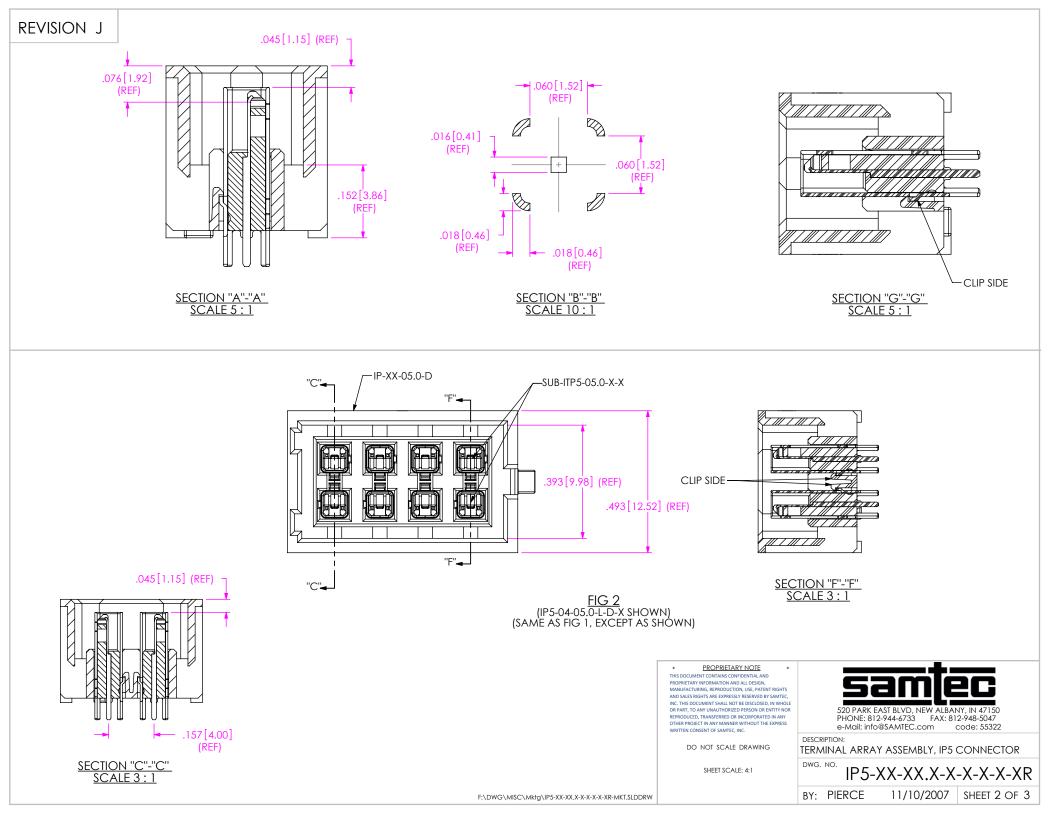


9.ATTACH LABEL-4X2 TO EACH REEL

F:\DWG\MISC\Mktg\IP5-XX-XX.X-X-X-X-XR-MKT.SLDDRW



REVISION J

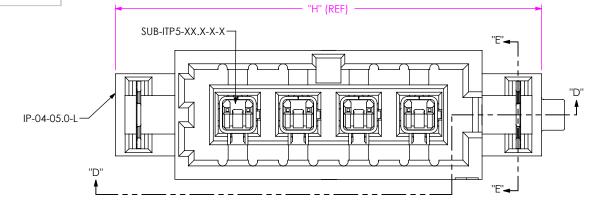


TABLE 7		
POS	"H" (REF)	"၂"
-01	0.638 [16.19]	0.515 [13.07]
-02	0.795 [20.19]	0.672 [17.07]
-04	1.110 [28.19]	0.987 [25.07]
-06	1.425 [36.20]	1.302 [33.08]
-08	1.740 [44.20]	1.617 [41.08]

-WT-25-04-T

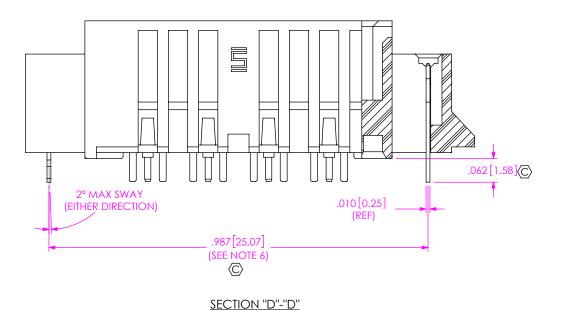
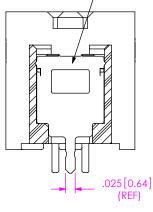


FIG 4



SECTION "E"-"E"

(IP5-04-05.0-L-S-X-L SHOWN) (SAME AS FIG 1, EXCEPT AS SHOWN) PROPRIETARY NOTE * THIS DOCUMENT CONTAINS CONFIDENTIAL AND PROPRIETARY INFORMATION AND ALL DESIGN, MANUFACTURING, REPRODUCTION, USE, PATENT RIGHTS AND SALES RIGHTS ARE EXPRESSLY RESERVED BY SAMTEC, INC. THIS DOCUMENT SHALL NOT BE DISCLOSED, IN WHOLE INC. THIS DOCUMENT SHALL NOT BE DISCLOSED, IN WHOLE OR PART, TO ANY UNAUTHORIZED PERSON OR ENTITY NOR REPRODUCED, TRANSFERRED OR INCORPORATED IN ANY OTHER PROJECT IN ANY MANNER WITHOUT THE EXPRESS WRITTEN CONSENT OF SAMTEC, INC. 520 PARK EAST BLVD, NEW ALBANY, IN 47150 PHONE: 812-944-6733 FAX: 812-948-5047 e-Mail: info@SAMTEC.com code: 55322 DESCRIPTION: DO NOT SCALE DRAWING TERMINAL ARRAY ASSEMBLY, IP5 CONNECTOR DWG. NO. SHEET SCALE: 4:1 IP5-XX-XX.X-X-X-X-XR BY: PIERCE 11/10/2007 SHEET 3 OF 3 F:\DWG\MISC\Mktg\IP5-XX-XX.X-X-X-X-X-XR-MKT.SLDDRW