

- INCH/INCH AFTER ASSEMBLY.
- 5. MAXIMUM PIN ROTATION IN BODY: 2°
- 6. POSITIONS -08 THROUGH -50 ARE TO BE PACKAGED IN TUBES; POSITIONS -01 THROUGH -07 ARE TO BE LAYER PACKAGED.

LENGTH	<u>"</u> L"	LENGTH	"L"		
-01	.440 [11.18]	-16	.825 [20.96]		
-02	.410 [10.41]	-17	.320 [8.13]		
-03	.610 [15.49]	-18	.450 [11.43]		
-04	.505 [12.83]	-19	.650 [16.51]		
-05	.705 [17.91]	-21	.505 [12.83]		
-12	.425 [10.80]	-25	.330 [8.38]		
-13	.625 [15.88]	-26	.373 [9.47]		
-14	.555 [14.10]	-27	.398 [10.11]		
-15	.755 [19.18]	-28	1.050 [26.67]		
(* = REF FOR PIN LENGTH)					

DO NOT SCALE DRAWING

INSULATOR: BLACK, LCP, UL 94 VO TERMINAL: PHOSPHOR BRONZE

SHEET SCALE: 2:1

CONSENT OF SAMTEC, INC

DESCRIPTION

HI-TEMP TERMINAL MICRO-STRIP

code 55322

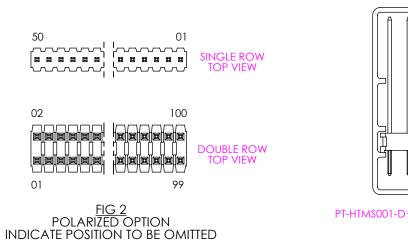
DWG. NO HTMS-1XX-XX-XX-XXX

e-Mail info@SAMTEC.com

BY:G. REIDINGER 02/24/1992 SHEET 1 OF 2

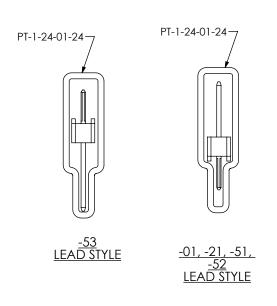
F:\DWG\MISC\MKTG\HTMS-1XX-XX-XX-XXX-MKT.SLDDRW

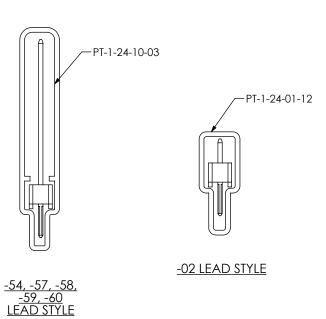




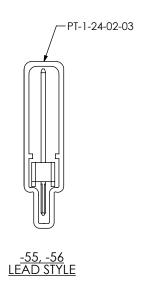
PACKAGING TUBE				
BODY STYLE	LEAD STYLE	TUBE	PLUG	
HTM S-DOUBLE	-01, -02, -21, -51, -52, -53, -54, -55, -56, -57, -58, -59, -60	PT-HTM S001-D	TP-24	
	-01, -21, -51, -52, -53	PT-1-24-01-24	TP-24	
HIMS-SINGLE	-54, 57, -58, -59, -60	PT-1-24-10-03	TP-33	
	-02	PT-1-24-01-12	TP-12	
	-55, -56	PT-1-24-02-03	TP-24	

ED FIG 3 PACKAGING VIEW FOR DOUBLE





HTMS-1XX-60-X-D-XXX SHOWN



PACKAGING VIEWS FOR SINGLE

PROPRIETARY NOTE

THIS DOCUMENT CONTAINS INFORMATION CONFIDENTIAL AND PROPRIETARY TO SAMIEC, INC. AND SHALL NOT BE REPRODUCED OR TRANSFERRED TO OTHER DOCUMENTS OR DISCLOSED TO OTHERS OR USED FOR ANY PURPOSE OTHER THAN THAT WHICH IT WAS OBTAINED WITHOUT THE EXPRESSED WRITTEN CONSENT OF SAMIEC, INC.

DO NOT SCALE DRAWING

SHEET SCALE: 2:1



520 PARK EAST BLVD, NEW ALBANY, IN 47150 PHONE: 812-944-6733 FAX: 812-948-5047 e-Mail info@SAMTEC.com code 55322

DESCRIPTION:

HI-TEMP TERMINAL MICRO-STRIP

HTMS-1XX-XX-XX-XXX

BY:G. REIDINGER 02/24/1992 SHEET 2 OF 2

F:\DWG\MISC\MKTG\HTMS-1XX-XX-XX-XXX-MKT.SLDDRW