Features LED DRIVER

- AC-DC LED Power Supply
- 60W Dual Mode CV and CC Output
- Power Factor Corrected
- Universal Input Voltage Ranges
- Low Cost Open Frame Design
- High Efficiency
- Adjustable Current Limit
- Long 5 Year Warranty

Description

A compact universal input voltage 60W constant voltage/ constant current switching power module suitable for driving high power LEDs. The LED drivers have a dual mode of operation: CV mode: at loads below the preset current limit , the RACD60 behaves as a voltage source. CC mode: at loads above the preset current limit, the RACD60 behaves as a current source. Thus the same power supply can be used with both CV and CC LED modules. The current limit can be set by the user. The RACD 60 series have a universal input voltage range and are fully protected against output short circuit, overload and over-temperature. The converters feature built-in power factor correction as standard.

Selection Guide

Part Number	Input Voltage Range (VAC)	Output Voltage (VDC)	Output Current Adjust Range (mA)	Preset Current Limit (mA)	Efficiency (230VAC) (%)	Max Power (W)
RACD60-4200*	universal	11 min - 13.5 max	3570 - 4200	4200	85	60W
RACD60-2400*	universal	17 min -24 max	1700 - 2500	2400	87	60W
RACD60-2100*	universal	21 min - 28 max	1400 - 2140	2100	89	60W
RACD60-1400*	universal	21 min - 28 max	1400 - 2140	1400	89	60W
RACD60-1050*	universal	33.5 min - 48 max	825 - 1250	1050	89	60W
RACD60-700*	universal	38 min - 54 max	700 - 850	700	89	46W

^{*} add suffix /OF for open frame version (Standard) or add suffix /IP67 for potted version

Specifications (typical at 25°C and after warm up time unless otherwise specified)

Input Voltage Range		90-264VAC
Rated Power		60 Watts max.
Input Frequency Range		47-63 Hz
Power Factor Correction	Full Load, 115VAC/230VAC	> 0.9
Input Current (full load)	115VAC/230VAC	0.8A / 0.4A max.
Inrush Current (cold start)	115VAC/230VAC	25A / 50A max.
Leakage Current	230VAC/63Hz	<0.75mA max.
Input Fuse	Built-in	3.15A Slow Blow
Output Current Accuracy	Full load	±5%
Output Current Adjust	Preset Potentiometer	75% to 100% approx.
Line Voltage Regulation	LL to HL at Full Load	±4% typ.
Load Voltage Regulation	60% to 100% Load	±5% typ.
Minimum Load Current		see table
Output Ripple and Noise	20MHz limited,with 0.1μF + 47	'μF 5Vp-p max.
Operating Frequency		65kHz typ.
Efficiency at Full Load		see table
Isolation Voltage (60Hz RMS)	input to output (/OF Version)	3.75kVAC / 1 minute
	input to output (/IP67 Version)	4kVAC / 1 minute
	input to filter ground	1500VAC / 1 minute
	output to filter ground	500VAC / 1 minute
Temperature Coefficient		±0.02%/°C typ.
Overload Protection		105% typ.
Short Circuit Protection	Continuous, Hi	ccup, Automatic Restart
Output Overvoltage Protection		Zener Diode Clamp

LIGHTLINE AC/DC-Converter with 5 year Warranty



60 Watt PFC Single Output



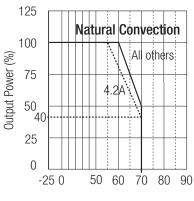


EN 61347 Certified
CE Marked



Derating Graph

(Ambient Temperature)



Ambient Temperature Range (°C)

Please Read Application Notes

www.recom-electronic.com

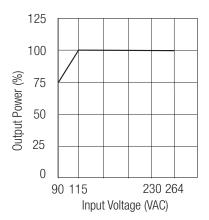
LIGHTLINE AC/DC-Converter

RACD60 Series

Specifications cont. (typical at 25°C and after warm up time unless otherwise specified)

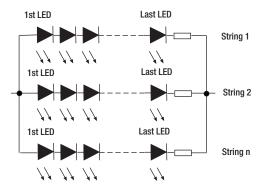
Operating Temperature Range	ge	free air convection, with derating	-25°C to +70°C
Storage Temperature Range)		-40°C to +85°C
Humidity		non-condensing	95% RH max.
IP Rating		Open Frame	IP20, Indoor Use Only
		Potted Version	IP67
PCB Material		Plastic Resin with	Fibreglass (UL94V-0)
Weight			165g
Packing Quantity			1pc
EMC		EN 61547-1 and I	EN61547-2-13 Certified
Harmonics		Designed to meet	EN 61000-3-2 and -3
MTBF		(using MIL-HDBK-217F, 25°C)	583 x 10 ³ hours
Input/Output Connections	Open Frame	Pin Header (suitable matching conne	ectorJST VHR or similar)
	IP67	30	00mm Cable ± 20mm

Input Voltage Derating (Ta=25°C)



Application Information

LEDs are typically wired in series to make a string of LEDs and then the strings can be wired in parallel to generate enough light. If only two or three strings are wired in parallel then it is recommended to add resistors (e.g. 0.5R) to each string to help balance out the LED currents in each string. All strings must share a common heatsink for better current matching.



A typical 1W high brightness white LED has a forward voltage of around 3.3V at its operating temperature and draws 350mA. Thus each LED actually draws about 1.15W. Similarly, 3W white LEDs have usually the same forward voltage but can be run at 700mA or more. Using the LED datasheet specification, the optimum LED arrangement and the best driver for each application can be worked out.

The tables below show some examples. Other LED combinations may have different forward voltages at their recommended operating currents.

1W LEDS	LED Arrangement	AC/DC Driver
24	2 Strings of 12	RACD60-700
26	2 Strings of 13	RACD60-700
28	4 Strings of 7	RACD60-1400
30	3 Strings of 10	RACD60-1050
33	3 Strings of 11	RACD60-1050
35	5 Strings of 7	RACD60-2100
35	7 Strings of 5	RACD60-2400
36	3 Strings of 12	RACD60-1050
39	3 Strings of 13	RACD60-1050
42	3 Strings of 14	RACD60-1050
42	7 Strings of 6	RACD60-2400
42	14 Strings of 3	RACD60-4200
45	3 Strings of 15	RACD60-1050

3W LEDS	LED Arrangement	AC/DC Driver
12	12 in series	RACD60-700
14	2 Strings of 7	RACD60-1400
18	3 Strings of 6	RACD60-2100
18	6 Strings of 3	RACD60-4200

Power LEDs	LED Arrangement	AC/DC Driver
Cree MX-6	11 in series	RACD60-1050
Cree XP-G	3 in parallel	RACD60-2100
Lumiled Rebel	13 in series	RACD60-700
Lumiled Star	3 strings of 4	RACD60-2100
Bridgelux ES	3 in series	RACD60-1050
Helion	Single Module	RACD60-1400

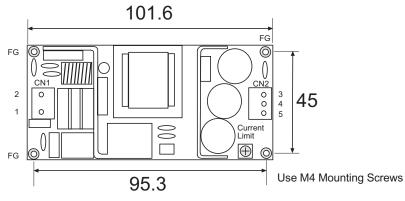


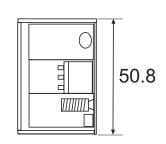
RACD60 Series

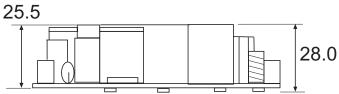
Package Style and Pinning

RACD60-xxxx/OF







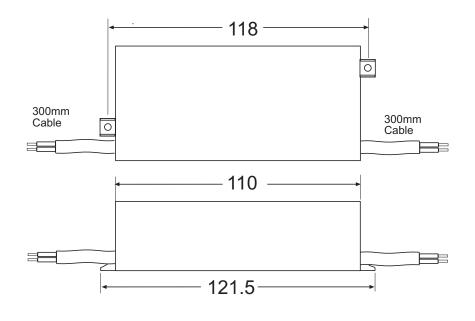


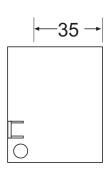
Pin # Function

Pin #	Function	
1	VAC in (L)	
2	VAC in (N)	
3	NC	
4	+VDC Out	
5	-VDC Out	

Filter Ground connection via mounting holes Dimension Tolerance ± 0.25 mm

RACD60-xxxx/IP67





Pin Connections - Single Output

Wire	Function
Brown	VAC in (L)
Blue	VAC in (N)
Red	+VDC Out
Black	-VDC Out

Filter Ground connection via mounting holes Dimension Tolerance ± 0.25 mm