UM11484

Introduction to BATT-14EXTENDER 14-cell battery pack extender

Rev. 2 — 16 September 2021

User guide



NXP provides the enclosed product(s) under the following conditions:

This reference design is intended for use of ENGINEERING DEVELOPMENT OR EVALUATION PURPOSES ONLY. It is provided as a sample IC pre-soldered to a printed circuit board to make it easier to access inputs, outputs, and supply terminals. This reference design may be used with any development system or other source of I/O signals by simply connecting it to the host MCU or computer board via off-the-shelf cables. Final device in an application will be heavily dependent on proper printed circuit board layout and heat sinking design as well as attention to supply filtering, transient suppression, and I/O signal quality.

The goods provided may not be complete in terms of required design, marketing, and or manufacturing related protective considerations, including product safety measures typically found in the end product incorporating the goods. Due to the open construction of the product, it is the user's responsibility to take any and all appropriate precautions with regard to electrostatic discharge. In order to minimize risks associated with the customers applications, adequate design and operating safeguards must be provided by the customer to minimize inherent or procedural hazards. For any safety concerns, contact NXP sales and technical support services.

Should this reference design not meet the specifications indicated in the kit, it may be returned within 30 days from the date of delivery and will be replaced by a new kit.

NXP reserves the right to make changes without further notice to any products herein. NXP makes no warranty, representation or guarantee regarding the suitability of its products for any particular purpose, nor does NXP assume any liability arising out of the application or use of any product or circuit, and specifically disclaims any and all liability, including without limitation consequential or incidental damages. "Typical" parameters can and do vary in different applications and actual performance may vary over time. All operating parameters, including "Typical", must be validated for each customer application by customer's technical experts.

NXP does not convey any license under its patent rights nor the rights of others. NXP products are not designed, intended, or authorized for use as components in systems intended for surgical implant into the body, or other applications intended to support or sustain life, or for any other application in which the failure of the NXP product could create a situation where personal injury or death may occur. Should the Buyer purchase or use NXP products for any such unintended or unauthorized application, the Buyer shall indemnify and hold NXP and its officers, employees, subsidiaries, affiliates, and distributors harmless against all claims, costs, damages, and expenses, and reasonable attorney fees arising out of, directly or indirectly, any claim of personal injury or death associated with such unintended or unauthorized use, even if such claim alleges NXP was negligent regarding the design or manufacture of the part.



Introduction to BATT-14EXTENDER 14-cell battery pack extender

1 Overview of the BATT-14EXTENDER, 14-cell battery pack extender

NXP Semiconductors provides online resources for this evaluation board and its supported device(s) on http://www.nxp.com.

The information page for BATT-14EXTENDER, 14-cell battery pack extender is at http://www.nxp.com/products/:BATT-14EXTENDER. The information page provides overview information, documentation, software and tools, parametrics, ordering information and a Getting Started tab. The Getting Started tab provides quick-reference information applicable to using the BATT-14EXTENDER, 14-cell battery pack extender, including the downloadable assets referenced in this document.

CAUTION: This product has not undergone formal EMC assessment. It is the responsibility of the user to ensure that any finished assembly complies with applicable regulations on EMC interference. EMC testing, and other testing requirements for CE is the responsibility of the user.

Introduction to BATT-14EXTENDER 14-cell battery pack extender

2 Getting started

2.1 Kit contents

The BATT-14EXTENDER kit contents include:

- BATT-14EXTENDER, 14-cell battery pack extender board
- 26-conductor cell terminal cable




Figure 1 - BATT-14EXTENDER Kit components

2.2 Required equipment

To use this kit, you will need:

- 14-cell battery pack or a battery pack emulator, such as BATT-14CEMULATOR, BATT-14EMULATOR or BATT-14AAAPACK
- External power supply 10 to 60 V 0.5 A (optional)
- Up to four BCC Evaluation boards (EVBs)

Introduction to BATT-14EXTENDER 14-cell battery pack extender

3 Getting to know the hardware

3.1 Board features

The BATT-14EXTENDER board allows the user to connect up to four evaluation boards to a single battery pack or battery emulator.


There are two options to supply the EVBs:

- Battery or battery emulator such as BATT-14CEMULATOR, BATT-14EMULATOR or BATT-14AAAPACK
- External power supply provided some additional components are added to BATT-14EXTENDER board

The following EVBs are compatible with the BATT-14EXTENDER board:

- RD33771CDSTEVB
- FRDM33771CSPEVB
- XRD33775ADSTEVB

3.2 Board description



3.3 Connectors

The J1 connector is typically connected to a battery pack or to BATT-14CEMULATOR battery emulator. When connecting to a 14-cell battery pack, the user can use the cable provided in the kit by cutting out one of the connectors and making the appropriate connections to the battery pack.

The EVBs are connected, from J2 to J5.

The J1-J5 connectors are from Molex, series 501876. These connectors share the same pinout described in <u>Table 1</u>. The mate connector reference is 501646-2600 from Molex.

UM11484

Introduction to BATT-14EXTENDER 14-cell battery pack extender

Table 1. J1-J5 connectors pinouts

Pin	Connection	Description
1	NTC3_GND	NTC connection (-)
2	NTC3	NTC connection (+)
3	NTC2_GND	NTC connection (-)
4	NTC2	NTC connection (+)
5	NTC1_GND	NTC connection (-)
6	NTC1	NTC connection (+)
7	NTC0_GND	NTC connection (-)
8	NTC0	NTC connection (+)
9	GND	negative battery
10	GND	negative battery
11	CT1	Battery cell1P connection
12	СТО	Battery cell1M connection
13	СТЗ	Battery cell3P connection
14	CT2	Battery cell2P connection
15	CT5	Battery cell5P connection
16	CT4	Battery cell4P connection
17	CT7	Battery cell7P connection
18	CT6	Battery cell6P connection
19	СТ9	Battery cell9P connection
20	CT8	Battery cell8P connection
21	CT11	Battery cell11P connection
22	CT10	Battery cell10P connection
23	CT13	Battery cell13P connection
24	CT12	Battery cell12P connection
25	VBAT	positive battery
26	CT14	Battery cell14P connection

The J6 connector can be used to supply the EVBs from BATT-14EMULATOR or BATT-14AAAPACK. The pinout of the J6 connector is described in $\underline{\text{Table 2}}$.

Table 2. J6 connector pinouts

Pin	Connection	Description
1	VBAT	positive battery
2	VBAT	positive battery
3	CT14	Battery cell14P connection
4	CT14	Battery cell14P connection
5	CT13	Battery cell13P connection
6	CT13	Battery cell13P connection

UM11484

Introduction to BATT-14EXTENDER 14-cell battery pack extender

Table 2. J6 connector pinouts...continued

Pin	Connection	Description
7	CT12	Battery cell12P connection
8	CT12	Battery cell12P connection
9	CT11	Battery cell11P connection
10	CT11	Battery cell11P connection
11	CT10	Battery cell10P connection
12	CT10	Battery cell10P connection
13	CT9	Battery cell9P connection
14	СТ9	Battery cell9P connection
15	CT8	Battery cell8P connection
16	CT8	Battery cell8P connection
17	CT7	Battery cell8P connection
18	CT7	Battery cell8P connection
19	CT6	Battery cell8P connection
20	CT6	Battery cell8P connection
21	CT5	Battery cell8P connection
22	CT5	Battery cell8P connection
23	CT4	Battery cell8P connection
24	CT4	Battery cell8P connection
25	СТЗ	Battery cell8P connection
26	СТЗ	Battery cell8P connection
27	CT2	Battery cell8P connection
28	CT2	Battery cell8P connection
29	CT1	Battery cell8P connection
30	CT1	Battery cell8P connection
31	NC	Not connected
32	NC	Not connected
33	СТ0	Battery cell1M connection
34	GND	negative battery

3.4 Changing the board to the divider bridge option

The BATT-14EXTENDER board offers the option to use an external power supply to power-up the EVBs. In this case, the user will have to populate the divider bridge with the appropriate resistors:

- R1 to R14: 1 K recommended with a (1206) footprint
- R15 to R16: 0 R with a (1206) footprint

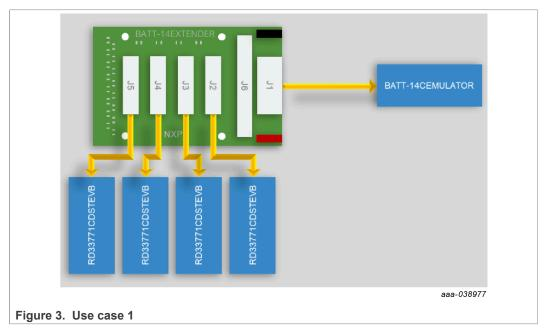
The user will also have to populate the temperature sensor footprint RT1-RT4 with a (1206) NTC. For example, NC20K00103JBA from AVX.

Introduction to BATT-14EXTENDER 14-cell battery pack extender

4 Possible use cases

4.1 Use case 1

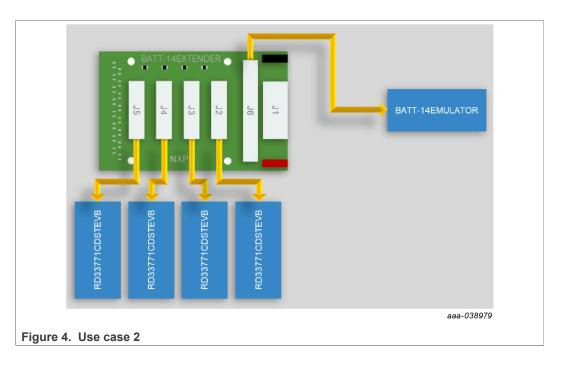
In this use case, the BATT-14EXTENDER is powered up by a BATT-14CEMULATOR. Up to four EVBs can be connected to the BATT-14EXTENDER. No additional components need to be populated. The board is delivered by default for this use case.



4.2 Use case 2

In this use case, the BATT-14EXTENDER is powered up by a BATT-14EMULATOR and up to four EVB can be connected to the board. BATT-14EMULATOR doesn't have an NTC emulation. In order to allow the EVBs to have an NTC emulation, it is recommended to populate RT1-RT4 footprints with NTCs.

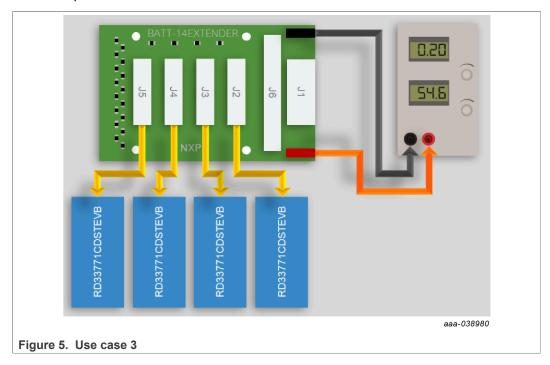
Introduction to BATT-14EXTENDER 14-cell battery pack extender



4.3 Use case 3

In this use case, the BATT-14EXTENDER is powered up by an external power supply. The positive terminal of the power supply is connected to J7 and the negative to J8. J7 and J8 are 2 mm banana plugs.

Divider bridge resistors as well as NTCs must be populated to be able to use the board with that option. See Section 3.4.



Introduction to BATT-14EXTENDER 14-cell battery pack extender

5 Schematics

The schematics of the BATT-14EXTENDER board is attached to this pdf document. To open it, please open the attachment tab on the left panel in Acrobat Reader and double-click on the file name.

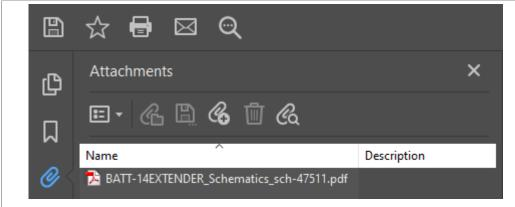


Figure 6. Schematics as attachment in Acrobat

6 References

The following are URLs where the user can obtain information on related NXP products and application solutions.

Table 3.

Item	Description	Link
MC33771/MC33772	Battery Cell Controllers page	http://www.nxp.com/Battery-Cell-Controllers
RD33771CDSTEVB	MC33771C Evaluation Board	https://www.nxp.com/design/development-boards/analog-toolbox/evaluation-board-for-mc33771c-bcc-with-isolated-daisy-chain-communication:RD33771CDSTEVB
FRDM33771CSPEVB	MC33771C Evaluation Board	https://www.nxp.com/design/development-boards/ analog-toolbox/evaluation-board-for-mc33771c-with-spi- communication:FRDM33771CSPEVB
XRD33775ADSTEVB	MC33775A Evaluation Board	Contact your sales representative or FAE
BATT-14CEMULATOR	Battery emulator	https://www.nxp.com/design/development-boards/analog-toolbox/14-cell-battery-pack-emulator-to-supply-mc33771c-bcc-evbs:BATT-14CEMULATOR
BATT-14EMULATOR	Battery emulator	https://www.nxp.com/products/power-management/battery-management/14-cell-battery-pack-to-supply-mc33771-evbs:BATT-14EMULATOR
BATT-14AAAPACK	Configurable Battery Pack to supply the MC33771/MC33772 EVB's	https://www.nxp.com/products/power-management/battery-management/battery-cell-controllers/configurable-battery-pack-to-supply-the-mc33771-mc33772-evbs:BATT-14AAAPACK

Introduction to BATT-14EXTENDER 14-cell battery pack extender

7 Legal information

7.1 Definitions

Draft — A draft status on a document indicates that the content is still under internal review and subject to formal approval, which may result in modifications or additions. NXP Semiconductors does not give any representations or warranties as to the accuracy or completeness of information included in a draft version of a document and shall have no liability for the consequences of use of such information.

7.2 Disclaimers

Limited warranty and liability - Information in this document is believed to be accurate and reliable. However, NXP Semiconductors does not give any representations or warranties, expressed or implied, as to the accuracy or completeness of such information and shall have no liability for the consequences of use of such information. NXP Semiconductors takes no responsibility for the content in this document if provided by an information source outside of NXP Semiconductors. In no event shall NXP Semiconductors be liable for any indirect, incidental, punitive, special or consequential damages (including - without limitation - lost profits, lost savings, business interruption, costs related to the removal or replacement of any products or rework charges) whether or not such damages are based on tort (including negligence), warranty, breach of contract or any other legal theory. Notwithstanding any damages that customer might incur for any reason whatsoever, NXP Semiconductors' aggregate and cumulative liability towards customer for the products described herein shall be limited in accordance with the Terms and conditions of commercial sale of NXP Semiconductors.

Right to make changes — NXP Semiconductors reserves the right to make changes to information published in this document, including without limitation specifications and product descriptions, at any time and without notice. This document supersedes and replaces all information supplied prior to the publication hereof.

Applications — Applications that are described herein for any of these products are for illustrative purposes only. NXP Semiconductors makes no representation or warranty that such applications will be suitable for the specified use without further testing or modification. Customers are responsible for the design and operation of their applications and products using NXP Semiconductors products, and NXP Semiconductors accepts no liability for any assistance with applications or customer product design. It is customer's sole responsibility to determine whether the NXP Semiconductors product is suitable and fit for the customer's applications and products planned, as well as for the planned application and use of customer's third party customer(s). Customers should provide appropriate design and operating safeguards to minimize the risks associated with their applications and products. NXP Semiconductors does not accept any liability related to any default, damage, costs or problem which is based on any weakness or default in the customer's applications or products, or the application or use by customer's third party customer(s). Customer is responsible for doing all necessary testing for the customer's applications and products using NXP Semiconductors products in order to avoid a default of the applications and the products or of the application or use by customer's third party customer(s). NXP does not accept any liability in this respect

Suitability for use in automotive applications — This NXP product has been qualified for use in automotive applications. If this product is used by customer in the development of, or for incorporation into, products or services (a) used in safety critical applications or (b) in which failure could lead to death, personal injury, or severe physical or environmental damage (such products and services hereinafter referred to as "Critical Applications"), then customer makes the ultimate design decisions regarding its products

and is solely responsible for compliance with all legal, regulatory, safety, and security related requirements concerning its products, regardless of any information or support that may be provided by NXP. As such, customer assumes all risk related to use of any products in Critical Applications and NXP and its suppliers shall not be liable for any such use by customer. Accordingly, customer will indemnify and hold NXP harmless from any claims, liabilities, damages and associated costs and expenses (including attorneys' fees) that NXP may incur related to customer's incorporation of any product in a Critical Application.

Export control — This document as well as the item(s) described herein may be subject to export control regulations. Export might require a prior authorization from competent authorities.

Evaluation products — This product is provided on an "as is" and "with all faults" basis for evaluation purposes only. NXP Semiconductors, its affiliates and their suppliers expressly disclaim all warranties, whether express, implied or statutory, including but not limited to the implied warranties of non-infringement, merchantability and fitness for a particular purpose. The entire risk as to the quality, or arising out of the use or performance, of this product remains with customer. In no event shall NXP Semiconductors, its affiliates or their suppliers be liable to customer for any special, indirect, consequential, punitive or incidental damages (including without limitation damages for loss of business, business interruption, loss of use, loss of data or information, and the like) arising out the use of or inability to use the product, whether or not based on tort (including negligence), strict liability, breach of contract, breach of warranty or any other theory, even if advised of the possibility of such damages. Notwithstanding any damages that customer might incur for any reason whatsoever (including without limitation, all damages referenced above and all direct or general damages), the entire liability of NXP Semiconductors, its affiliates and their suppliers and customer's exclusive remedy for all of the foregoing shall be limited to actual damages incurred by customer based on reasonable reliance up to the greater of the amount actually paid by customer for the product or five dollars (US\$5.00). The foregoing limitations, exclusions and disclaimers shall apply to the maximum extent permitted by applicable law, even if any remedy fails of its essential purpose.

Translations — A non-English (translated) version of a document is for reference only. The English version shall prevail in case of any discrepancy between the translated and English versions.

Security — Customer understands that all NXP products may be subject to unidentified or documented vulnerabilities. Customer is responsible for the design and operation of its applications and products throughout their lifecycles to reduce the effect of these vulnerabilities on customer's applications and products. Customer's responsibility also extends to other open and/or proprietary technologies supported by NXP products for use in customer's applications. NXP accepts no liability for any vulnerability. Customer should regularly check security updates from NXP and follow up appropriately. Customer shall select products with security features that best meet rules, regulations, and standards of the intended application and make the ultimate design decisions regarding its products and is solely responsible for compliance with all legal, regulatory, and security related requirements concerning its products, regardless of any information or support that may be provided by NXP. NXP has a Product Security Incident Response Team (PSIRT) (reachable at PSIRT@nxp.com) that manages the investigation, reporting, and solution release to security vulnerabilities of NXP products.

7.3 Trademarks

Notice: All referenced brands, product names, service names and trademarks are the property of their respective owners.

 $\ensuremath{\mathsf{NXP}}$ — wordmark and logo are trademarks of NXP B.V.

UM11484

All information provided in this document is subject to legal disclaimers.

© NXP B.V. 2021. All rights reserved.

Introduction to BATT-14EXTENDER 14-cell battery pack extender

Tables

	J1-J5 connectors pinouts	Tab. 3.		9
Figur	es			
Fig. 1.	Kit components 3	Fig. 4.	Use case 2	8
Fig. 2.	Board description4	Fig. 5.	Use case 3	8
	Use case 17	Fig. 6.	Schematics as attachment in Acrobat	9

Introduction to BATT-14EXTENDER 14-cell battery pack extender

Contents

1	Overview of the BATT-14EXTENDER, 14-		
	cell battery pack extender	2	
2	Getting started		
2.1	Kit contents	3	
2.2	Required equipment	3	
3	Getting to know the hardware		
3.1	Board features	4	
3.2	Board description	4	
3.3	Connectors		
3.4	Changing the board to the divider bridge		
	option	6	
4	Possible use cases	7	
4.1	Use case 1	7	
4.2	Use case 2	7	
4.3	Use case 3	8	
5	Schematics	9	
6	References	9	
7	Legal information		

Please be aware that important notices concerning this document and the product(s) described herein, have been included in section 'Legal information'.