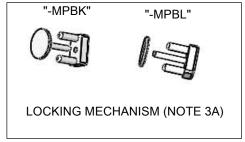
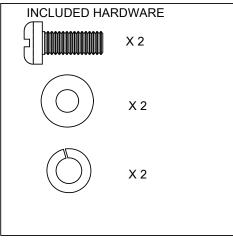


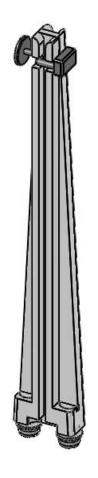
DESCRIPTION

PART NO.	"A"	"B"	"C"	PIN MATERIAL
VMCG-320-MPBK-K	4.73 [120]	4.43 [112.5]	.71 [18]	METAL
*VMCG-320-MPBL-K				PLASTIC, BLUE
VMCG-360-MPBK-K	6.30 [160]	4.43 [112.5]	.75 [19]	METAL

*AVAILABLE BY SPECIAL ORDER ONLY







PC BOARD LOCATION

L SEE CO 200750, UPDATED DRAWING VIEWS AND NOTES SK 01/25/2012 d) WASHER: STAINLESS STEEL (RMS-228) K 03.14.1 SEE CO 200636, SCREW MATERIAL CHANGED SK 07/07/10 SK J REMOVED DIM. .079 [2]M SEE CO 200552 03/25/08 SEE CO 200146 FOR CHANGES SK Н SEE ECN #1356 FOR CHANGES SK 08/22/07 G SK 04/02/07 REDRAWN, SEE ECN #1306 FOR CHANGES SEE ENGINEERING FOR REVISIONS A-F

REV

12 11	TITLE: VER	TICAL MO	UNT CARD	GUIDE,
10	CREATED USING SOLIDWORKS	FILE #: VMCG-3		DWN: SK
8(TOLERANCES UNLESS NOTED	SHEET: 1 OF 1	SHEET SIZE: B	DT: 04/02/07
)7	.XX=±.010 .XXX=±.005	RE: RICHC	RICH	

FRAC.=±1/64

ANG.=±1°

DATE

ENGR.

RICHCO, INC. RICHCO, INC. ENG@RICHCO-INC.COM (773) 539-4060

TYPE 3 APP: S.K. CHKD: D.J.Z.

PART# **SEE TABLE**

DWG IN

IN [MM]

FINAL