







OSI5 Series 36.3 x 27.2 x 12.7 mm 5 Pin Metal Package

Features

- Pletronics' OCXO Series Ovenized Quartz Crystal High Precision Oscillator
- LVTTL Output
- 5.0V nominal Supply Voltage
- 10.0MHz Nominal Frequency

Applications

SONET / SDH / DWDM Test & Measurement Telecom Transmission & Switching Equipment Base Stations / Picocell Wireless Communication Equipment

Electrical Characteristics					
Parameter	Min	Тур	Max	Unit	Condition
Frequency	-	10	-	MHz	
Initial Calibration			±0.1	ppm	After turn on 30 ±5 minutes @25°C±1, ≤90 days after date code, Vcontrol = 2V ± 0.001V
Frequency Stability vs Temperature	-	1	±3	ppb	-40 to +85°C
Frequency Stability vs Supply	-	1	±0.5	ppb	±5% voltage change
Frequency Stability vs Load	-	-	±0.5	ppb	±5% load change
Warm-up	-	-	+10	ppb	In 10 minutes @ +25°C, referenced to 1 hour
Short Term	-	-	0.05	ppb/s	root Allan variance
	-	-	±3	ppb	per day at time of shipment
Aging	-	-	±3	ppb	Per day, after 30 days
Aging	-	-	±50	ppb	per year
	-	-	±0.3	ppm	10 years
Operating Temperature Range	-40	-	+85	°C	Ref to 25°C
Supply Voltage ¹ V _{CC}	4.75	5	5.25	V	
Current	-	-	800	mA	@turn on
Steady State	-	-	1.3	W	@ 25°C
Pullability	±0.5	-	-	ppm	
Control Voltage Vc	0	2	4	V	
Linearity	-	-	±10	%	
Input Impedance Vc pin	100	-	-	kΩ	
Phase Noise 1 Hz 10 Hz 100 Hz 1 kHz 1 kHz 10 kHz 100 kHz	-	-95 -125 -140 -148 -156 -168	-90 -120 -135 -145 -155 -155	dBc/Hz	
Storage Temperature Range	-55	-	+105	°C	

Output						
Parameter		Min	Тур	Max	Unit	Condition
Output Waveform			L	VTTL	•	
Level	Voh	2.6	3.3	-	V	Cload = 15pF
	Vol	-	-	0.4	V Gload - 15pr	
Duty Cycle		45	-	55	%	@ 1.65V
Rise/Fall Time		-	-	6	ns	10% to 90%Vcc
Spurious		-	-	-70	dBc	

Reference Voltage (Pin 2)					
Voltage	+3.8	+4	+4.2	V	Load = 9kΩ min

Note: ¹ Place a 10nF power supply bypass capacitor next to device for correct operation



PLETRONICS OS15007-10.0M OCXO Oscillator

Device Marking

PLE OSI5007 10.0M *YMDz* S/N: *xxx* PLE = Pletronics

OSI5007 = Model number/Part number* 10.0M = Frequency (M = MHz)

YMD = Date code (Year-Month-Day: See Table below)

z = Internal Factory Code

S/N: xxx = Serial number

Codes for Date Code YMD (Year Month Day)

Code		2		3		4	ŀ	5	,	6		Cod	de	Α		В	С	;	D		E	F	G		Н	J		K	L		М
Year	2	2022	2	202	3	20	24	20	25	202	:6	Mor	ıth	JAN	J F	ЕВ	MA	١R	APR	M	IAY	JUN	JU	L A	AUG	SE	Р	OCT	NO	V	DEC
Code	1	2	3	4	5	6	7	8	9	Α	В	С	D	Е	F	G	Н	J	К	L	М	N	Р	R	Т	U	٧	w	Х	Y	Z
Day	1	2	3	4	5	6	7	8	9	10	11	12	13	14	15	16	17	18	19	20	21	22	23	24	25	26	27	28	29	30	31

Package Labeling

P/N Label is 1" x 2.6" (25.4mm x 66.7mm) Font is Courier New Bar code is 39-Full ASCII

MSL: 1

RoHs Label is 1" x 2.6" (25.4mm x 66.7mm) Font is Arial

RoHS Compliant

2nd LvL Interconnect Category=e3

Max Safe Temp=280C for 15s (Wave solder only)

Pletronics Inc. certifies this device is in accordance with the RoHS (by exemption) and REACH directives.

Pletronics Inc. guarantees the device does not contain the following: Cadmium, Hexavalent Chromium, Mercury, PBB's, PBDE's Moisture Sensitivity Level: 1 As defined in J-STD-020D Second Level Interconnect code: e3

Environmental

Reliability: Environmental

Parameter	Ref Standard	Condition
Humidity	MIL-STD-202, Method 103, Test Condition A	95% RH@ +40°C, non-condensing, 240 hours
Mechanical Shock (non-operating)	MIL-STD-202, Method 213 Test Cond J	30g, 11ms, half-sine
Vibration (nonoperating)	MIL-STD-202, Method 201	0.06" Total p-p, 10 to 55 Hz

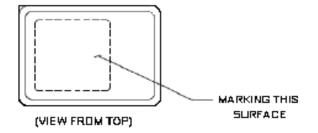
^{*} A unique number is assigned for your exact specifications.

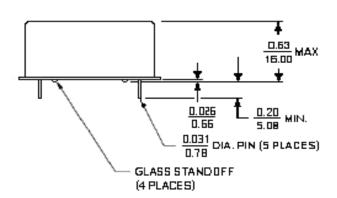
Specifications such as part number, frequency stability, supply voltage and operating temperature range, etc. are not identified from marking. External packaging labels and packing list will correctly identify the ordered Pletronics part number.



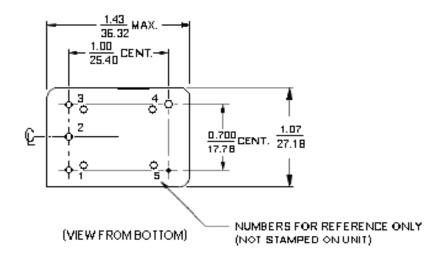
PLETRONICS 0S15007-10.0M OCXO Oscillator

Mechanical Dimensions





P	PIN CONNECTIONS								
PIN	FUNCTION								
1	Vc IN								
2	Reference Voltage								
3	+V DC								
4	R.F. Output								
5	0 Volts and Case								



For Optimum Jitter Performance, Pletronics recommends:

- A ground plane under the device
- Do not route large transient signals (both current and voltage) under the device
- Do not place near a large magnetic field such as a high frequency switching power supply



PLETRONICS OS15007-10.0M OGXO Oscillator

Important Notice

Pletronics Incorporated (PLE) reserves the right to make corrections, improvements, modifications and other changes to this product at anytime. PLE reserves the right to discontinue any product or service without notice. Customers are responsible for obtaining the latest relevant information before placing orders and should verify that such information is current and complete. All products are sold subject to PLE's terms and conditions of sale supplied at the time of order acknowledgment.

PLE warrants performance of this product to the specifications applicable at the time of sale in accordance with PLE's limited warranty. Testing and other quality control techniques are used to the extent PLE deems necessary to support this warranty. Except where mandated by specific contractual documents, testing of all parameters of each product is not necessarily performed.

PLE assumes no liability for application assistance or customer product design. Customers are responsible for their products and applications using PLE components. To minimize the risks associated with the customer products and applications, customers should provide adequate design and operating safeguards.

PLE products are not designed, intended, authorized or warranted to be suitable for use in life support applications, weapons, weapon systems or space applications, devices or systems or other critical applications that may involve potential risks of death, personal injury or severe property or environmental damage. Inclusion of PLE products in such applications is understood to be fully at the risk of the customer. Use of PLE products in such applications requires the written approval of an appropriate PLE officer. Questions concerning potential risk applications should be directed to PLE.

PLE does not warrant or represent that any license, either express or implied, is granted under any PLE patent right, copyright, artwork or other intellectual property right relating to any combination, machine or process which PLE product or services are used. Information published by PLE regarding third-party products or services does not constitute a license from PLE to use such products or services or a warranty or endorsement thereof. Use of such information may require a license from a third party under the patents or other intellectual property of the third party, or a license from PLE under the patents or other intellectual property of PLE.

Reproduction of information in PLE data sheets or web site is permissible only if the reproduction is without alteration and is accompanied by associated warranties, conditions, limitations and notices. Reproduction of this information with alteration is an unfair and deceptive business practice. PLE is not responsible or liable for such altered documents.

Resale of PLE products or services with statements different from or beyond the parameters stated by PLE for that product or service voids all express and implied warranties for the associated PLE product or service and is an unfair or deceptive business practice. PLE is not responsible for any such statements.

Contacting Pletronics Inc.

Pletronics, Inc. 19013 36th Ave. West Lynnwood, WA 98036-5761 U.S.A. Tel: 425.776.1880 Fax: 425.776.2760

email: ple-sales@pletronics.com

URL: www.pletronics.com