Square HE Series

Reference Module

The Square HE series utilizes Seoul's high performing 3030 LEDs to deliver efficacies up to 190 Lm/W at typical driving currents. This solution features uniformity of light and color and enables easy installation.

Applications:



















Features:

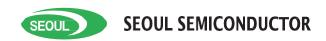
- High efficacy, long life
- 3 SDCM
- **ROHS Compliant**

Key Applications:

- Troffer Retrofit
- High Bay
- LED Panel
- Channel

Product Selection: SMJD-2316032G-XXN1 I_F = 700mA, T_c = 25°C

ССТ	CRI	Flux		Dimension	Order Code
001	ON	Min.	Тур.	Difficusion	Order Code
3000		2570	2760		SMJD-2316032G-XXN100C76G038AII
4000	80	2800	3010		SMJD-2316032G-XXN100D01E038AII
5000		2800	3010	121.4 × 40.5	SMJD-2316032G-XXN100D01C038AII
3000		2670	2870	121.4 x 49.5	SMJD-2316032G-XXN100C87G037AII
4000	2890 3110		SMJD-2316032G-XXN100D11E037AII		
5000		2090	3110		SMJD-2316032G-XXN100D11C037AII

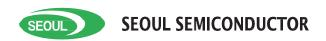


Electro Optical Characteristics: SMJD-2316032G-XXN1 I_F = 700mA, T_c = 25°C

Parameter	Symbol	Value			Unit	Remark
	2,2	Min.	Тур.	Max.		
		2570	2760	-		G,Ra80
		2800	3010	-	lm	C,E,Ra80
Luminous Flux	Φ _V [2]	2670	2870	-	IIII	G,Ra70
		2890	3110	-		C,E Ra70
		4745	5028	5311		С
Correlated Color Temperature [3]	CCT	3710	3985	4260	κ	Е
		2870	3045	3220		G
CRI	Ra	80	-	-	-	Ra80
CRI		70	-	-	-	Ra70
Input Voltage	VF	21.8	22.7	23.5	VDC	@700mA
Power Consumption	Р	15.3	15.9	16.5	W	@700IIIA
		-	168	-		G,Ra80
Efficiency	LPW -	-	190	-	Lm/W	C,E,Ra80
Efficiency		-	180	-	LIII/ VV	G,Ra70
		-	196	-		C,E Ra70

Notes:

- 1 Above data tested with constant typical current at T_c =25 °C.
- 2 $\Phi_{_{V}}$ is the total luminous flux output measured with an integrated sphere.
- 3 Correlated Color Temperature is derived from the CIE 1931 Chromaticity diagram.
- 4 To use the module properly, recommend to drive the module by a Constant Current Source (CCS). But the Maximum output voltage of the CCS should be limited by referring this sheet.



Absolute Maximum Operating Specification: $T_c = 25$ °C

Model	Parameter	Symbol	Unit	Value	Remark
	Power Consumption	Р	W	18.6	
	Forward Voltage	V_{F}	V	23.2	
	Driving Current (2)	IF	mA	800	
SMJD-2316032G-XXN1	Operating Temperature (3)	Tc	°C	- 40 ~ 85	Reference point
	Storage Temperature	T_{stg}	°C	- 40 ~ 100	With no power
	ECD Consistinity		10.1	±8	IEC Air
	ESD Sensitivity	-	KV	±4	НВМ

Notes:

- 1 Above data tested with constant typical current at T_c =25 °C.
- 2 Φ_{v} is the total luminous flux output measured with an integrated sphere.
- 3 Correlated Color Temperature is derived from the CIE 1931 Chromaticity diagram.
- 4 To use the module properly, recommend to drive the module by a Constant Current Source (CCS). But the Maximum output voltage of the CCS should be limited by referring this sheet.



Notes:

*Colors fully compliant with the CIE requested color temperatures on the following table:

Correlated Color Temperature	Nominal CCT	CCT (K)
С	5000 K	5028 ± 283
Е	4000 K	3985 ± 275
G	3000 K	3045 ± 175

Illustration: How to predict components temperature



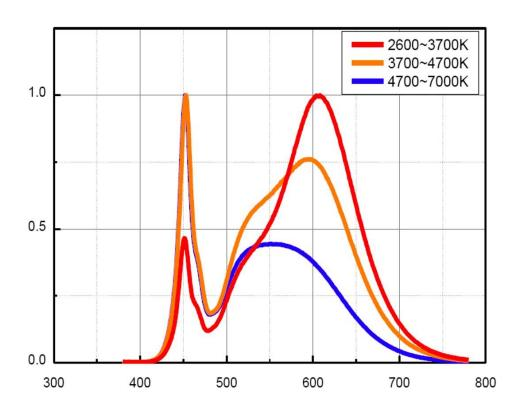
* Recommended Tc Testing point

Notes:

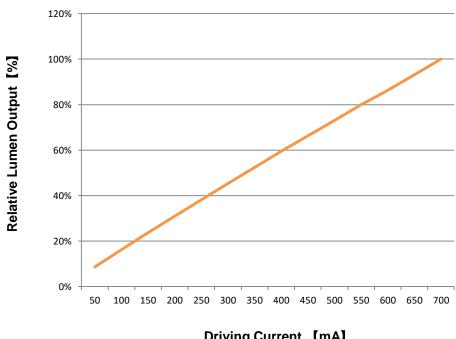
- 1 The modules must be operated within the operating conditions stated in the Absolute Maximum Operating Specifications.
- 2 Please use a Constant Current Source (CCS) to drive the module, the typical V_F of module is 21.8 V_{DC} and V_{F_MAX} is 23.5 V_{DC} , respectively.
- 3 Operating temperature was tested at the assigned Tc point on the PCB.
- 4 To ensure the module works properly, $T_{\rm C}$ should refer to "Absolute Maximum Operating Specification".

Relative Spectral Distribution

• Relative Spectral Distribution vs. Wavelength

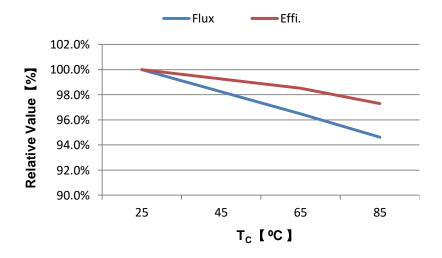


• Scale ratio curve for related lumen output VS driving current, $T_c = 25$ °C



Driving Current [mA]

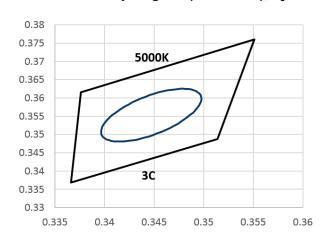
• Flux and Efficacy Versus Temperature at $T_C(at I_F nominal)$



T _C [°C]	Flux[%]	Efficacy[%]
25	100	100
45	98.2	99.3
65	96.5	98.5
85	94.6	97.3

Color Bin Structure

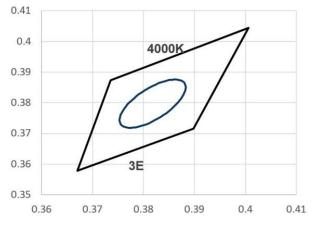
CIE Chromaticity Diagram (Cool white), T_c = 25 °C



5000K 3 Step Ellipse

		3C		
x	у	а	b	theta
0.3447	0.3553	0.0081	0.0035	60

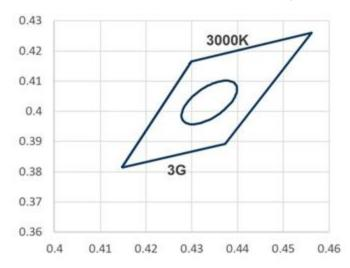
CIE Chromaticity Diagram (Nature white), T_c = 25 °C



4000K 3 Step Ellipse

		3E		
x	у	а	b	theta
0.3818	0.3797	0.0094	0.004	53

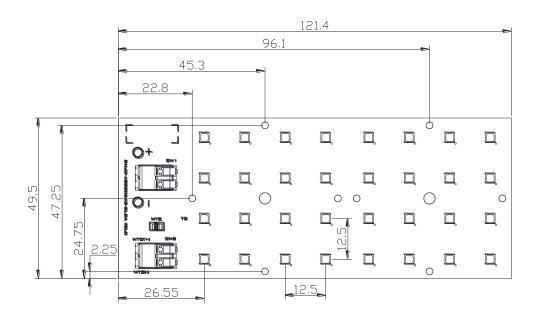
CIE Chromaticity Diagram (Warm white), $T_c = 25$ °C



3000K 3 Step Ellipse

		3G		
x	у	а	b	theta
0.4338	0.4030	0.0085	0.0041	53

Mechanical Dimensions

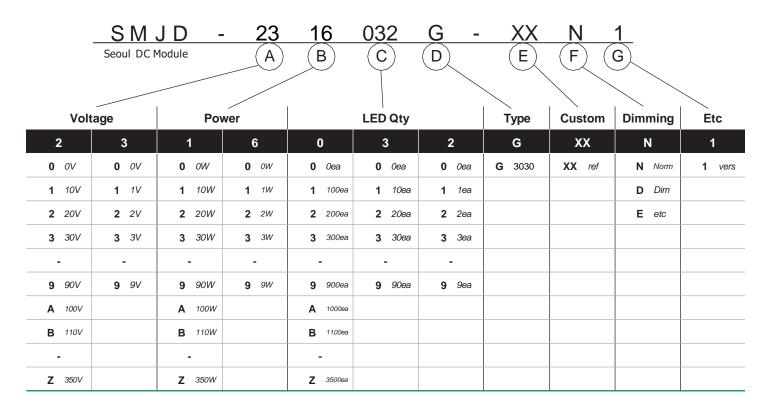




Dimension	Specification	Tolerance	Unit	
Module Length	121.4	±0.3		
Module Width	49.5	±0.3	mm	
Module Height	6.1	±0.3		
PCB Thickness	1.6	±0.2		

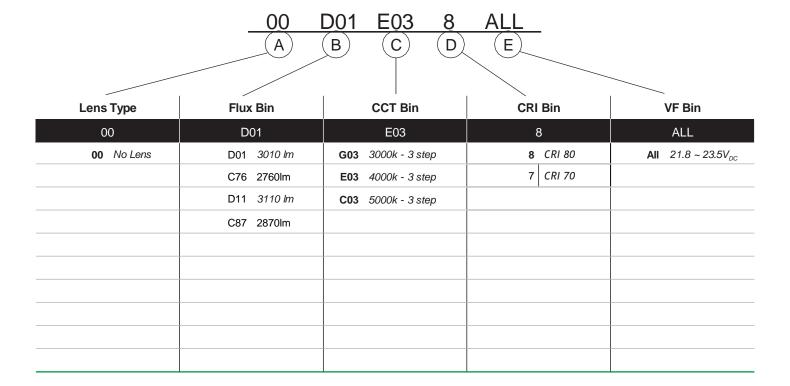
Product Nomenclature:

*Please refer to the following chart

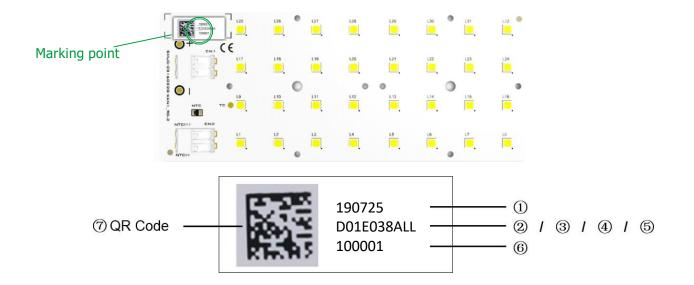


Product Nomenclature: Binning

*Please refer to the following chart



Marking Information



No.	Item	Information	Digits	Remark
1	Date	YYMMDD	6 Digit	SMT date
2	Flux ⁽¹⁾	D01	3 Digit	D01=3010lm
3	CCT	X03 3-step Mixing	3 Digit	X=C,E,G
4	051	8	1 Digit	CRI=80
	CRI	7	1 Digit	CRI=70
(5)	V_{F}	ALL	3 Digit	
6	Lot No.	1	1 Digit	0~9,A~Z
O	Sequence No.	00001	5 Digit	00001 ~ 99999
7	QR Code	QR Code	-	Please refer to below table

Note:

Flux Bin Definitions

Symbol	lm	Symbol	lm	Symbol	lm	Symbol	lm
A50	500	D50	3500	G50	6500	J50	9500
B50	1500	E50	4500	H50	7500	K20	10200
C50	2500	F50	5500	I50	8500	L00	11000

^{*}Flux Bin - please refer to following chart for definitions:

Module QR Code Information

QR Code Information								
Items	Factory	SAP Code	SMT Date	MP Information	Line No.	Lot No.	Product	Note
Digits	1 Digit	7 Digits	6 Digits	10 Digits	1 Digit	1 Digit	5 Digits	In Total 31
Information	*	*****	YYMMDD	D01E03 8ALL	1~9, A~Z	1~9, A~Z	00001	In Total 31 Digits

Notes:

- 1 QR coded information shall include the fields described in the table above.
- 2 Minimum size of QR code shall be 4.5 mm x 4.5 mm and a minimum QR code grade of 'C'.

 *'A' grading is preferred.
- 3 If the component is small to have a full label, it is acceptable to have only the QR code in minimum size of 6 mm by 6 mm printed on a label.
- 4 QR Code Example: *******190425D01E038ALL11100001

Label Information

PO Number	XXXXXX ⁽¹⁾
Supplier Part Number	SMJD-2316032G-XXN100D01E038ALL ⁽²⁾
Bin Code	D01E038ALL ⁽³⁾
Quantity	XX
Country of Origin	XX ⁽⁴⁾
Date Code	YYYWW ⁽⁵⁾
Lot Code	YYMDDXXXXX- XXXXXXX ⁽⁶⁾
SEOUL	SEOUL SEMICONDUCTOR CO.,LTD.

Notes:

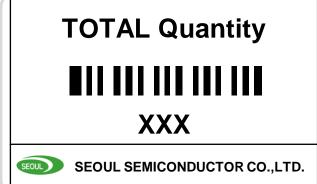
- [1] This is customer's PO Number
- [2] Please refer to SPEC page 10 (30 digit code)
- [3] Please refer to SPEC page 10
- [4] Country of Origin: 2 digit code . For example : Chinese Code: CN
- [5] Date Code: YYYYWW: Packing Date: Year + Week
- [6] Lot Code:

Initial of manufacture is refer to the 2D code rule.

YYMDD: Packing Date (Oct.: A, Nov.: B, Dec.: C)

X : Initial of Manufacturer XXXX : Sealing Pack No. XXXXXXX : SSC SAP Code

[7] It is attached to the top left corner of the box.



Notes:

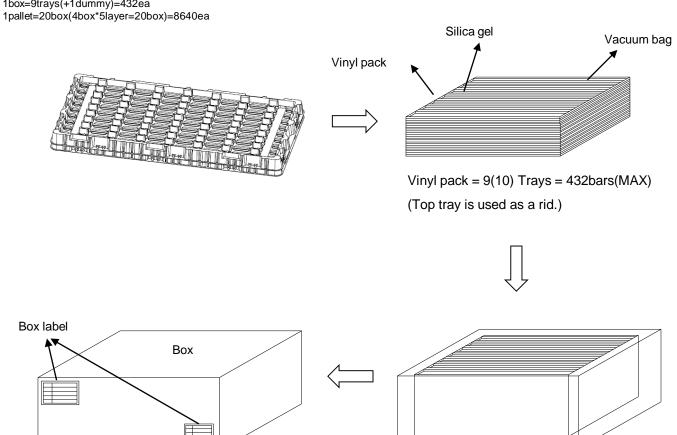
[1] Attached to the bottom right corner of the carton box.

Packaging Specification

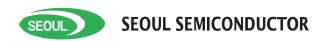
Model		Tray		Вох		Pallet	
	Model	Size (mm)	Q'ty per tray (ea)	Size (mm)	Q'ty per tray (ea)	Saze (mm)	Q'ty per tray (ea)
	SMJD-2316032G-XXN1	580 x 430 x 30	48	600 x 448 x 202	432	1200 x 1000	8640

Note:

1box=9trays(+1dummy)=432ea



1 Box = 9(10) Trays = 432 bars (MAX)



Revision History

Revision	Date	Page	Remarks
Rev0.1	2019-11-15	All	Preliminary data sheet
Rev0.2	2020-03-06	1-2	Update the minimum flux value
Rev0.3	2020-03-17	12	Update the packing information
Rev0.4	2020-10-26	1,4,10	Update product picture
Rev0.5	2020-11-24	All	Add Ra70 parameters

Storage before use

- . When storing devices for a long period of time before usage, please following these guidelines.
 - The devices should be stored in the anti-static bag that it was shipped in from Seoul-Semiconductor with opening
 - If the anti-static bag has been opened, re-seal preventing air and moisture from being present in the bag.



SEOUL SEMICONDUCTOR

Company Information

Seoul Semiconductor (SeoulSemicon.com) manufacturers and packages a wide selection of light emitting diodes (LEDs) for the automotice, general illumination/ lighting, appliance, signage and back lighting markets. The company is the world's fifth largest LED supplier, holding more than 10,000 patents globally, while offering a wide range of LED technology and production capacity in areas such as "nPola", deep UV LEDs, "Acrich", the world's first commercially produced AC LED, and "Acrich MJT - Multi-Junction Technology", a proprietary family of high-voltage LEDs. The company's broad product portfolio includes a wide array of package and device choices such as Acrich, high-brightness LEDs, mid-power LEDs, side-view LEDs, through-hole type LED lamps, custom displays, and sensors. The company is vertically integrated from epitaxial growth and chip manufacture in it's fully owned subsidary, Seoul Viosys, through packaged LEDs and LED modules in three Seoul Semiconductor manufacturing facilities. Seoul Viosys also manufactures a wide range of unique deep-UV wavelength devices.

Legal Disclaimer

Information in this document is provided in connection with Seoul Semiconductor products. With respect to any examples or hints given herein, any typical values stated herein and/or any information regarding the application of the device, Seoul Semiconductor hereby disclaims any and all warranties and liabilities of any kind, including without limitation, warranties of non-infringement of intellectual property rights of any third party. The appearance and specifications of the product can be changed to improve the quality and/or performance without notice.