

SPECIFICATION SHEET

SPECIFICATION SHEET NO.	Q0501-CJ32M00000S001
DATE	May 01, 2023
REVISION	A0
DESCRIPITION	SMD Ceramic Resonator, 2520 Type, L2.5*W2.0*H1.0mm,
	Without Built-in Capacitance, 2 pads, CRAW Series
	32.000MHz, Frequency Accuracy +/-0.5%,
	Operating Temp. Range -25°C ~+85°C,
	Reflow Profile Condition 260 °C Max.
	RoHS/RoHS III compliant, Tape/Reel
CUSTOMER	
CUSTOMER PART NUMBER	
CROSS REF. PART NUMBER	
ORIGINAL PART NUMBER	TGS CRAW 32.0MX TLF
PART CODE	CJ32M00000S001

VENDOR APPROVE			
Issued/Checked/Approved	So mpore	Component Compon	Jack Jack
DATE: May 01, 2023			
CUSTOMER APPROVE			
DATE:			

5/1/2023

SMD CERAMIC RESONATOR CRAW SERIES

MAIN FEATURE

- SMD Ceramic Resonator, L2.5*W2.0*H1.0mm, 2 pads
- Low cost & Without Built-in Capacitance
- Reflow Profile Condition 260 °C Max.
- Wide Frequency Range
- Cross more competitors part
- RoHS III compliant

APPLICATION

- Bluetooth, wireless communication set
- Communication Electronics

PART CODE GUIDE

CJ	32M00000	S	001
1	2	3	4

sales@NextGenComponent.com

1) CJ: Part family Code for SMD Ceramic Resonator, L2.5*W2.0*H1.0mm, 2 pads, CRAW series

2) 32M00000: Frequency range code for 32.00000MHz

3) S: SMD type, Package Tape/Reel, 3000pcs/Reel

4) 001: Specification code for original part No.: TGS CRAW 32.0MX TLF





Request For Quotation





SMD CERAMIC RESONATOR CRAW SERIES

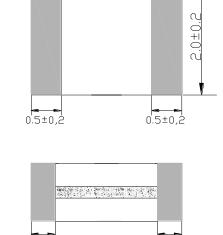
DIMENSION (Unit: mm)




2.5±0.2

Image for reference

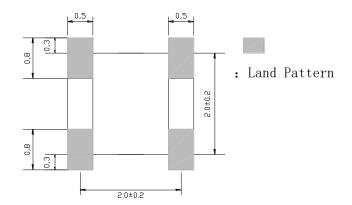
CRAW





0.4±0.2 0.4±0.2

Recommend Pad Layout



5/1/2023



SMD CERAMIC RESONATOR CRAW SERIES

ELECTRICAL PARAMETERS

Parameter		Part No. Symbol	Units	Value		Condition	
		,		Min.	Typical	Max.	
Original	Manufacturer	TGS		TGS	Crystals		
Holder T	Гуре	CRAW	SMD Ceram	ic Resonator,	L2.5*W2.0*H1.0m	ım, 2 pads	
Frequen	icy Range	32.0	MHz		32.00		
Withsta	nding Voltage		V	50			@DC, 1 min
Insulatio	on Resistance		MΩ	500			@AV, 1 min.
Operatio	on Temperance		°C	-25		+85	
Storage	Temperance		°C	-55		+85	
Rating V	/oltage		V	6.0			DC
					15		р-р
Frequen	icy Accuracy		%	±0.5			
Resonar	nt Impedance		Ω			60	
Tempera of Oscill Frequen			%			+/-0.3	Oscillation Frequency drift, -25°C ~ +85°C)
	on Frequency ate (10 years)		%			+/-0.3	From initial value
IC applic	ation		1/6 TC74HCU04				
Design N	Vode	MX					
Built-in	Capacitance		pF		N/A		
	Package	Т		Тар	pe/Reel		
	RoHS Status	LF		RoHS II	I compliant		
Other	Add Value		N/A				
	Internal Control Code <mark>*</mark>				N/A		

Note: 1) Original Part Number: TGS CRAW 32.0MX TLF

2) * Internal Control Code- 2 letter or digits; Blank: N/A



SMD CERAMIC RESONATOR CRAW SERIES

RELIABILITY

Test Items	Test Method And Conditions	Performance Requirements
Humidity	HumidityKeep the resonator at 40°C±2°C and 90%-95% RH for 96h. Then Release the resonator into the room Condition for 1h prior to the Measurement.	
High Temperature Exposure	Subject the resonator to -85°C±2°C for 96h, then release the resonator into the room conditions for 1h prior to the measurement.	It shall fulfill the specifications in Table 1.
Low Temperature Exposure	Subject the resonator to $-55^{\circ}C \pm 2^{\circ}C$ for 96h, then releaseIt shall fulfilthe resonator into the room conditions for 1h prior tothe specificthe measurement.in Table 1.	
Temperature Cycling	After temperature cycling of blow table was performed 5 times, resonator shall be measured after being placed in natural conditions for 1h. Time: 30 min.@ -25 +/-3°C ; Time: 30 min. @85 +/-3°C	
Vibration	Subject the resonator to vibration for 2h each in x, y and z axis With the amplitude of 1.5mm, the frequency shall be varied uniformly between the limits of 10 Hz—55Hz.	It shall fulfill the specifications in Table 1.
Mechanical Shock	Drop the resonator randomly onto a wooden floor from the height of 100cm 3 times.	It shall fulfill the specifications in Table 1.
Soldering Test	Passed through the re-flow oven under the following condition and left at room temperature for 1h before measurement	It shall fulfill the specifications in Table 1.
Solder Ability	Dipped in 245°C±5°C solder bath for 3s±0.5 s with rosin flux (25wt% ethanol solution.)	The terminals shall be at least 95% covered by solder.
(Width=40mm,thickness=1.6mm),then bend it to 1mm such a		Mechanical damage such as breaks shall not occur.

Table 1

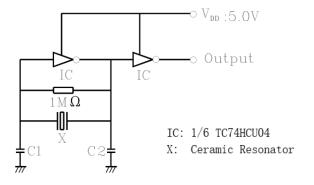
Item	Specification after test	
Oscillation Frequency Change \triangle Fosc/Fosc (%) max	±0.3	
Resonant Impedance (Ω) max60		
The limits in the above table are referenced to the initial measurements.		

5/1/2023



SMD CERAMIC RESONATOR CRAW SERIES

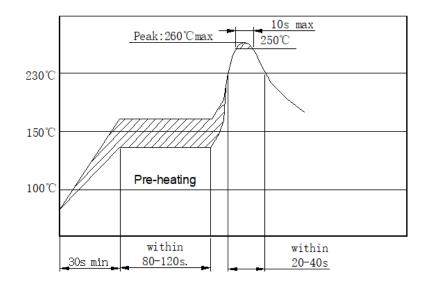
TEST CIRCUIT (For Reference Only)



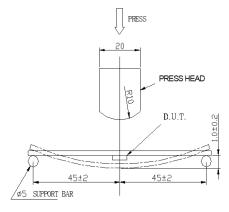
Note:

Parts shall be tested under the condition (Temp.: 20±15°C,Humidity 65±20% R.H.) unless the standard condition(Temp.: 25±3 °C, Humidity :65±10% R.H.) is regulated to measure.

SUGGESTED REFLOW PROFILE (For Reference Only)



BOARD BENDING TEST- FIGURE 1



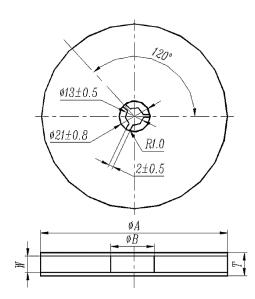
5/1/2023



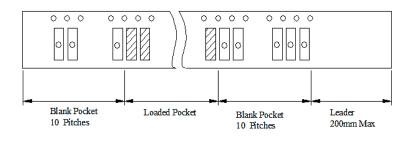
SMD CERAMIC RESONATOR CRAW SERIES

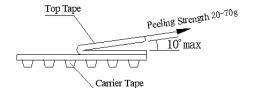
TAPE/REEL (Unit: mm)

All Devices are packed in accordance with EIA standard RS-481-2 and specifications, 3000pcs/Reel




Symbol	Dimension
фА	180±3.0
фВ	60.0 Min.
W	8.4 Min.
т	12.4 Max.





5/1/2023



SMD CERAMIC RESONATOR CRAW SERIES

OTHERS

Caution

- Don't apply excess mechanical stress to the component and terminals at soldering. Do not use this product with bend.
- Do not clean or wash the component for it is not hermetically sealed.
- Do not use strong acidity flux, more than 0.2wt% chlorine content, in flow soldering.
- Don't be close to fire.
- This specification mentions the quality of the component as a single unit. Please insure the component is thoroughly evaluated in your application circuit
- Expire date (Shelf life) of the products is 12 months after delivery under the conditions of a sealed and an unopened package. Please use the products within 12 months after delivery. If you store the products for a long time (more than 12 months), use carefully because the products may be degraded in the solderability or rusty. Please confirm solderability and characteristics for the products regularly.
- Please contact us before using the product as automobile electronic component.

Notice

- Please return one of these specifications after your signature of acceptance.
- · When something gets doubtful with this specification, we shall jointly work to get an agreement

DISCLAIMER

NextGen Components, Inc. reserves the right to make changes to the product(s) and or information contained herein without notice. No liability is assumed as a result of their use or application. No rights under any patent accompany the sale of any such product(s) or information

5/1/2023