



QLSP04RBU (High Power color 3030 LEDs)





Product Outline:

This is the high power LED with reflector type. EMC 3030 Single color is a surface-mount LED which with heat sink to enhance operating performance. With special binning technology, these LEDs are ideal for architecture lighting and special lighting needs.

Features:

- Royal Blue Color
- High brightness output @ 350mA,
- High driving current to 1000mA
- Package Dimension = 3.2mmX3.0mmX0.6mm
- ESD protection up to 8KV
- RoHS compliant
- Custom Bin available upon special request

Application:

- Warning lamp
- Decoration lamp
- Architecture Lighting
- Garden Lighting

Compliance and Certification:

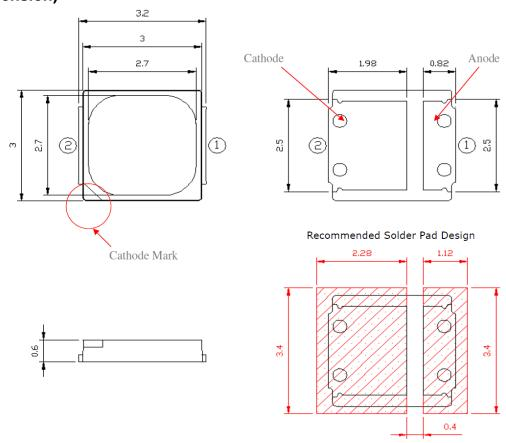






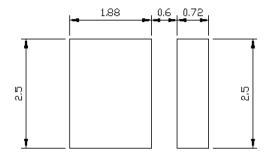


Mechanical Property: (Dimension)



- * All dimensions are in millimeters,
- * Tolerances are ± 0.10mm.

Recommended Solder footprint:



- * All dimensions are in millimeters.
- * The LEDs is designed to be reflow soldered on to a PCB. IF dip soldered that QL cannot guarantee its reliability.
- * Reflow soldering must not be performed more than twice.





Characteristics

■ Absolute Maximum Ratings

(Ta=25°℃)

	(1 u-2 0 0)		
Parameter	Symbol	Rating	Unit
DC Forward Current	If	1000	mA
Leakage Current	lr	1.0	μA
Power Dissipation	Pd	3.3	W
Pulse Forward Current	Ifp	1000	mA
LED Junction Temperature	TJ	125	°C
Storage Temperature	Tstg	-40 ~ 100	°C
Operation Temperature	Topr	-40 ~ 85	°C
Soldering Temperature	Tsol	260 < 10 sec	°C
ESD Sensitivity(HBM)		8	KV
Thermal Resistance	Rth	10	°CW

⁽¹⁾ Proper current rating must be observed to maintain junction temperature below maximum at all time

Electrical / Optical Characteristic

(Ta=25 oC)

Product	Color	I _F (mA)		(V)	Wavelength		inous m)/mW	Refer @ 700mA
			Тур.	max	nm	min	typ.	Typ.(lm)/mW
QLSP04RBU	Royal Blue	350	3.2	3.5	450~460	18	20	33



⁽²⁾ IFP Condition: Duty 1/10, Pulse within 10msec



■ Groups
Dominant Wavelength

Wd (nm)				
Color Code name Min. Max.				
Dovol Pluo	DA	450	455	
Royal Blue	DB	455	460	

Measurement tolerance is +/- 1nm

Forward Voltage (V_F) Bin:

VF Rank				
Color	Code name	Low	High	
Royal Blue	01	2.8	3.0	
	23	3.0	3.2	
	45	3.2	3.4	
	67	3.4	3.6	

The forward voltage tolerance is $\pm 0.1V$

Luminous Flux Bin:

Rank @350mA (lm)					
Color Code name Low High					
David Diva	QJ9	20	30		
Royal Blue	QN9	30	40		

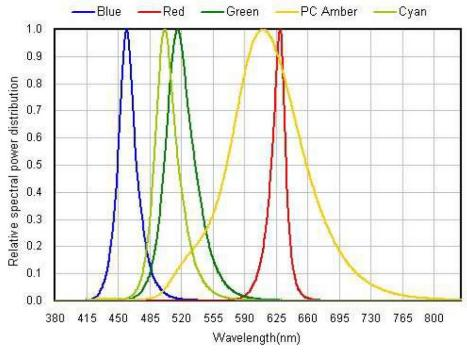
luminous flux tolerance is ± 7%



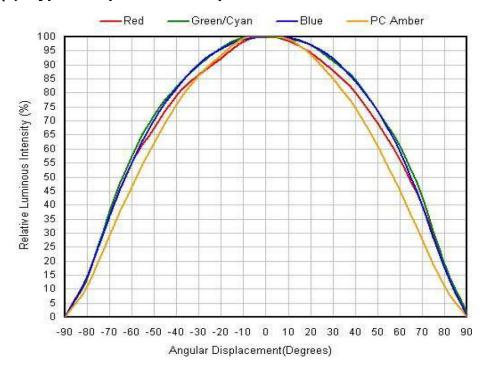


Characteristic Curves

(1) Color Spectrum



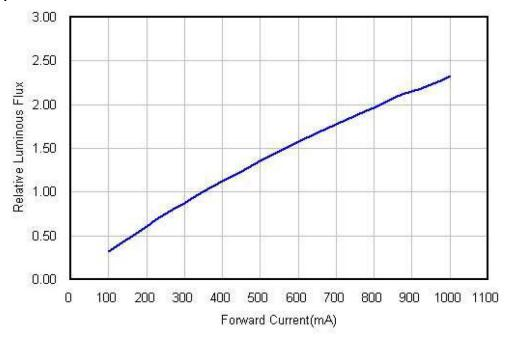
(2). Typical Representative Spatial Radiation Pattern



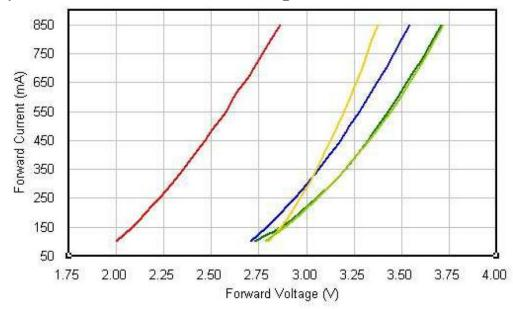




(3). Forward Current Characteristics



(4). Forward Current vs Forward Voltage







■ Reliability test:

No	Item	Condition	Time/Cycle	Sample size
1	Steady State Operating Life of Room Temperature	25 [°] ℂ Operating	1000 Hrs	20 pcs
2	Steady State Operating Life of Low Temperature -40°C	-40°C Operating	1000 Hrs	20 pcs
3	Steady State Operating Life of Low Temperature $60^{\circ}\!\mathbb{C}$	60°C Operating	1000 Hrs	20 pcs
4	Steady State Operating Life of Low Temperature $85^{\circ}\!\mathbb{C}$	85°C Operating	1000 Hrs	20 pcs
5	Low temperature storage -40°C	-40°C Storage	1000 Hrs	20 pcs
6	High temperature storage 100°C	100°C Storage	1000 Hrs	20 pcs
7	Steady State Operating Life of High Humidity Heat 60°C 90%	60°C/90% Operating	1000 Hrs	20 pcs
8	Steady State Pulse Operating Life Condition	25°C10Hz duty=1/10 Operating	200 Cycle	20 pcs
9	Resistance to soldering heat on PCB (JEDEC MSL3)	pre-store@60℃, 60%RH for 52hrs Tsld max.=260 10sec	3 Times	20 pcs
10	Heat Cycle Test (JEDEC MRC)	25℃ ~65℃ ~-10℃ , 90%RH, 24hr/1cycle	10 Cycle	20 pcs
11	Thermal shock	-40℃/ 20minr~ 5minr~100℃ /20min	300 Cycle	20 pcs

■ Judgment Criteria:

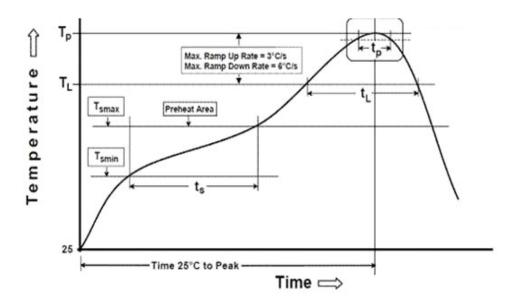
Item	Symbol	Test Condition	Judgment Criteria
Forward Voltage	Vf	350 mA	△Vf< 10%
Luminous Flux	lv	350 mA	∆lv< 30%





Solder Profile:

-The recommended reflow soldering profile is as follows (temperatures indicated are as measured on the surface of the LED resin):



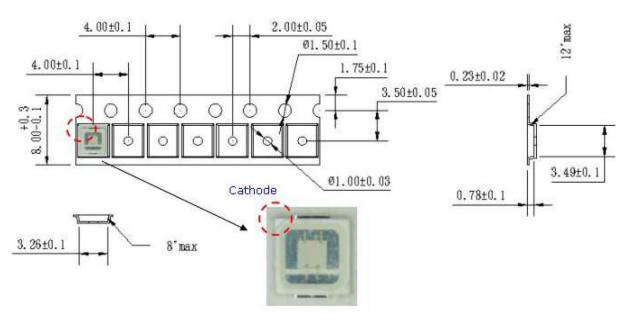
Profile Feature	Sn-Pb Eutectic Assembly	Pb-Free Assembly
Temperature Min(T _{smin})	100°C	150℃
Temperature Max(T _{smax})	150°C	200℃
Time(t_a) from (T_{smin} to T_{smax})	60-120 seconds	60-120 seconds
Ramp-up rate(T _L to T _P)	3°C/second max.	3℃/second max.
Liquidous Temperature(T_L)	183°C	217°C
Time(t _L) maintained above T _L	60-150 seconds	60-150 seconds
Peak package body temperature(T _P)	235℃	260℃
Time within 5℃ of Actual Peak	20seconds*	30 seconds*
temperature (tp)	20seconds ·	50 Seconds
Ramp-down rate(T_P to T_L)	6℃/second max.	6℃/second max.
Time 25℃ to peak temperature	6 minutes max.	8 minutes max.

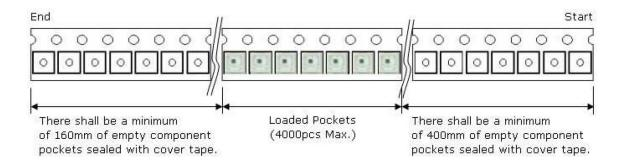
 $^{^{}st}$ Tolerance for peak profile temperature (T $_{ exttt{P}}$) is defined as a supplier minimum and a user maximum.





Taping & Packing:

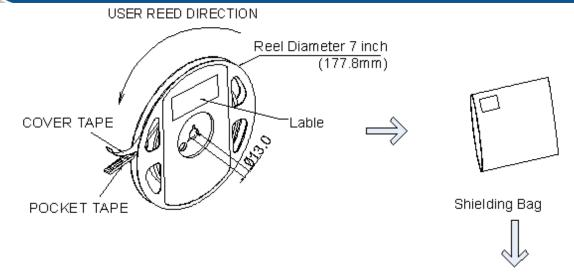


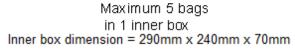


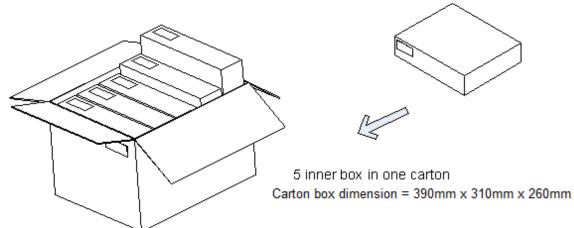
Unit: mm













Labeling

Quantity: XXXX

Quelighting P/N: XXXXXX

Lot number: XXXXX

Iv Bin: XX

Color Bin: XX

Vf Bin: XX

Date Code: XXXX

QueLighting

Ordering Information:

Part #	Multiple Quantities	Quantity per Reel
QLSP04RBU		1000,2000 pcs





Revision History:

Revision Date:	Changes:	Version #:
03-30-2017	Initial release	1.0
08-01-2018	Add color on Royal Blue, Cyan Green, Deep Red, Cherry Red	1.1

