

Data Sheet

UTR-16295K-TP-LWC60

Key Features

- Primarily for short range detection application
- Innovative acoustic material
- High precision
- Good directivity
- Excellent consistency

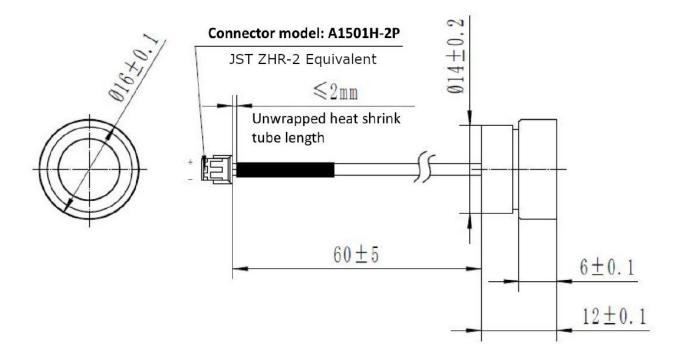
Specifications

Parameters	Values	Units
Function	Transmitter/Receiver	Dual Mode
Nominal Drive Frequency	295 ± 15	kHz
Hard Ground Sensitivity (measuring distance 30cm)	First echo: 2750 +750/-200 Second echo: 2600 +900/-1100	mVp-p
Typical Beam Angle	9 ± 3	0
Max. Driving Voltage	120	Vp-p (Max. number of pulse: 96; Pulse interval: 30ms)
	12	Vp-p Continuous Square Wave
Capacitance	1,300 ± 20%	pF
Environmental Compliances	RoHS/REACH	-
Housing Material	Black Plastic (PC)	-
Operating Temperature	-20 ~ 70	°C
Storage Temperature	-40 ~ 70	°C

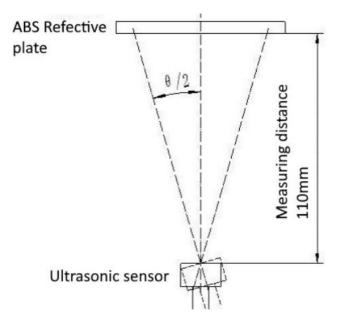
Test condition: T=25±3°C, H=45~75% R.H

This document contains data proprietary to PUI Audio Inc. Any use or reproduction, in any form, without prior written permission of PUI Audio Inc. is prohibited. ©2021, PUI Audio Inc.

Dimensions



Product direction angle test



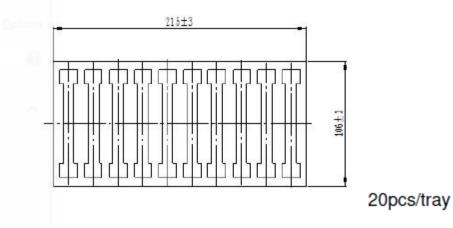
During the test, the launch angle is perpendicular to the plate as a base, then shift the sensor to the left or right for testing.

Reliability Testing

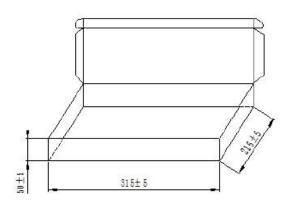
Type of Test	Test Specifications	
High Temperature Test	240 hours at 70 ± 2°C	
Low Temperature Test	240 hours at -40 ± 3°C	
Humidity Test	240 hours at 7 0 ± 2°C with relative humidity at 90-95%	
Temperature Cycle Testing	The part is subject to 100 cycles consisting of: -40 \pm 3°C for 30 mins, raise to 70 \pm 2°C within 3 mins, keep at 70 \pm 2°C for 30 mins, and then cool to -40 \pm 3°C within three minutes	
Vibration Test	Constant frequency acceleration of 20Hz with acceleration of 4.4g in each direction for 24 hrs. Then sweep frequency from 10Hz to 200Hz with acceleration of 4.4g and rising time and falling time of 15 mins in each direction.	
Drop Test	Drop 3 times in each direction, at the height of 1.0m.	

After each test, the SPL shall be ± 6 dB of the original SPL after 24 hours of rest in normal conditions.

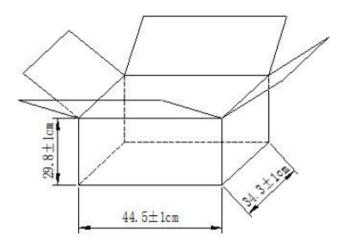
Packaging



This document contains data proprietary to PUI Audio Inc. Any use or reproduction, in any form, without prior written permission of PUI Audio Inc. is prohibited. ©2021, PUI Audio Inc.



9 trays per case (180pcs)



10 cases per box (1800pcs)

Specifications Revisions			
Revision	Description	Date	
А	Released from Engineering	10/20/2022	

Note:

- 1. Unless otherwise specified:
 - A. All dimensions are in millimeters.
 - B. Default tolerances are ± 0.5 mm and angles are $\pm 3^{\circ}$.
- 2. Specifications subject to change or withdrawal without notice.
- 3. Typical mounting is panel mount with unsupplied spring clip.
- 4. Mating connector is ZR insulation displacement connectors, such as B2B-ZR(LF)(SN)