



Sulfur Dioxide sensor Datasheet

SGX Solid Polymer Electrolyte Gas Sensors

The SGX series of PS1 and PS4 Electrochemical gas sensors are using a revolutionary 'Solid Polymer Electrolyte' technology that is based on the principle of catalytic reaction. The target gas to be measured generates a very small current, proportional to the gas concentration. Our technology offers a stable, high quality and cost-effective manufacturing process. The SGX solid polymer electrolyte gas sensors are available in a very small size, are highly sensitive, do not use power and have very low cross sensitivity from other gases.







Technical Specifications

Performance

Sensitivity	20 ± 10 nA / ppm	
Measurement Range	0 – 50ppm	
Zero Current	± 2 nA	
Maximum Overload	100 ppm	
Response Time	T50 < 20s, T90 < 60s	
Repeatability	1%	
Lower Detectable Limit (LDL)	1 ppm	
Linear Range	50 ppm	
Resolution (16Bit ADC)	0.1ppm	



Temperature Range		-40°C to +55°C
Pressure Range)	800 to 1200 hPA
Operating Humidity Range		15-95% RH
Storage Temperature	$\overline{)}$	0 to 20°C

Lifetime Details

Long-Term Drift	< 1 %/month
Expected Lifetime	> 3 years in air
Zero Drift in Clean Air	< 0.2 ppm
Storage conditions	0-20 °C
Storage Life	12 months
Warranty	12 months

Operation

Operating Principle		Amperometric, 3-electrode		
Bias Voltage)	0 mV		
Recommended Load Resistor)	100 Ω		
Warm Up Time)	< 60 s		

Housing

Housing Material	PPO	
Weight	PS1-SO2-50 < 0.7g PS4-SO2-50 < 6g	





PS1-SO2-50

PS4-SO2-50

Features

- Small size
- · High sensitivity
- · Wide temperature range
- Fast response time
- · No electrolyte leakage
- · Low cost at large volumes
- Individually calibrated (including test report)



Key applications

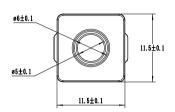
- TLV Monitoring
- Steel Industry
- · Emission Monitoring
- Oil & Petrochemical Industry

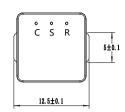
Important Notes

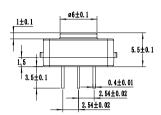
- All performance is based on conditions at 20°C, 50% RH and 1 atm, flow rate>150qcm/min, using SGX recommended circuitry.
- Sensor performance is temperature dependant; please contact SGX for temperature performance other than 20°C.
- Do not solder to the connector pins as this may damage the sensor and thereby invalidate the warranty.
- Details on recommended connector pins can be found in the Frequently Asked Questions within the Gas Sensor section of the SGX website.



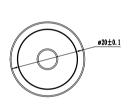
Dimensions

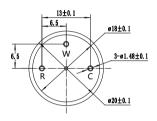


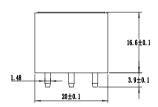




PS1-SO2-50







PS4-SO2-50

Cross Sensitivity

Gas	Formula	Test Concentration	Sensor Reading
Ammonia	NH₃	50ppm	0ppm
Carbon Dioxide	CO ₂	1000ppm	0ррт
Carbon Monoxide	со	50ppm	0ррт
Chlorine	Cl ₂	10ppm	-1ppm
Hydrocarbons (unsaturated)	1	I	n.a
Hydrogen	H ₂	100ppm	0ppm
Hydrogen Cyanide	HCN	10ppm	<5ppm
Isopropanol	C₃H ₈ O	1000ppm	n.a
Nitric Oxide	NO	25ppm	<-3ppm

Note:

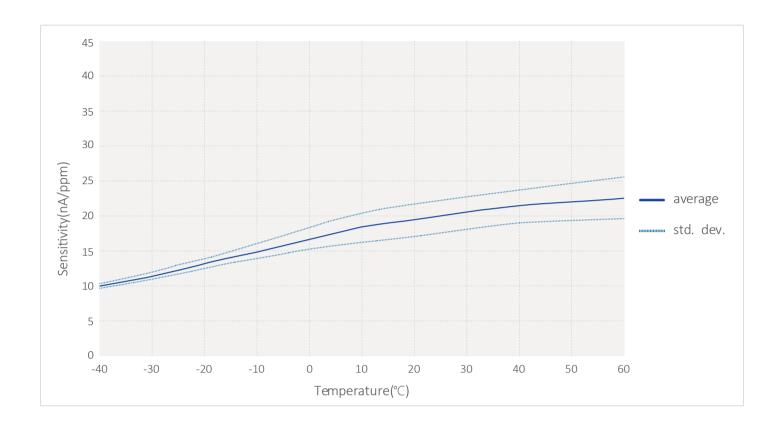
- 1) The above interference factors may vary due to different sensors and service life, please refer to the actual test results.
- 2) This table is not complete for all cross gases, other gas please contact with us.



SGX Europe Sp. z o.o. Konduktorska 42 St., 40-155 Katowice, Poland

T: +48 (0) 32 438 4778

E: sales.is@sgxsensortech.com www.sgxsensortech.com



HANDLING PRECAUTION:

Do not solder the sensor directly onto a PCB or to wires, excessive heat could cause damage. Use PCB sockets and firmly push-fit the sensor into the application, so that a correct electrical connection is achieved.

SGX Europe Sp. z o.o. reserves the right to change design features and specifications without prior notification. We do not accept any legal responsibility for customer applications of our sensors. SGX Europe Sp. z o.o. accepts no liability for any consequential losses, injury or damage resulting from the use of this document, the information contained within or from any omissions or errors herein. This document does not constitute an offer for sale and the data contained is for guidance only and may not be taken as warranty. Any use of the given data must be assessed and determined by the user thereof to be in accordance with federal, state and local laws and regulations. All specifications outlined are subject to change without notice.

SGX Europe Sp. z o.o. sensors are designed to operate in a wide range of harsh environments and conditions. However, it is important that exposure to high concentrations of solvent vapours is to be avoided, both during storage, fitting into instruments and operation. When using sensors on printed circuit boards (PCBs), degreasing agents should be used prior to the sensor being fitted. SGX Europe Sp. z o.o. makes every effort to ensure the reliability of its products. Where life safety is a performance requirement of the product, we recommend that all sensors and instruments using these sensors are checked for response to gas before use.

Copyright© 2012-2022 SGX Sensortech All rights reserved.

Trademarks and registered trademarks are the property of their respective owners.

No part of this publication may be reproduced, distributed, or transmitted in any form or by any means, including photocopying, recording, or other electronic or mechanical methods, without the prior written permission of the publisher, except in the case of brief quotations embodied in critical reviews and certain other non-commercial uses permitted by copyright law.

For permission requests or technical support please contact or write to the publisher, addressed "Attention: Permissions Coordinator,".