



Alternative Products (each sold separately):

- BK211-0111: Bulk Dispenser Single Tall
- BK212-0111: Bulk Dispenser Double Tall
- BK213-0111: Bulk Dispenser Triple Tall



Product Description:

- Bulk Dispenser Quad Tall
- · Holds protective equipment or miscellaneous items in bulk
- · Four compartments
- Top loading and dispensing
- · Pivot hinge lid with flange to reduce dust
- Keyholes for wall mounting
- Clear PETG Plastic

Primary Area for Product Usage:

· Anywhere bulk items are needed

Dispenses:

 Fits any bulk items in each compartment up to 5.88"W x 16.00"H x 5.38"D (16.5 cm x 22.3 cm x 14.8 cm)

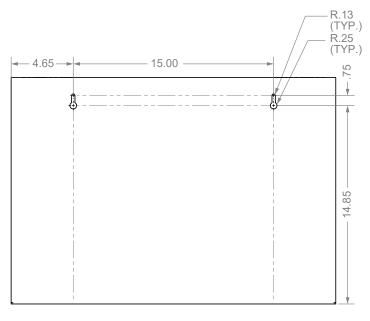
Package Specifications:

- · Package Quantity: 1 per case
- 24"L x 8"W x 24"H (61.0 cm x 20.3 cm x 61.0 cm)
- 8.0 lbs (3.6 kg) approximated

Product Specifications (overall external dimensions):

- 24.86"W x 17.16"H x 5.75"D (63.1 cm x 43.6 cm x 14.6 cm)
- 6.4 lbs (2.9 kg) approximated

Mounting Specifications:



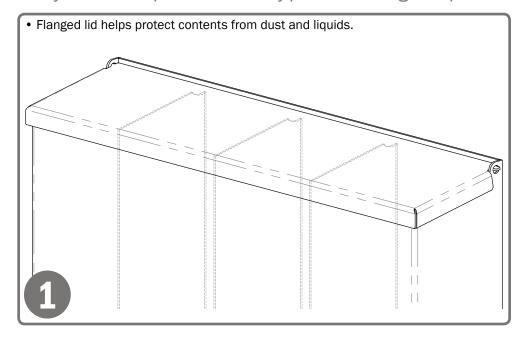
BK214-0111

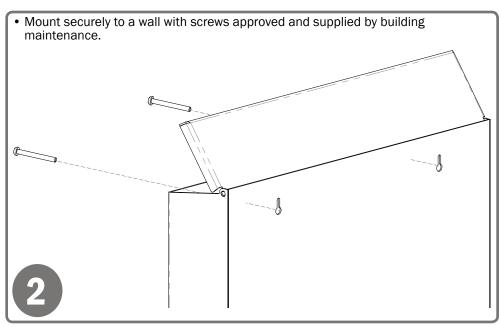
Bulk Dispenser - Quad - Tall

Installation Instructions/Characteristics & Care

Installation

Always mount dispensers securely prior to loading with product.





Parts included:

Dispenser

Tools Required:

No tools required to assemble dispenser

Care and Construction **PFTG Plastic**

Material Characteristics

Designed for Long-Term, Heavy-Duty **Applications**

Copolyester resin is designed for heavy-duty applications, and is used by BOWMAN® Dispensers. We never use acrylic in our products.

Copolyester (PETG) is typically 15-20 times tougher than general purpose acrylic. PETG is made to withstand handling and reduce losses due to breakage.

PETG resists a variety of chemicals and commonly used cleaning agents. It is tough and durable (not brittle), providing years of trouble-free functionality and long life.

Clear optical characteristics mean the viewer can see the content, read text, and see true colors through the material. It complies with FDA regulations for food contact.

Care and Cleaning

Most cleaning chemicals do not weaken the surface or cause damage to the material. Suggested cleaning method is to use a soft cloth, warm water, and mild soap.