



RFBLN Series – 1608(0603)- RoHS Compliance

MULTILAYER CERAMIC BALUN TRANSFORMER

Halogens Free Product

2500 ~ 4200 MHz Working Frequency

P/N: RFBLN16083G3W0T

*Contents in this sheet are subject to change without prior notice.

Approval sheet



FEATURES


- 1. Miniature footprint: 1.6 X 0.8X 0.7 mm³
- 2. Low insertion loss
- 3. Low in-band amplitude and phase imbalance enhances system performance
- 4. LTCC process

APPLICATIONS

1. 2500 ~ 4200 MHz working frequency

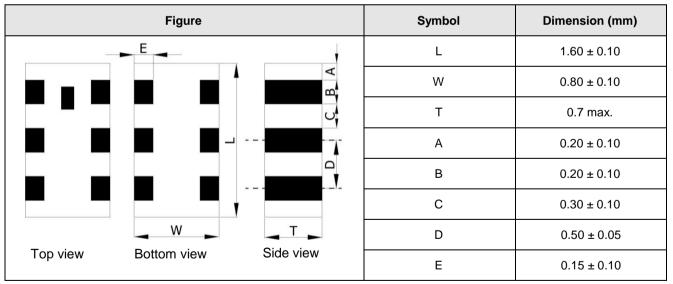
CONSTRUCTION

Top view



PIN	N Definition		Definition
P1	Unbalance Port	Ρ4	Balance Port
P2	GND(DC feed)	Р5	GND
Р3	Balance Port	P6	NC

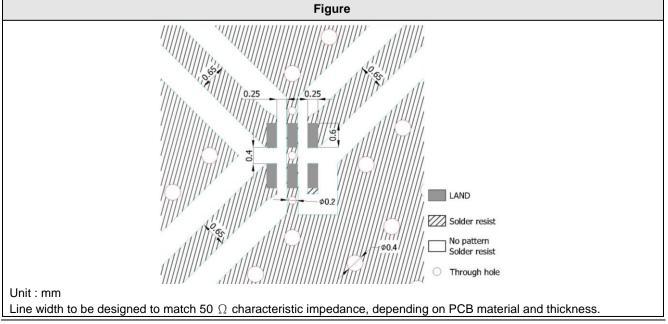
DIMENSIONS



ELECTRICAL CHARACTERISTICS

RFBLN16083G3W0T	Specification		
Frequency range	2500 ~ 4200 MHz		
Insertion Loss	1.0 dB max. at 25°C 1.2 dB max. at -40 ~ +85°C		
Amplitude Ripple	0.3 dB max.		
Phase Difference	180° ± 5°		
Amplitude Difference	0.8 dB max		
VSWR	2.0 max.		
Impedance (Unbalanced)	50 Ω		
Impedance (Balanced)	50 Ω		
Power Capacity	1.0 W max.		
Moisture sensitivity levels	MSL is LEVEL 1 (Refer to : IPC/JEDEC J-STD-020)		
Storage Condition before Soldering (Included packag Storage Temperature Range: +5 ~ +40 ℃ Humidity: 30 to 70% relative humidity Typical Electrical Chart			
	1.0		
-18	0.8 0.6 0.4 0.2 0.0 0.0 0.0 0.0 0.0 0.0 0.0 0.0 0.0		
-20 -22 -22 -24	-0.8		
2.0 2.3 2.6 2.9 3.2 3.5 3.8 4.1 4.4 4.7			

LAND PATTERN





Approval sheet

RELIABILITY TEST					
Test item	Test condition / Test method	Specification			
Solderability JIS C 0050-4.6 JESD22-B102D	*Solder bath temperature : 235 ± 5°C *Immersion time : 2 ± 0.5 sec Solder : Sn3Ag0.5Cu for lead-free	At least 95% of a surface of each terminal electrode must be covered by fresh solder.			
Resistance to soldering heat JIS C 0050-5.4	 *Preheating temperature : 120~150°C, 1 minute. *Solder temperature : 270±5°C *Immersion time : 10±1 sec Solder : Sn3Ag0.5Cu for lead-free Measurement to be made after keeping at room temperature for 24±2 hrs 	No mechanical damage. Electrical specification shall satisfy the descriptions in electrical characteristics under the operational temperature range within -40 ~ 85°C. Loss of metallization on the edges of each electrode shall not exceed 25%.			
Drop Test JIS C 0044 Customer's specification.	 *Height : 75 cm *Test Surface : Rigid surface of concrete or steel. *Times : 6 surfaces for each units ; 2 times for each side. 	No mechanical damage. Electrical specification shall satisfy the descriptions in electrical characteristics under the operational temperature range within -40 ~ 85°C.			
Vibration JIS C 0040	 *Frequency : 10Hz~55Hz~10Hz(1min) *Total amplitude : 1.5mm *Test times : 6hrs.(Two hrs each in three mutually perpendicular directions) 	No mechanical damage. Electrical specification shall satisfy the descriptions in electrical characteristics under the operational temperature range within -40 ~ 85°C.			
Adhesive Strength of Termination JIS C 0051- 7.4.3	 *Pressurizing force : 5N (LGA terminal series) ; 5N(≤0603) ; 10N(>0603) *Test time : 10±1 sec 	No remarkable damage or removal of the termination.			
Bending test JIS C 0051- 7.4.1	The middle part of substrate shall be pressurized by means of the pressurizing rod at a rate of about 1 mm/s per second until the deflection becomes 1mm/s and then pressure shall be maintained for 5±1 sec. Measurement to be made after keeping at room temperature for 24±2 hours	No mechanical damage. Electrical specification shall satisfy the descriptions in electrical characteristics under the operational temperature range within -40 ~ 85°C.			

PSA 華新科技股份有限公司 WALSIN TECHNOLOGY CORPORATION

Approval sheet

Temperature cycle JIS C 0025	 30±3 minutes at -40°C±3°C, 10~15 minutes at room temperature, 30±3 minutes at +85°C±3°C, 10~15 minutes at room temperature, Total 100 continuous cycles Measurement to be made after keeping at room temperature for 24±2 hrs 	No mechanical damage. Electrical specification shall satisfy the descriptions in electrical characteristics under the operational temperature range within -40 ~ 85°C.
High temperature JIS C 0021 Humidity (steady conditions) JIS C 0022	 *Temperature : 85°C±2°C *Test duration : 1000+24/-0 hours Measurement to be made after keeping at room temperature for 24±2 hrs *Humidity : 90% to 95% R.H. *Temperature : 40±2°C *Time : 1000+24/-0 hrs. Measurement to be made after keeping at room temperature for 24±2 hrs % 500hrs measuring the first data then 1000hrs data 	No mechanical damage. Electrical specification shall satisfy the descriptions in electrical characteristics under the operational temperature range within -40 ~ 85°C. No mechanical damage. Electrical specification shall satisfy the descriptions in electrical characteristics under the operational temperature range within -40 ~ 85°C.
Low temperature JIS C 0020	*Temperature : -40°C±2°C *Test duration : 1000+24/-0 hours Measurement to be made after keeping at room temperature for 24±2 hrs	No mechanical damage. Electrical specification shall satisfy the descriptions in electrical characteristics under the operational temperature range within -40 ~ 85°C.



Typical examples of soldering processes that provide reliable joints without any damage are given in Fig 2,

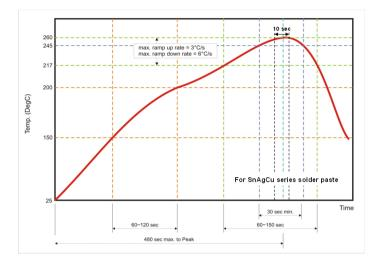
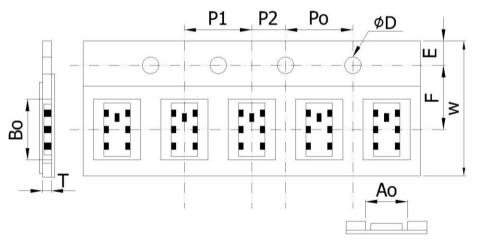


Fig 2. Infrared soldering profile

ORDERING CODE

RF	BLN	1608	3G3	W	0	Т
Walsin	Product	Dimension code	Central	Application	Specification	Packing
RF	Code	Per 2 digits of Length, Width,	Frequency	W: WiMax	Design Code	T: Reeled
device	BLN : Balun	Thickness :	3G6:3.3 GHz			
		e.g. :				
		160806=				
		Length 1.6 mm,				
		Width 0.8 mm,				
		Thickness 0.7 mm				

Minimum Ordering Quantity: 4000 pcs per reel. PACKAGING



Paper Tape specifications (unit :mm)

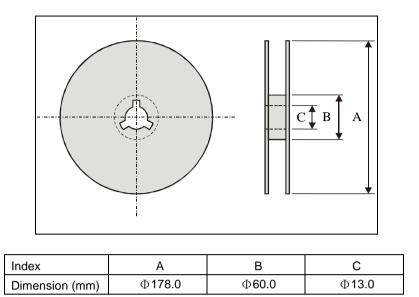
Index	Ao	Во	ΦD	Т	W
Dimension (mm)	0.975 ± 0.10	$\textbf{1.76} \pm \textbf{0.10}$	1.55 ± 0.05	$\textbf{0.75} \pm \textbf{0.10}$	8.00 ± 0.10
Index	E	F	Po	P1	P2
Dimension (mm)	1.75 ± 0.10	$\textbf{3.50} \pm \textbf{0.05}$	4.00 ± 0.10	4.00 ± 0.10	2.00 ± 0.05

華新科技股份有限公司

TECHNOLOGY CORPORATION



Reel dimensions



Taping Quantity: 4000 pieces per 7" reel

CAUTION OF HANDLING

Limitation of Applications

Please contact us before using our products for the applications listed below which require especially high reliability for the prevention of defects, which might directly cause damage to the third party's life, body or property.

- (1) Aircraft equipment
- (2) Aerospace equipment
- (3) Undersea equipment
- (4) Medical equipment
- (5) Disaster prevention / crime prevention equipment
- (6) Traffic signal equipment
- (7) Transportation equipment (vehicles, trains, ships, etc.)
- (8) Applications of similar complexity and /or reliability requirements to the applications listed in the above.

Storage condition

- (1) Products should be used in 6 months from the day of WALSIN outgoing inspectionStorage environment condition.
 - Products should be storage in the warehouse on the following conditions.
 - Temperature : +5 to +40°C
 - Humidity : 30 to 70% relative humidity
 - Don't keep products in corrosive gases such as sulfur. Chlorine gas or acid or it may cause oxidization of electrode, resulting in poor solderability.
 - Products should be storage on the palette for the prevention of the influence from humidity, dust and son on.
 - Products should be storage in the warehouse without heat shock, vibration, direct sunlight and so on.
 - Products should be storage under the airtight packaged condition.