

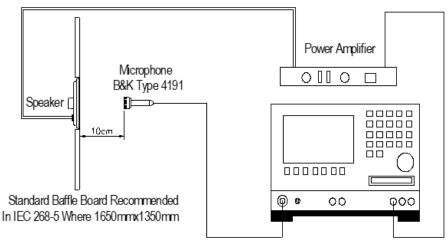
Data Sheet

### PRELIMINARY AS02508CO-4-R

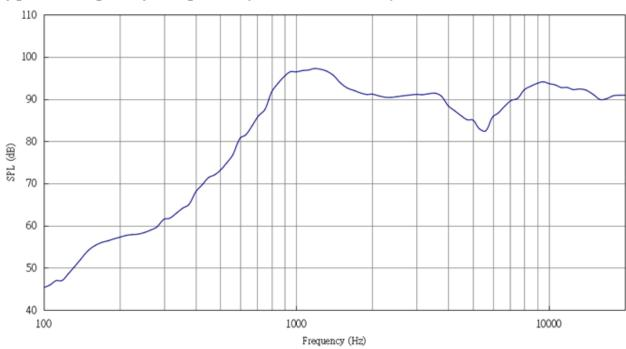
**Specifications** 

Parameters	Values	Units
Rated Input Power	1.0	Watts
Max Input Power	1.5	Watts
Impedance	8 ± 20%	Ohms
Output SPL 1.0W/10cm (AVG 0.8, 1.0, 1.2, 1.5 kHz)	95 ± 3	dB
Resonant Frequency	1100 ± 20%	Hz
Frequency Range	Fo ~ 20,000	Hz
THD (2kHz, 1.0W)	5% max	-
Frame Material	ABS	-
Magnet Material	NdFeB	-
Diaphragm Material	Cloth	-
Weight	2.5	Grams
Buzz, Rattle, etc.	Should not be audible at 2.83Vrms sine wave between (200 Hz ~ 5KHz)	-
Environmental Compliances	ROHS/REACH	-
Polarity	When a positive DC Current is applied to the voice coil terminal marked + or red, the diaphragm shall move forward	-
Storage Temperature	-40 ∼ +80	°C
Operating Temperature	-40 ~ +80	°C

# $Measurement\ Method\ {\it (Temperature: 23 \sim 25^{\circ}C; Humidity: 55\%; Power: 0.1W)}$



# Typical Frequency Response (2.83Vrms, 10cm)

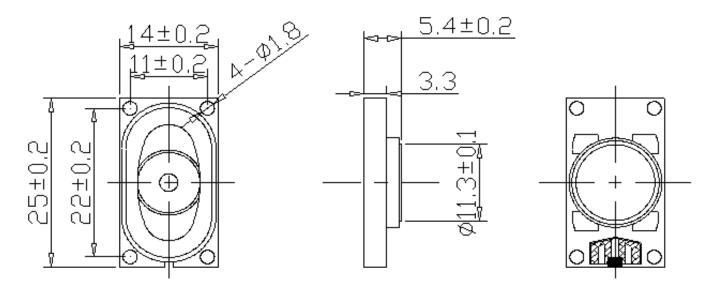


**Reliability Testing** 

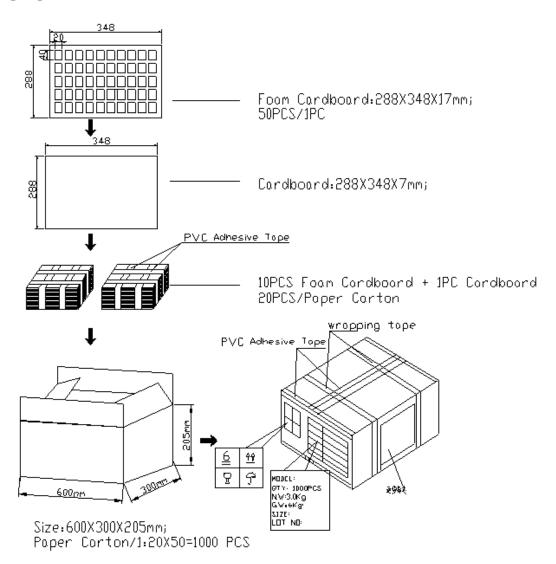
Type of Test	Test Specifications
High Temperature Test	96 hours at 80 ± 3°C and let rest at room temperature for 3 hours
Low Temperature Test	96 hours at -40 ± 3°C and let rest at room temperature for 3 hours
H. and Mr. of	96 hours at 40 ± 3°C with relative humidity at 90 ~ 95% and let rest at room temperature for 3 hours
Humidity Test	
Temperature Cycle Testing	Low temperature: -40°C±3°C, temperature: +80°C ± 3°C, 1 cycle: total 5 cycles and then keep 6 hours in room temperature
	Frequency:10~55~10Hz Oct/mm
	Amplitude:1.5mm
Vibration Test	X, Y, Z 3 direction.2 hours each, total 6 hours
Drop Test	Free drop one piece 100cm height to a 20mm thick board in x,y,z direction for one time each, total six times.
Load Test	Rated Power white noise is applied for 96 hours

After each test the change of SPL shall be within ±3 dB.

### **Dimensions**



## **Packaging**



This document contains data proprietary to PUI Audio Inc. Any use or reproduction, in any form, without prior written permission of PUI Audio Inc. is prohibited.

©2021, PUI Audio Inc.

**Specifications Revisions** 

Revision	Description	Date
A	Released from Engineering	11/18/2021

#### Note:

- 1. Unless otherwise specified:
  - A. All dimensions are in millimeters.
  - B. Default tolerances are  $\pm 0.5$ mm and angles are  $\pm 3^{\circ}$ .
- 2. Specifications subject to change or withdrawal without notice.