# **High Current & Voltage Cartridge Fuses**

Lead-free > 6x32mm Fuse > 527 Series









# **Agency Approvals**

Agency	Agency File Number	Ampere Range	
c <b>RL</b> °us	E10480	30 A to 50 A	

### **Electrical Characteristics**

% of Ampere Rating	Ampere Rating	Opening Time at 25°C
100%	30 A to 50 A	4 hours, Min.
135%	30 A to 40 A	60 minutes, Max.
200%	30 A to 50 A	120 seconds, Max.

# **Description**

Littelfuse 527 series fuse is specifically designed and tested to the circuit protection needs of compact auto electronics applications, which is 500 Vac rated with remarkable interrupting rating.

### **Features**

- RoHS compliant and Lead-free
- High Interrupt Rating

### **Benefits**

- Small size
- High voltage
- High current
- High breaking capacity

# **Applications**

On-Board Charger (OBC)

### **Additional Information**







Resources

Accessories

Samples

# **Electrical Specifications**

Ampere Rating	Ampere Amp Rating Code	Max Voltage Rating (V)	Interrupting Rating	Nominal Code Resistance (mOhm)	Nominal Melting I²t (A²sec)	Agency Approvals
			(AC/DC)			c <b>SU</b> °us
30	030.	500VAC	10KA@500VAC*	0.0028	700	Р
40	040.	500VAC	TUKA@500VAC"	0.0020	1090	Р
50	050.	305VAC	10KA@305VAC	0.0014	2460	Р

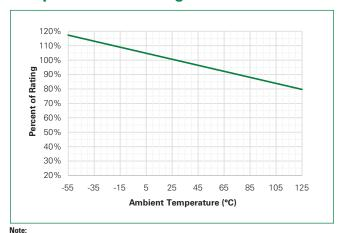
\* 10KA@500VDC also available for 30 A rating P = Pending

Unless otherwise stated, all specifications are referenced at room ambient temperature.

# **High Current & Voltage Cartridge Fuses**

Lead-free > 6x32mm Fuse > 527 Series

# **Temperature Re-rating Curve**

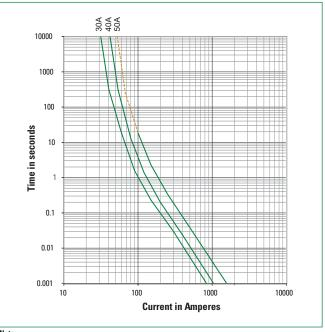


Rerating depicted in this curve is in addition to the standard derating of 25% for continuous operation.

### Product Characteristics

Product Characteristics			
Materials	Body: Glass fiber Cap: Ni plated copper alloy Terminal: Tin plated copper alloy		
Mechanical Shock	MIL-STD-202, Method 213, Test Condition I (100 G's peak for 6 milliseconds)		
Solderability	Reference MIL-STD-202 method 208		
Product Marking	Cap 1: Brand logo, current and voltage ratings Cap 2: Agency approval marks		
Resistance to Solder Heat	MIL-Std 202 Method 210 Test Condition B (10 sec at 260 °C)		
Operating Temperature	-55 °C to +125 °C		
Thermal Shock	MIL-STD-202G, Method 107G, Test condition B		
Vibration	MIL-STD-202G, Method 201A		
Moisture Resistance	MIL-STD-202G, Method 103B, Test condition A		
Salt Spray	MIL-STD-202G, Method 101E, Test condition B		

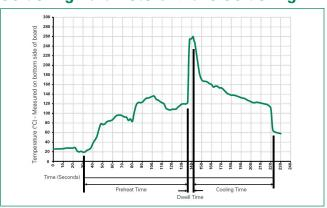
# **Average Time Current Curves**



#### Note:

For 50 A rating, it may not break current consistently when overload current is less than 200%  $\ln$  (represented by dotted portion of this Time Current Curve), as may be arc current continuously pass through fuse under this condition. Do not recommend to use conditions of below 200%  $\ln$  overload.

# **Soldering Parameters-Wave Soldering**



Wave Parameter	Lead-Free Recommendation
<b>Preheat:</b> (Depends on Flex Activation Temperature)	(Typical Industry Recommendation)
Temperature Minimum	100 °C
Temperature Maximum	150 °C
Preheat Time	60-180 seconds
Solder Pot Temperature	260 °C Maximum
Solder Dwell Time	2–5 seconds

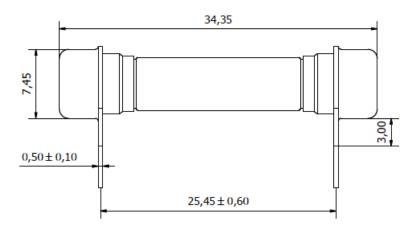
Recommended Hand-Solder Parameters:

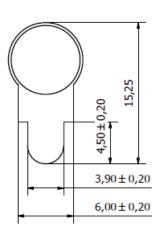
Solder Iron Temperature: 350  $^{\rm o}{\rm C}$  +/- 5  $^{\rm o}{\rm C}$  Heating Time: 5 seconds max.

Note: These devices are not recommended for IR or Convection Reflow process.

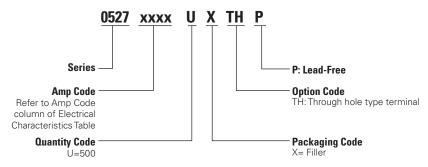
# High Current & Voltage Cartridge Fuses Lead-free > 6x32mm Fuse > 527 Series

## **Dimensions**





# **Part Numbering System**



# **Packaging**

Packaging Option	Packaging Specification	Quantity	Quantity & Packaging Code	Reel Size
527 Through hole terminal				
Tray	NA	500	NA	NA

**Disclaimer Notice** - Information furnished is believed to be accurate and reliable. However, users should independently evaluate the suitability of and test each product selected for their own applications. Littelfuse products are not designed for, and may not be used in, all applications. Read complete Disclaimer Notice at <a href="http://www.littelfuse.com/disclaimer-electronics">http://www.littelfuse.com/disclaimer-electronics</a>.

