Cree® XLamp® CXA1850 LED



PRODUCT DESCRIPTION

The XLamp[®] CXA1850 LED expands Cree's family of High Density (HD) LED arrays, featuring a 12-mm optical source and enabling lighting manufacturers to create a new generation of products that delivers the same intensity and light quality as 70-W ceramic metal halide (CMH) at up to 50 percent lower power. The new HD class of CXA arrays provides unrivaled lumen density that can reduce system cost for the next generation of LED spotlights.

The CX Family LED Design Guide

provides basic information on the requirements to use the CXA1850 LED successfully in luminaire designs.

FEATURES

- Available in 4-step, 3-step and 2-step EasyWhite[®] bins at 2700 K, 3000 K, 3500 K, 4000 K & 5000 K CCT and 4-step EasyWhite bins at 5700 K & 6500 K CCT
- Available in ANSI white bins at 4000 K, 5000 K, 5700 K and 6500 K CCT
- Available in 70-, 80- and 93-minimum CRI options
- Forward voltage option: 36-V class
- 85 °C binning and characterization
- Maximum drive current: 2100 mA
- 115° viewing angle, uniform chromaticity profile
- Top-side solder connections
- Thermocouple attach point
- NEMA SSL-3 2011 standard flux bins
- RoHS and REACh compliant
- UL[®] recognized component (E349212)

TABLE OF CONTENTS

Characteristics	2
Operating Limits	2
Flux Characteristics, EasyWhite® Order	
Codes and Bins	3
Flux Characteristics, ANSI White Order	
Codes and Bins	5
Relative Spectral Power Distribution	6
Electrical Characteristics	6
Relative Luminous Flux	7
Typical Spatial Distribution	8
Performance Groups - Brightness	8
Performance Groups - Chromaticity	9
Cree EasyWhite® Bins Plotted on the CIE	<u>:</u>
1931 Color Space	12
Cree ANSI White Bins Plotted on the CIE	
1931 Color Space	12
Bin and Order Code Formats	13
Mechanical Dimensions	13
Thermal Design	14
Notes	15
Packaging	16



CHARACTERISTICS

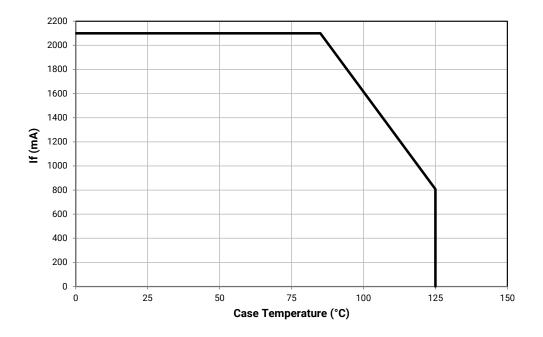
Characteristics	Unit	Minimum	Typical	Maximum
Viewing angle (FWHM)	degrees		115	
ESD withstand voltage (HBM per Mil-Std-883D)	V			8000
DC forward current	mA			2100*
Reverse current	mA			0.1
Forward voltage (@ 1400 mA, T_j = 85 °C)	V		35	
Forward voltage (@ 1400 mA, $T_j = 25 \text{ °C}$)	V			42

* Refer to the Operating Limits section.

OPERATING LIMITS

The maximum current rating of the CXA1850 depends on the case temperature (Tc) when the LED has reached thermal equilibrium under steady-state operation. The graph shown below assumes that the system design employs good thermal management (thermal interface material and heat sink) and may vary when poor thermal management is employed. Please refer to the Mechanical Dimensions section on page 13 for the location of the Tc measurement point.

Another important factor in good thermal management is the temperature of the Light Emitting Surface (LES). Cree recommends a maximum LES temperature of 135 °C to ensure optimal LED lifetime. Please refer to the Thermal Design section on page 14 for more information on LES temperature measurement.





FLUX CHARACTERISTICS, EASYWHITE® ORDER CODES AND BINS (I_F = 1400 mA, T_J = 85 °C)

The following table provides order codes for XLamp CXA1850 LEDs. For a complete description of the order code nomenclature, please see the Bin and Order Code Formats section (page 13).

Nominal	С	RI	Minin	num Lumino	ous Flux		2-Step		3-Step		4-Step
CCT	Min	Тур	Group	Flux (lm) @ 85 °C	Flux (lm) @ 25 °C*	Group	Order Code	Group	Order Code	Group	Order Code
			W2	4860	5593						CXA1850-0000- 000N00W265F
	70	75	W4	5225	6014					65F	CXA1850-0000- 000N00W465F
6500 K			X2	5590	6434						CXA1850-0000- 000N00X265F
	80		W2	4860	5593					65F	CXA1850-0000- 000N0HW265F
	80		W4	5225	6014					031	CXA1850-0000- 000N0HW465F
			W2	4860	5593						CXA1850-0000- 000N00W257F
	70	75	W4	5225	6014					57F	CXA1850-0000- 000N00W457F
5700 K			X2	5590	6434						CXA1850-0000- 000N00X257F
	80		W2	4860	5593					57F	CXA1850-0000- 000N0HW257F
	80		W4	5225	6014					571	CXA1850-0000- 000N0HW457F
			W2	4860	5593		CXA1850-0000- 000N00W250H				CXA1850-0000- 000N00W250F
	70	75	W4	5225	6014	50H	CXA1850-0000- 000N00W450H			50F	CXA1850-0000- 000N00W450F
5000 K			X2	5590	6434		CXA1850-0000- 000N00X250H				CXA1850-0000- 000N00X250F
	80		W2	4860	5593	50H	CXA1850-0000- 000N0HW250H	50G	CXA1850-0000- 000N0HW250G	50F	CXA1850-0000- 000N0HW250F
	80		W4	5225	6014	5011	CXA1850-0000- 000N0HW450H	500	CXA1850-0000- 000N0HW450G	501	CXA1850-0000- 000N0HW450F
			W2	4860	5593		CXA1850-0000- 000N00W240H				CXA1850-0000- 000N00W240F
	70	75	W4	5225	6014	40H	CXA1850-0000- 000N00W440H			40F	CXA1850-0000- 000N00W440F
4000 K			X2	5590	6434		CXA1850-0000- 000N00X240H				CXA1850-0000- 000N00X240F
	80		V4	4545	5231	40H	CXA1850-0000- 000N0HV440H	40G	CXA1850-0000- 000N0HV440G	40F	CXA1850-0000- 000N0HV440F
	00		W2	4860	5593	400	CXA1850-0000- 000N0HW240H	400	CXA1850-0000- 000N0HW240G	405	CXA1850-0000- 000N0HW240F

Notes

Cree maintains a tolerance of ±7% on flux and power measurements, ±0.005 on chromaticity (CCx, CCy) measurements and a tolerance of ±2 on CRI measurements. See the Measurements section (page 15).

• Cree XLamp CXA1850 LED order codes specify only a minimum flux bin and not a maximum. Cree may ship reels in flux bins higher than the minimum specified by the order code without advance notice. Shipments will always adhere to the chromaticity bin restrictions specified by the order code.

* Flux values @ 25 °C are calculated and for reference only.

Nominal	С	RI	Minin	num Lumino	ous Flux		2-Step	3-Step			4-Step										
CCT	Min	Тур	Group	Flux (lm) @ 85 °C	Flux (lm) @ 25 °C*	Group	Order Code	Group	Order Code	Group	Order Code										
			V2	4230	4868		CXA1850-0000- 000N00V235H			CXA1850-0000- 000N00V235G		CXA1850-0000- 000N00V235F									
	80		V4	4545	5231	35H	CXA1850-0000- 000N00V435H	35G	CXA1850-0000- 000N00V435G	35F	CXA1850-0000- 000N00V435F										
3500 K			W2	4860	5593		CXA1850-0000- 000N00W235H		CXA1850-0000- 000N00W235G		CXA1850-0000- 000N00W235F										
	93	95	T2	3200	3683	35H	CXA1850-0000- 000N0YT235H	35G	CXA1850-0000- 000N0YT235G	35F	CXA1850-0000- 000N0YT235F										
	93	90	Τ4	3440	3959	300	CXA1850-0000- 000N0YT435H	35G	CXA1850-0000- 000N0YT435G	30F	CXA1850-0000- 000N0YT435F										
	80		V2	4230	4868	30H	CXA1850-0000- 000N00V230H	30G	CXA1850-0000- 000N00V230G	30F	CXA1850-0000- 000N00V230F										
3000 K	00		V4	4545	5231	3011	CXA1850-0000- 000N00V430H	300	CXA1850-0000- 000N00V430G	301	CXA1850-0000- 000N00V430F										
3000 K	93	95	T2	3200	3683	30H	CXA1850-0000- 000N0YT230H	30G	CXA1850-0000- 000N0YT230G	30F	CXA1850-0000- 000N0YT230F										
	93	90	Τ4	3440	3959	300	CXA1850-0000- 000N0YT430H	306	CXA1850-0000- 000N0YT430G	SUF	CXA1850-0000- 000N0YT430F										
													U4	3955	4354		CXA1850-0000- 000N00U427H		CXA1850-0000- 000N00U427G		CXA1850-0000- 000N00U427F
	80		V2	4230	4868	27H	CXA1850-0000- 000N00V227H	27G	CXA1850-0000- 000N00V227G	27F	CXA1850-0000- 000N00V227F										
2700 K			V4	4545	5231		CXA1850-0000- 000N00V427H		CXA1850-0000- 000N00V427G		CXA1850-0000- 000N00V427F										
	93	95	S4	2990	3291	27H	CXA1850-0000- 000N0YS427H	27G	CXA1850-0000- 000N0YS427G	27F	CXA1850-0000- 000N0YS427F										
	90	90	T2	3200	3683	2/11	CXA1850-0000- 000N0YT227H	276	CXA1850-0000- 000N0YT227G	271	CXA1850-0000- 000N0YT227F										

FLUX CHARACTERISTICS, EASYWHITE[®] ORDER CODES AND BINS (I_F = 1400 mA, T₁ = 85 °C) - CONTINUED

Notes

- Cree maintains a tolerance of ±7% on flux and power measurements, ±0.005 on chromaticity (CCx, CCy) measurements and a tolerance of ±2 on CRI measurements. See the Measurements section (page 15).
- Cree XLamp CXA1850 LED order codes specify only a minimum flux bin and not a maximum. Cree may ship reels in flux bins higher than the minimum specified by the order code without advance notice. Shipments will always adhere to the chromaticity bin restrictions specified by the order code.
- * Flux values @ 25 °C are calculated and for reference only.



FLUX CHARACTERISTICS, ANSI WHITE ORDER CODES AND BINS (I_F = 1400 mA, T_J = 85 °C)

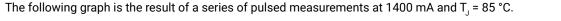
The following table provides order codes for XLamp CXA1850 LEDs. For a complete description of the order code nomenclature, see the Bin and Order Code Formats section (page 13).

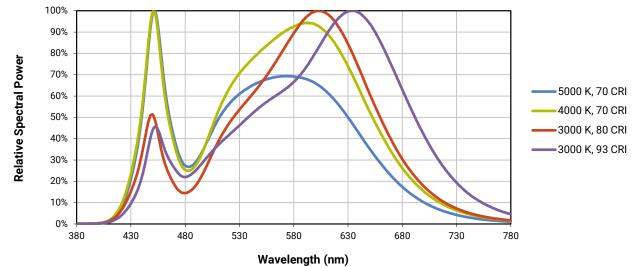
Nominal	CRI		Min	imum Luminous	Flux		
CCT	Min	Тур	Group	Flux (lm) @ 85 °C	Flux (lm) @ 25 °C*	Chromaticity Regions	Order Code
			W2	4860	5593		CXA1850-0000-000N00W20E1
	70	75	W4	5225	6014	1A0, 1B0, 1C0, 1D0, 65F	CXA1850-0000-000N00W40E1
6500 K			X2	5590	6434		CXA1850-0000-000N00X20E1
	80		W2	4860	5593	1A0. 1B0. 1C0. 1D0. 65F	CXA1850-0000-000N0HW20E1
	80		W4	5225	6014	TAU, TBU, TCU, TDU, 65F	CXA1850-0000-000N0HW40E1
			W2	4860	5593		CXA1850-0000-000N00W20E2
	70	75	W4	5225	6014	2A0, 2B0, 2C0, 2D0, 57F	CXA1850-0000-000N00W40E2
5700 K			X2	5590	6434		CXA1850-0000-000N00X20E2
	80		W2	4860	5593		CXA1850-0000-000N0HW20E2
	80		W4	5225	6014	2A0, 2B0, 2C0, 2D0, 57F	CXA1850-0000-000N0HW40E2
			W2	4860	5593		CXA1850-0000-000N00W20E3
	70	75	W4	5225	6014	3A0, 3B0, 3C0, 3D0, 50F	CXA1850-0000-000N00W40E3
5000 K			X2	5590	6434		CXA1850-0000-000N00X20E3
	80		W2	4860	5593		CXA1850-0000-000N0HW20E3
	80		W4	5225	6014	3A0, 3B0, 3C0, 3D0, 50F	CXA1850-0000-000N0HW40E3
			W2	4860	5593		CXA1850-0000-000N00W20E5
4000 K	70	75	W4	5225	6014	5A0, 5B0, 5C0, 5D0, 40F	CXA1850-0000-000N00W40E5
			X2	5590	6434		CXA1850-0000-000N00X20E5

Notes

- Cree maintains a tolerance of ±7% on flux and power measurements, ±0.005 on chromaticity (CCx, CCy) measurements and a tolerance of ±2 on CRI measurements. See the Measurements section (page 15).
- Cree XLamp CXA1850 LED order codes specify only a minimum flux bin and not a maximum. Cree may ship reels in flux bins higher than the minimum specified by the order code without advance notice. Shipments will always adhere to the chromaticity bin restrictions specified by the order code.
- * Flux values @ 25 °C are calculated and for reference only.

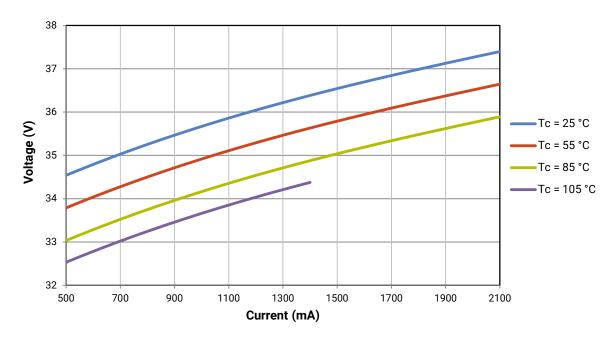
RELATIVE SPECTRAL POWER DISTRIBUTION





ELECTRICAL CHARACTERISTICS

The following graph is the result of a series of steady-state measurements.



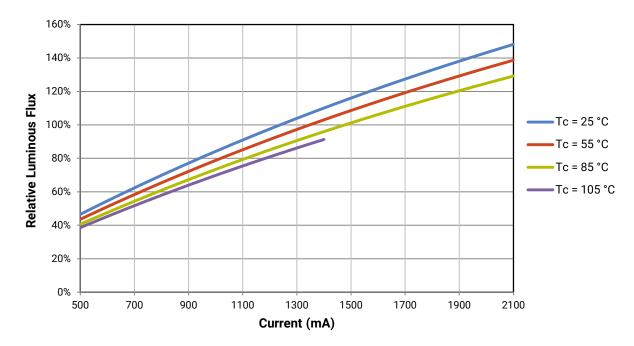


RELATIVE LUMINOUS FLUX

The relative luminous flux values provided below are the ratio of:

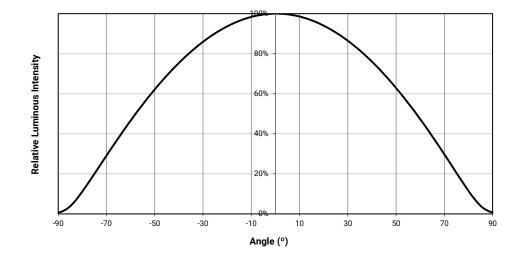
- · Measurements of CXA1850 at steady-state operation at the given conditions, divided by
- Flux measured during binning, which is a pulsed measurement at 1400 mA at T_J = 85 °C.

For example, at steady-state operation of Tc = 55 °C, $I_F = 1700$ mA, the relative luminous flux ratio is 120% in the chart below. A CXA1850 LED that measures 5590 Im during binning will deliver 6708 Im (5590 * 1.2) at steady-state operation of Tc = 55 °C, $I_F = 1700$ mA.





TYPICAL SPATIAL DISTRIBUTION



PERFORMANCE GROUPS - BRIGHTNESS (I_F = 1400 mA, T_J = 85 °C)

XLamp CXA1850 LEDs are tested for luminous flux and placed into one of the following bins.

Group Code	Minimum Luminous Flux	Maximum Luminous Flux
S4	2990	3200
T2	3200	3440
Τ4	3440	3680
U2	3680	3955
U4	3955	4230
V2	4230	4545
V4	4545	4860
W2	4860	5225
W4	5225	5590
X2	5590	6010
X4	6010	6430



PERFORMANCE GROUPS - CHROMATICITY (T_J = 85 °C)

XLamp CXA1850 LEDs are tested for chromaticity and placed into one of the regions defined by the following bounding coordinates.

EasyWhite Color Temperatures – 2-Step							
Code	ССТ	x	у				
		0.3429	0.3507				
50H	5000 K	0.3434	0.3571				
JUH	2000 K	0.3475	0.3604				
		0.3469	0.3539				
		0.3784	0.3741				
40H	4000 K	0.3804	0.3818				
4011	4000 K	0.3867	0.3857				
		0.3844	0.3778				
		0.4030	0.3857				
35H	0500 //	0.4061	0.3941				
300	3500 K	0.4132	0.3976				
		0.4099	0.3890				
		0.4291	0.3973				
30H	3000 K	0.4333	0.4062				
30H	3000 K	0.4395	0.4084				
		0.4351	0.3994				
		0.4528	0.4046				
27H	2700 K	0.4578	0.4138				
2/Π	2700 K	0.4638	0.4152				
		0.4586	0.4060				

	EasyWhite Color Temperatures – 3-Step Ellipse										
Bin Code	сст	Center Point		Major Axis	Minor Axis	Rotation Angle					
Bin Code	CUI	x	у	а	b	(°)					
50G	5000 K	0.3447	0.3553	0.00840	0.00312	65.0					
40G	4000 K	0.3818	0.3797	0.00939	0.00402	53.7					
35G	3500 K	0.4073	0.3917	0.00927	0.00414	54.0					
30G	3000 K	0.4338	0.4030	0.00834	0.00408	53.2					
27G	2700 K	0.4577	0.4099	0.00834	0.00420	48.5					



PERFORMANCE GROUPS - CHROMATICITY (T_J = 85 °C) - CONTINUED

Ecov									
EasyWhite Color Temperatures – 4-Step									
Code	ССТ	x	у						
		0.3097	0.3196						
65F	6500 K	0.3079	0.3297						
036	0000 K	0.3164	0.3382						
		0.3176	0.3275						
		0.3253	0.3325						
57F	5700 K	0.3249	0.3439						
376	3700 K	0.3331	0.3514						
		0.3330	0.3393						
		0.3407	0.3459						
50F	5000 K	0.3415	0.3586						
JUF	5000 K	0.3499	0.3654						
		0.3484	0.3521						
		0.3744	0.3685						
40F	1000 //	0.3782	0.3837						
40F	4000 K	0.3912	0.3917						
		0.3863	0.3758						
		0.3981	0.3800						
35F	3500 K	0.4040	0.3966						
30F	3200 K	0.4186	0.4037						
		0.4116	0.3865						
		0.4242	0.3919						
30F	3000 K	0.4322	0.4096						
30F	3000 K	0.4449	0.4141						
		0.4359	0.3960						
		0.4475	0.3994						
27F	2700 K	0.4573	0.4178						
2/Г	2700 K	0.4695	0.4207						
		0.4589	0.4021						



PERFORMANCE GROUPS - CHROMATICIT (T_J = 85 °C) - **CONTINUED**

ANSI White Bins								
Code	ССТ	Bin Code	x	у				
			0.3048	0.3207				
		1A0	0.3130	0.3290				
		TAU	0.3144	0.3186				
			0.3068	0.3113				
			0.3028	0.3304				
		1B0	0.3115	0.3391				
		100	0.3130	0.3290				
0E1	6500 V		0.3048	0.3207				
UET	6500 K		0.3115	0.3391				
		1C0	0.3205	0.3481				
		100	0.3213	0.3373				
			0.3130	0.3290				
			0.3130	0.3290				
		1D0	0.3213	0.3373				
		100	0.3221	0.3261				
			0.3144	0.3186				

		240	0.3290	0.3300							
			0.3222	0.3243							
			0.3207	0.3462							
		0.00	0.3290	0.3538							
		2B0	0.3290	0.3417							
050	5700 K		0.3215	0.3350							
0E2	5700 K		0.3290	0.3538							
		2C0	0.3376	0.3616							
		200	0.3371	0.3490							
			0.3290	0.3417							
			0.3290	0.3417							
		2D0	0.3371	0.3490							
		200	0.3366	0.3369							
			0.3290	0.3300							
	AN	ISI White Bi	ns								
Code	AN CCT	ISI White Bi Bin Code	ns x	у							
Code	1	Bin		у .3578							
Code	1	Bin Code	x								
Code	1	Bin	x .3670	.3578							
Code	1	Bin Code	x .3670 .3702	.3578 .3722							
Code	1	Bin Code	x .3670 .3702 .3825	.3578 .3722 .3798							
Code	1	Bin Code 5A0	x .3670 .3702 .3825 .3783	.3578 .3722 .3798 .3646							
Code	1	Bin Code	x .3670 .3702 .3825 .3783 .3783	.3578 .3722 .3798 .3646 .3722							
	ССТ	Bin Code 5A0	x .3670 .3702 .3825 .3783 .3702 .3736	.3578 .3722 .3798 .3646 .3722 .3874							
Code 0E5	1	Bin Code 5A0	x .3670 .3702 .3825 .3783 .3702 .3736 .3869	.3578 .3722 .3798 .3646 .3722 .3874 .3958							
	ССТ	Bin Code 5A0 5B0	x .3670 .3702 .3825 .3783 .3702 .3736 .3869 .3825	.3578 .3722 .3798 .3646 .3722 .3874 .3958 .3798							
	ССТ	Bin Code 5A0	x .3670 .3702 .3825 .3783 .3702 .3736 .3869 .3825 .3825	.3578 .3722 .3798 .3646 .3722 .3874 .3958 .3798 .3798							
	ССТ	Bin Code 5A0 5B0	x .3670 .3702 .3825 .3783 .3702 .3736 .3869 .3825 .3825 .3825 .3869	.3578 .3722 .3798 .3646 .3722 .3874 .3958 .3798 .3798 .3798							

.3783

.3825

.3950

.3898

5D0

.3646

.3798

.3875

.3716

ANSI White Bins Bin Code

2A0

х

0.3215

0.3290

у

0.3350

0.3417

Code

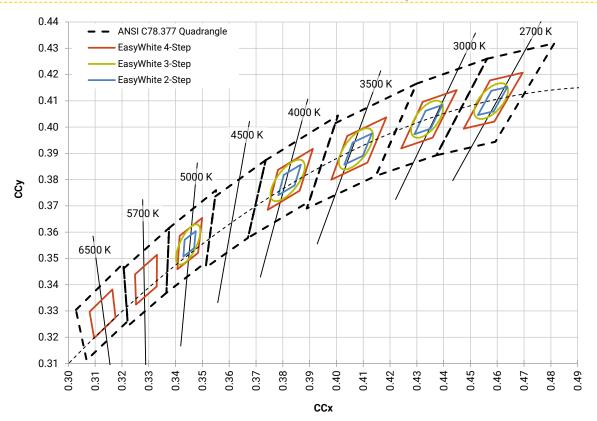
ССТ

	ANSI White Bins									
Code	ССТ	Bin Code	x	у						
			.3371	.3490						
		3A0	.3451	.3554						
		3AU	.3440	.3427						
			.3366	.3369						
			.3376	.3616						
	5000 K	3B0	.3463	.3687						
			.3451	.3554						
0E3		5000 K		.3371	.3490					
UE3		3C0	.3463	.3687						
			.3551	.3760						
		300	.3533	.3620						
			.3451	.3554						
			.3451	.3554						
		3D0	.3533	.3620						
		300	.3515	.3487						
			.3440	.3427						

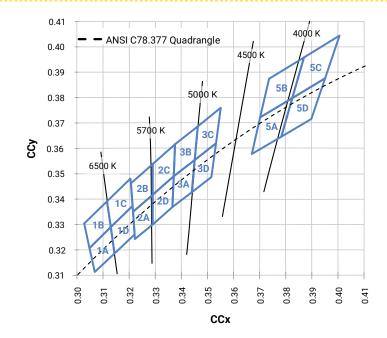
XLAMP[®] CXA1850 LED



CREE EASYWHITE® BINS PLOTTED ON THE CIE 1931 COLOR SPACE (T, = 85 °C)



CREE ANSI WHITE BINS PLOTTED ON THE CIE 1931 COLOR SPACE (T_j = 85 °C)

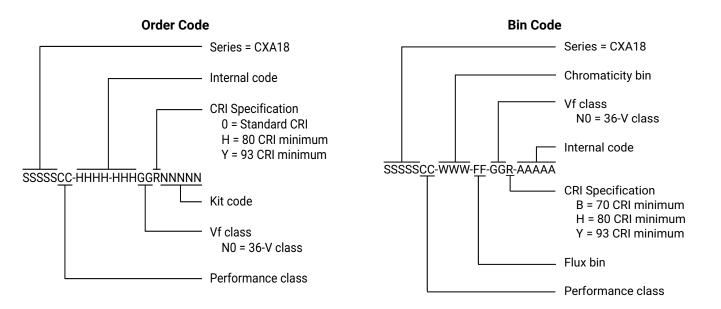


Copyright © 2014-2017 Cree, Inc. All rights reserved. The information in this document is subject to change without notice. Cree®, XLamp® and EasyWhite® are registered trademarks and the Cree logo is a trademark of Cree, Inc. UL® and the UR logo are registered trademarks of UL LLC.

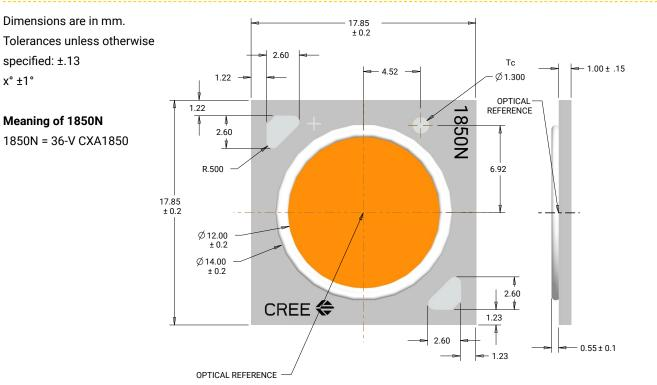
CREE 🚖

BIN AND ORDER CODE FORMATS

Bin codes and order codes are configured as follows:



MECHANICAL DIMENSIONS



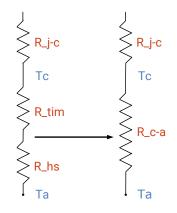
THERMAL DESIGN

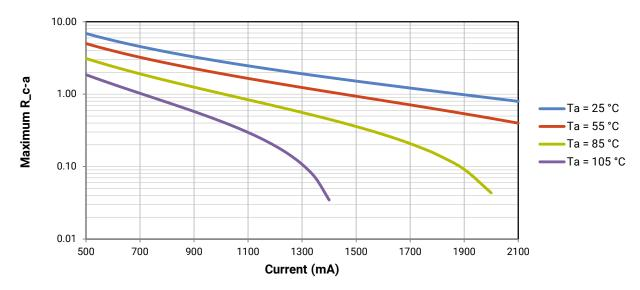
The CXA family of LED arrays can include over a hundred different LED die inside one package, and thus over a hundred different junction temperatures (T_j). Cree has intentionally removed junction-temperature-based operating limits and replaced the commonplace maximum T_j calculations with maximum ratings based on forward current (I_F) and case temperature (Tc). No additional calculations are required to ensure that the CXA LED is being operated within its designed limits. LES temperature measurement provides additional verification of good thermal design. Please refer to page 2 for the Operating Limit specifications.

There is no need to calculate for T_J inside the package, as the thermal management design process, specifically from T_{sp} to ambient (T_a) , remains identical to any other LED component. For more information on thermal management of Cree XLamp LEDs, please refer to the Thermal Management application note. For CXA soldering recommendations and more information on thermal interface materials (TIM), LES temperature measurement, and connection methods, please refer to the Cree XLamp CX Family LEDs soldering and handling document. The CX Family LED Design Guide provides basic information on the requirements to use Cree XLamp CXA LEDs successfully in luminaire designs.

To keep the CXA1850 LED at or below the maximum rated Tc, the case to ambient temperature thermal resistance (R_c-a) must be at or below the maximum R_c-a value shown on the following graph, depending on the operating environment. The y-axis in the graph is a base 10 logarithmic scale.

As the figure at right shows, the R_c-a value is the sum of the thermal resistance of the TIM (R_tim) plus the thermal resistance of the heat sink (R_hs).





NOTES

Measurements

The luminous flux, radiant power, chromaticity, forward voltage and CRI measurements in this document are binning specifications only and solely represent product measurements as of the date of shipment. These measurements will change over time based on a number of factors that are not within Cree's control and are not intended or provided as operational specifications for the products. Calculated values are provided for informational purposes only and are not intended or provided as specifications.

Pre-Release Qualification Testing

Please read the LED Reliability Overview for details of the qualification process Cree applies to ensure long-term reliability for XLamp LEDs and details of Cree's pre-release qualification testing for XLamp LEDs.

Lumen Maintenance

Cree now uses standardized IES LM-80-08 and TM-21-11 methods for collecting long-term data and extrapolating LED lumen maintenance. For information on the specific LM-80 data sets available for this LED, refer to the public LM-80 results document.

Please read the Long-Term Lumen Maintenance application note for more details on Cree's lumen maintenance testing and forecasting. Please read the Thermal Management application note for details on how thermal design, ambient temperature, and drive current affect the LED junction temperature.

RoHS Compliance

The levels of RoHS restricted materials in this product are below the maximum concentration values (also referred to as the threshold limits) permitted for such substances, or are used in an exempted application, in accordance with EU Directive 2011/65/EC (RoHS2), as implemented January 2, 2013. RoHS Declarations for this product can be obtained from your Cree representative or from the Product Ecology section of the Cree website.

REACh Compliance

REACh substances of very high concern (SVHCs) information is available for this product. Since the European Chemical Agency (ECHA) has published notice of their intent to frequently revise the SVHC listing for the foreseeable future, please contact a Cree representative to insure you get the most up-to-date REACh Declaration. REACh banned substance information (REACh Article 67) is also available upon request.

UL® Recognized Component

This product meets the requirements to be considered a UL Recognized Component with Level 4 enclosure consideration. The LED package or a portion thereof has been investigated as a fire and electrical enclosure per ANSI/UL 8750.

Vision Advisory

WARNING: Do not look at an exposed lamp in operation. Eye injury can result. For more information about LEDs and eye safety, please refer to the LED Eye Safety application note.

CREE 🔶

PACKAGING

Cree CXA1850 LEDs are packaged in trays of 20. Two trays are sealed in an anti-static bag and placed inside a carton, for a total of 40 LEDs per carton. Each carton contains 40 LEDs from the same performance bin.

