CoreHW

Technical Data

FEATURES

- Bluetooth[®] Low Energy 5.1 AoA (Angle-of-Arrival) demonstration system
- Operating frequency range: 2400-2483 MHz
- CoreHW Gen1 AoA locators
 - CoreHW Gen2 PCB4 AoA antenna array board with eight dual polarized patch antenna elements
 - CoreHW CHW1010 SP16T Bluetooth AoA/AoD antenna switch
 - nRF52833 Development Kit PCB for CoreHW1010 antenna switch control and I/Q-sampling
 - Locator assembly dimensions 176mm x 176mm x 67mm (210mm including mounting brackets)
- Windows PC SW for angle and position measurements developed for demo purposes
- GUI for configurability and tag tracking demonstration
- total demo system weight 4.3kg

APPLICATIONS

- · Bluetooth 5.1 Angle-of-Arrival, radio direction finding
- · Bluetooth indoor positioning systems



CHW1010-EVKN1-1.0

CONTENT

- Four CoreHW Gen1 locators
- Two nRF52833 DK boards used as tags
- USB hub and 6 x 10m USB extension cables
- 4 x micro USB to USB-A cables for locators (2m)
- 2 x micro USB to USB-A cables for tags (0.5m)
- Cable ties for securing and arranging strain relief for micro USB cables
- USB stick which includes PC SW, Demo System User Guide and PC SW guide (AoA_Matlab_Demo_Guide)

GENERAL DESCRIPTION

CoreHW Gen1 AoA Demo is a Bluetooth AoA development kit system intended for indoor positioning system providers.

CoreHW Gen1 Angle-of-arrival (AoA) Demo System for the CoreHW SP16T AoA/AoD antenna switch provides a hardware environment for demonstration and testing of BT5.1 AoA functionality together with an integrated BLE chip. The demo system is not developed for production usage and PC SW does not support all features needed for mitigation of e.g. interferences and multi-path reflections. The system can be used for laboratory tests and for initial testing in real use case scenarios. It provides support to locator product development and development of final endto-end RTLS solutions. The AoA demo system contains four CoreHW Gen1 locators and two tags. CoreHW firmware is used in the tags and locators to enable AoA measurement. USB Interface is used to connect locators to Windows PC which has position engine SW with user interface (GUI).

www.corehw.com



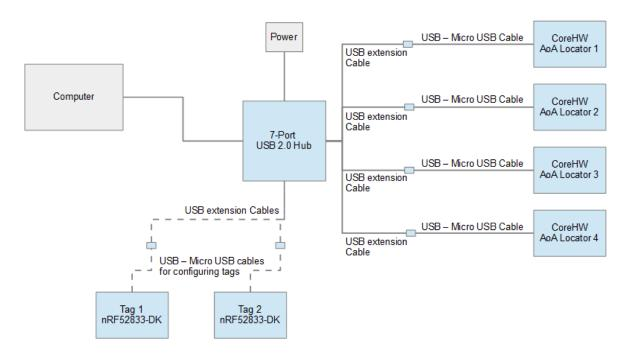
Information furnished by CoreHW is believed to be accurate and reliable. However, no responsibility is assumed by CoreHW for its use, nor for any infringements of patents or other rights of third parties that may result from its use. Specifications subject to change without notice. No license is granted by implication or otherwise under any patent or patent rights of CoreHW. Trademarks and registered trademarks are the property of their respective owners.



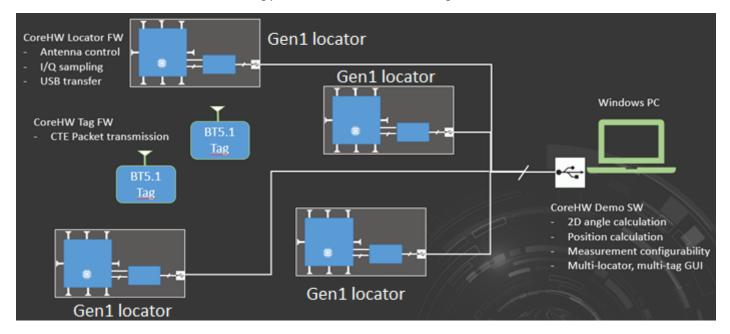
Technical Data

CHW1010-EVKN1-1.0

Gen1 AoA Demo System Block Diagram



Gen1 locators can be installed e.g. on ceiling (mounting on floor, wall, 45 degrees from floor and 45 degrees from ceiling are also supported) of a room and connected via USB to Windows 10 PC running proprietary CoreHW AoA Demo software. PC Demo software can be used to demonstrate AoA Tag position estimation based on Angle-of-Arrival data.



2



Information furnished by CoreHW is believed to be accurate and reliable. However, no responsibility is assumed by CoreHW for its use, nor for any infringements of patents or other rights of third parties that may result from its use. Specifications subject to change without notice. No license is grarated by implication or otherwise under any patent or patent rights of CoreHW. Trademarks and registered trademarks are the property of their respective owners.

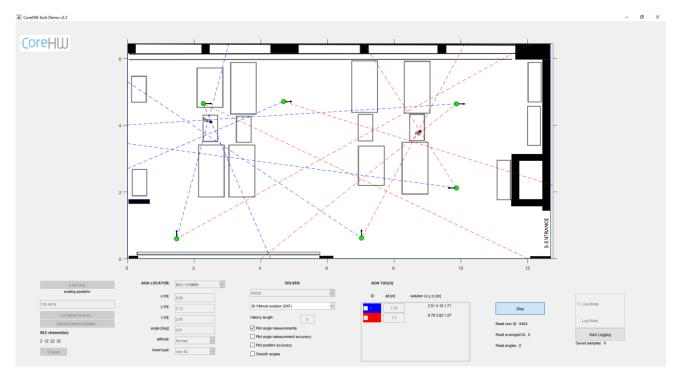


Gen1 AoA Demo System Product Brief V1.1

Technical Data

CHW1010-EVKN1-1.0

CoreHW AoA Demo PC Software GUI:



Gen1 Locator

Simplified block diagram of Gen1 locator:

	Gen2 Antenna Board CoreHW		CoreHW Locator FW - Antenna control - I/Q sampling - USB transfer	
	CHW-SP16T switch	RF GPIOs	nRF52833 DK Board	/ <mark>•<</mark> -

3

CoreHW

Information furnished by CoreHW is believed to be accurate and reliable. However, no responsibility is assumed by CoreHW for its use, nor for any infringements of patents or other rights of third parties that may result from its use. Specifications subject to change without notice. No licresse is granted by implication or otherwise under any patent or patent rights of CoreHW. Trademarks and registered trademarks are the property of their respective owners.



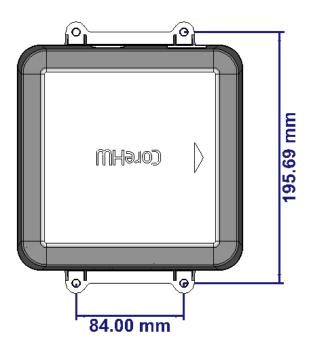
Gen1 AoA Demo System Product Brief V1.1

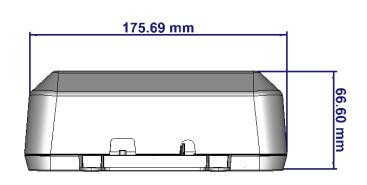
Technical Data

CHW1010-EVKN1-1.0

Gen1 Locator Dimensions

5.6mm mounting holes for 5mm screws







Information furnished by CoreHW is believed to be accurate and reliable. However, no responsibility is assumed by CoreHW for its use, nor for any infringements of patents or other rights of third parties that may result from its use. Specifications subject to change without notice. No license is granted by implication or otherwise under any patent or patent rights of CoreHW. Trademarks and registered trademarks are the property of their respective owners.



CHW1010-EVKN1-1.0

Technical Data

CONTACT DETAILS

Sales

sales@corehw.com

Technical support

product.support@corehw.com

CoreHW Oy Visiokatu 1 33720 Tampere Finland

www.corehw.com

Disclaimer

The contents of this document are subject to change without prior notice. CoreHW makes no representation or warranty of any nature whatsoever (neither expressed nor implied) with respect to the matters addressed in this document, including but not limited to warranties of merchantability or fitness for a particular purpose, interpretability or interoperability or, against infringement of third party intellectual property rights, and in no event shall CoreHW be liable to any party for any direct, indirect, incidental and or consequential damages and or loss whatsoever (including but not limited to monetary losses or loss of data), that might arise from the use of this document or the information in it. **© Copyright CoreHW. All rights reserved.**



Information furnished by CoreHW is believed to be accurate and reliable. However, no responsibility is assumed by CoreHW for its use, nor for any infringements of patents or other rights of third parties that may result from its use. Specifications subject to change without notice. No licrense is granted by implication or otherwise under any patent or patent rights of CoreHW. Trademarks and registered trademarks are the property of their respective owners. CoreHW www.corehw.com Visiokatu 1, 33720 Tampere, FINLAND ©2021 CoreHW. All rights reserved.

5