

Features

- Universal Input 90~264VAC 50/60Hz
- Output Voltages: 5-24V DC
- IEC/UL/EN 60950-1
- Meets the latest Safety Standards and Approvals
- Single Output to 15W
- High Efficiency
- 100% Full load burn-in Test
- Low Ripple & Noise
- Class II
- Protection: Overload/Over voltage/Short circuit
- Dimensions: 58 x 18 x 90mm
- Weight: 78g



The 15W Series is a cost-effective, energy efficient DIN-rail mount AC-DC converter. The products offers cULus, LVD 60950-1 & EMC EN 55032 compliant products. These AC-DC converters come in at 78gm meaning they are light and compact. They are ideal for applications such as Industrial automation, control equipment and electronic systems as well as many other applications.

Models			
Model Number	Output Voltage	Output Current	Output Power
56YSD15S-0502400	5V DC	2.4A	12W
56YSD15S-1201250	12V DC	1.25A	15W
56YSD15S-2400630	24V DC	0.63A	15W

General Specification

Туре	DIN Rail Power Supply	
AC or DC Input Voltage	AC	
AC or DC Output Voltage	DC	
Number of Outputs	1	
Mounting Style	Din Rail Mount	
Connection Type	Screw Terminal Type	
Overload Protection	>130%-200% rated output power (Hiccup mode, recovers automatically after fault condition is removed)	
Over Current Protection	110% - 180%	
Short Circuit Protection	Protection to Zero Voltage	
Over Voltage Protection	110~145% (Protection Type: Clamp by zener diode)	



56YSD15S 15W DIN Rail Series

Mechanical Specifications

Housing Material	Fully Enclosed Plastic Case	
Overall Dimensions	58mm x 18mm x 90mm	
Overall Length	90mm	
Overall Depth	58mm	
Overall Width	18mm	
Weight	78g	

Input Specifications

Input Electrical Phase	Single	
Line Frequency	47-63Hz	
Inrush Current	25 Amps max. at 115VAC/60Hz,full load & 45Amps max. at 240VAC/50Hz,full load	
AC Current	0.5A/115VAC 0.25A/230VAC	
Efficiency Type	79~86% Depending on Model	
Leakage Current	<0.25mA/240VAC	

Output Specifications

Output Voltage Adjustment	+/- 10% Depending on Model	
Ripple and Noise	80~150 mV Depending on Model	
Line Regulation	± 1%	
Load Regulation	± 1%	
Isolation Resistance	I/P-O/P:100M Ohms / 500VDC / 25 / 70% RH	
Setup, Rise, Hold Up time	2S/80mS/15mS(115V/60HZ MAX ROAD), 1S/80mS/30mS(230V/50HZ MAX ROAD)	
MTBF	200000 h	

Operational Environment

Operating Humidity	20% ~ 90% RH non-condensing	
Operating Temperature Range	-20°C to 50°C,Full load, Normal operation.	
Storage Temperature Range	-40°C to 80°C	
Storage Humidity	10% ~ 90% RH	
Cooling	Cooling	

Protection Category

IP Rating	IP20	



56YSD15S 15W DIN Rail Series

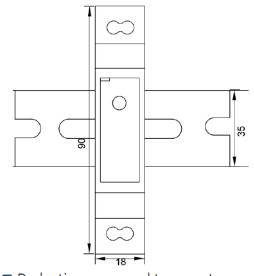
Approvals

Safety Standard UL60950-1, UL508, , BSMI CNS14336-1,TUV EN61558-2-16 IEC60950-1, EAC TPTC 004,TUV EN60950-1

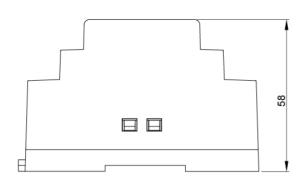
EMC Emissions EN55032(CISPR32), CNS13438 Class B ,EN61000-3-2 ClassA ,EN61000-3-3,EN61000-4-2,3,4,5,6,8,11, EN55024, EN55035, EN61000-6-2, EN61204-3

Mechanical Drawing

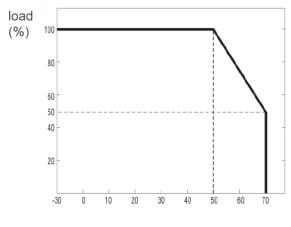
■ Dimensions and Installation:



■ Deduction curve and temperature:



■ Minus output and input voltage curves:



Environment temperature(°C)

