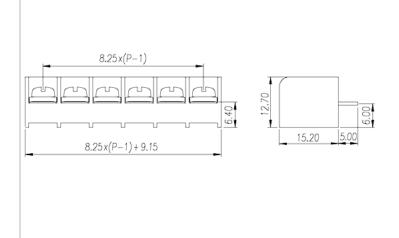


DT-39-B02M-XX

Barrier Terminal Blocks > Single Row

Date:2021-09-23Version:1.1





The web catalog is for reference only. Dinkle remains the right of product modification and engineering change of the design.

The final product is made according to engineering drawing.

Product Description

Pitch: 8.25mm, #6-32, 300V, 20A

General information

Short description	Barrier terminal blocks, Screw connection
Category	Single Row
Pitch (mm)	8.25
Color	Black(default)
Connection method	Screw connection
Type of locking	Without
Pin demensions (Thickness x Width)(mm)	0.8X1.2
PCB hole diameter (mm)	1.7~1.8
Level	Single Row

Material information

Insulation material	PA66
Insulation material group	I
Flame retardant rating , compliant with UL94	V0
Conductor material	Copper Alloy
Plating of conductor surface	Gold plated



Connection data-IEC

Rated current (A)	24	
Rated voltage (II/2)(V)	630	
Rated voltage (III/2) (V)	320	
Rated voltage (III/3)(V)	320	
Rated impulse voltage (II/2)(KV)	4	
Rated impulse voltage (III/2)(KV)	4	
Rated impulse voltage (III/3)(KV)	4	
Conductor cross section solid. min (mm²)	0.2	
Conductor cross section solid.max (mm²)	2.5	
Conductor cross section stranded. min (mm²)	0.2	
Conductor cross section stranded. max (mm²)	2.5	
2 conductors with same cross section, solid, max (mm²)	1.5	
2 conductors with same cross section, stranded, max (mm²)	1.5	
Screw thread	#6-32	
Slotted screwdriver size (Blade thickness x Width)(mm)	0.8x4.0	
Philips screwdriver size	PH2	
Rated torque (N.m)	1.4	
Recommend tightening torque. min (N.m)	0.8	
Recommend tightening torque. max (N.m)	1.4	
Stripping Length (mm)	8~9	

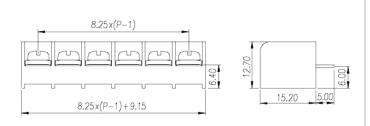
Connection data-UL

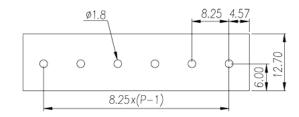
Rated voltage (UL/CUL Group B)(V)	300
Rated current (UL/CUL Group B)(A)	20
Rated voltage (UL/CUL Group D)(V)	300
Rated current (UL/CUL Group D)(A)	10
Min. solid wire connection (AWG) acc. to UL/CUL	22
Max. solid wire connection AWG acc. to UL/CUL	12
Min. stranded wire connection AWG acc. to UL/CUL	22
Max. stranded wire connection AWG acc. to UL/CUL	12

Environment & Safety

Operating temperature. max (°C)	11.005
Operating temperature. min (°C)	-40
JL Recognized	
Wire Range (Group B)(AWG)	22~12
Rated voltage (Group B)(V)	300
Rated current (Group B)(A)	20
Wire Range (Group C)(AWG)	22~12
Wire Range (Group D)(AWG)	22~12
Rated voltage (Group D)(V)	300
Rated current (Group D)(A)	10
CUL Recognized Wire Range (Group B)(AWG)	22~12
Wire Range (Group B)(AWG)	22~12
Rated voltage (Group B)(V)	300
Rated current (Group B)(A)	20
Wire Range (Group C)(AWG)	22~12
Wire Ranget (Group D)(AWG)	22~12
Rated voltage (Group D)(V)	300
	10
Rated current (Group D)(A)	
VDE Approval	
·	0.2~2.5

Drawings





Approvals







