


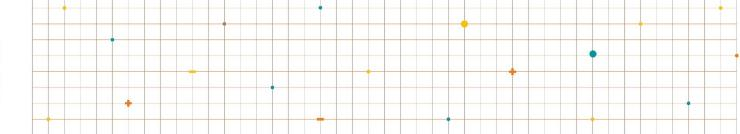
# ARDUINO SCIENCE KIT PHYSICS LAB

Designed for scientific explorations 28|02|19



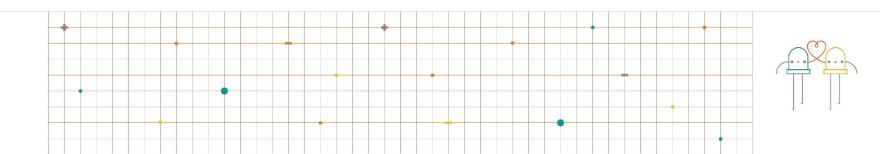






# THE FIRST ARDUINO KIT FOR MIDDLE SCHOOL

LET YOUR STUDENTS DEVELOP TRANSFERABLE SKILLS, CRITICAL THINKING AND PROBLEM SOLVING THROUGH AN INQUIRY-BASED LEARNING APPROACH



# EXPERIMENT FORCES, MOTION, MAGNETISM, AND CONDUCTIVITY WITH YOUR CLASSROOM





## DEVELOPED IN PARTNERSHIP WITH GOOGLE


- Arduino-based physics lab
- No coding experience required
- Aligned with NGSS and National UK Curricula\*
- Data collection and analysis through the Google Science Journal App\*\*
- Compatible with Google Classroom



 $\Theta \Theta$ 

## BRING THE FAIRGROUND TO THE CLASSROOM

0



Recommended for 2 students and a teacher, it includes materials to run 9 exciting experiments.



## ACTIVITIES CONTENTS

## JOIN THE ARDUINO PHYSICS CARNIVAL

#### ELECTROMAGNETISM & THERMODYNAMICS







#### ELECTRIC FORTUNE TELLER

Can you guess a shocking fortune? What does your future hold? Let's find out!

#### BUZZ WIRE MAZE

Steadiest hand wins! Build a conductive 'maze' and then try to avoid the buzzer as you guide the loop around your course!

#### HAUNTED HOUSE THEREMIN

Did you hear that? Make paranormal sounds with a magnet!



#### DROP ZONE

Can you slide faster than your friends? Explore gravity and measure the acceleration of your Arduino board.



**KINETICS & KINEMATICS** 

#### SPRING RIDER

Make your Arduino board bounce to learn about harmonic motion!



#### GRAVITRON

Learn about rotations per minute, circular motion, the force required to spin this ride, and the relationship to centrifugal forces.



#### THERMO MAGIC SHOW

It's not magic, it's science! Learn about how different materials conduct or insulate heat.



#### PIRATE SHIP

What changes the speed and duration of a swing? Captain the ship and test the oscillation of a pendulum.

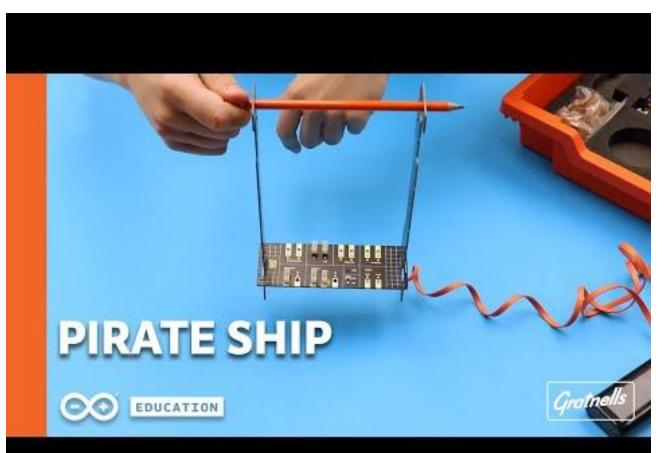


#### CENTRIFUGE

How much energy can you store in a rubber band? Don't get dizzy... Learn about potential energy and motion!

| SUBJECT AREA                           | ACTIVITY<br>NO. | ACTIVITY NAME             | DESCRIPTION   |
|--|-----------------|---------------------------|---|
| Getting Started                        | 1               | GETTING STARTED           | Setup your devices  |
| Electromagnetism and<br>Thermodynamics | 2               | ELECTRIC FORTUNE TELLER   | Investigate conductivity of different materials   |
| Electromagnetism and<br>Thermodynamics | 3               | BUZZ WIRE MAZE            | Steadiest hand wins! Build a conductive 'maze' and then try to avoid the buzzer as you guide the loop around your course  |
| Electromagnetism and<br>Thermodynamics | 4               | HAUNTED HOUSE<br>THEREMIN | Did you hear that? Make spectacular sounds with a magnet and the magnetometer sensor  |
| Electromagnetism and<br>Thermodynamics | 5               | THERMO MAGIC SHOW         | Measure the changes in temperature by comparing what materials are better insulators or conductors of heat  |
| Kinetics and Kinematics                | 6               | DROP ZONE                 | Explore gravity and measure the acceleration of your Arduino board  |
| Kinetics and Kinematics                | 7               | GRAVITRON                 | Learn about rotations per minute, circular motion, the force required to spin this ride, and the relationship to centrifugal forces                                       |
| Kinetics and Kinematics                | 8               | PIRATE SHIP               | Captain the ship and test the oscillation of a pendulum   |
| Kinetics and Kinematics                | 9               | SPRING RIDER              | You will determine the amount of energy stored in the elastic bands by measuring the motion created by the Centrifuge as it runs using Science Journal and accelerometers |
| Kinetics and Kinematics                | 10              | CENTRIFUGE                | You will determine the amount of energy stored in the elastic bands by measuring the motion created by the Centrifuge as it runs using Science Journal and accelerometers |

## EASY TO ASSEMBLE AS 1, 2, 3!








REAL DATA STREAM, IN REAL-TIME

## EACH ARDUINO KIT INCLUDES



| 01 | Arduino MKR WiFi 1010                      | 02 | Grove Cable 20cm - universal<br>4-pins connector          | 02              | PCB Sticks          | 06    | Silicone Gaskets |
|----|--|----|---|-----------------|---------------------|-------|------------------|
| 01 | Arduino Science Carrier Board              | 02 | Double-ended cable: crocodile<br>clip/banana plug (50 cm) | 01              | PCB encoder         |       |                  |
| 02 | Silicone Standoffs                         | 02 | Double-ended cable crocodile<br>clip/banana plug (20 cm)  | 01              | Mini Slinky Metal S | pring |                  |
| 01 | Flat Micro USB Cable                       | 01 | Magnet Bar  | 08              | M3 Screws           |       |                  |
| 01 | Light Sensor with Grove<br>Connector       | 01 | Hook-and-loop Velcro™ strap                               | 08              | M3 Bolts            |       |                  |
| 01 | Temperature Sensor with Grove<br>Connector | 01 | Hook-and-loop Velcro™ dot                                 | <mark>04</mark> | Rubber bands        |       |                  |



## EACH ARDUINO SCIENCE KIT INCLUDES



Access code to **exclusive online course content**, **teachers' guidance notes**, and **students worksheets**.

10





## Google's Science Journal

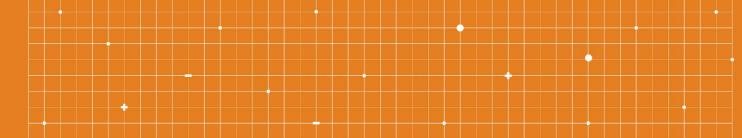
### Now available on Android and Chrome OS Systems supporting Android

Improved BLE connectivity

Integration of new sensors









### STORE.ARDUINO.CC/PHYSICS-LAB

