DATA SHEET: CL7003C2 ULTRAVIOLET C LIGHT EMITTING DIODE




Features :

- Lighting Color (Peak Wavelength):275nm
- 30mW to 50mW available depending on the current setting

Applications :

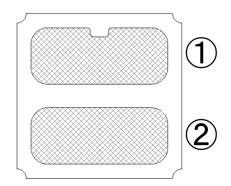
- Disinfection
- Water Clarification
- Air Cleaning



Package :

• Surface Mount Type Ceramic Package

PIN Configuration :



PIN No.	PIN Name
1	Cathode
2	Anode

Ordering Information :

Part Number	Order Number	Package	Туре
CL7003C2	CL7003C2	Surface Mount Type	•Embossed 12 mm wide
		Ceramic Package	·Pin 1 (Cathode) is left side, when the
			perforation side of tape is upside.
			·Reel Qty 1000 pcs



DATA SHEET: CL7003C2

ULTRAVIOLET C LIGHT EMITTING DIODE

Absolute Maximum Ratings :

Parameter	Symbol	Rating	Unit
Forward Current	I _F	600	mA
Storage Temperature	Tstg	-30~85	°C
Junction Temperature	Tj	100	°C

Electrical and Optical Characteristics:

(IF = 350mA, T_A=25℃)

Parameter	Symbol	MIN.	TYP.	MAX.	Unit
Forward Voltage	V _F	3.7	5.2	6.8	V
Peak Wavelength	λ_{P}	265	275	285	nm
Radiant Flux	Po	20.0	30.0	-	mW
Spectrum Half Width	Δλ	-	12.0	-	nm
Viewing Angle	201/2		120		deg.
Thermal Resistance, Junction to Solder Point	RJ.s		16		°C/W

Notes:

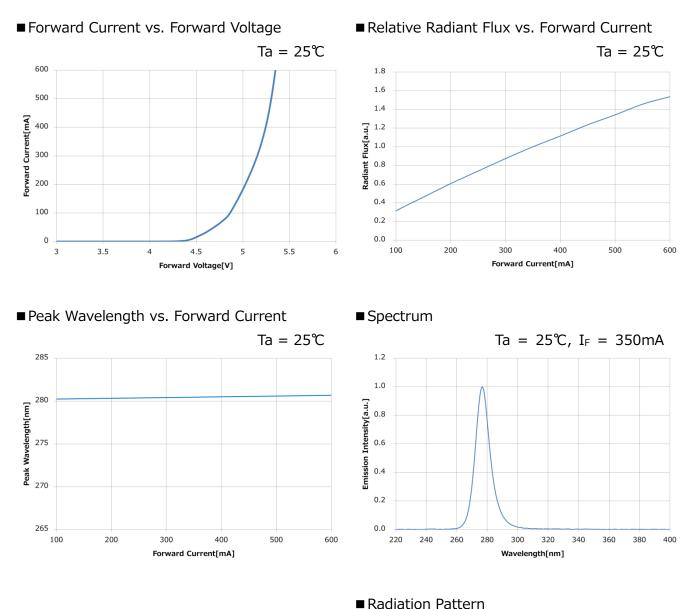
- 1. Radiant Flux(Po) measurement tolerance is \pm 10%
- 2. Peak Wavelength(λp) measurement tolerance is ± 3nm

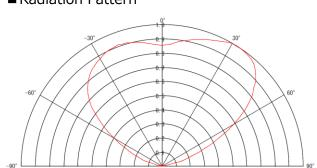
Radiant Flux vs. Forward Current at Ta= 25°C

Forward Current	MIN.	TYP.	MAX,
[mA]	[mW]	[mW]	[mW]
350	20.0	30.0	
400	_	35.0	_
500	—	42.0	—
600	_	50.0	_



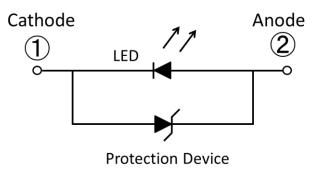
DATA SHEET: CL7003C2 ULTRAVIOLET C LIGHT EMITTING DIODE



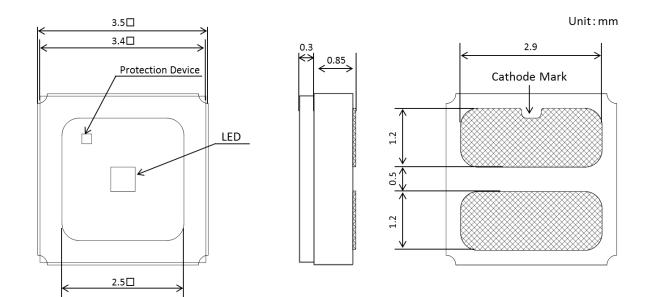




Internal Circuit :



Package Dimensions :



DATA SHEET: CL7003C2



ULTRAVIOLET C LIGHT EMITTING DIODE

[CAUTION]

- All information included in this document is current as of the date this document is issued. Such information, however, is subject to change without any prior notice.
- You should not alter, modify, copy, or otherwise misappropriate any CEL product, whether in whole or in part.
- CEL does not assume any liability for infringement of patents, copyrights, or other intellectual property rights of third parties by or arising from the use of CEL products or technical information described in this document. No license, expressed, implied or otherwise, is granted hereby under any patents, copyrights or other intellectual property rights of CEL or others.
- Descriptions of circuits, software and other related information in this document are provided only to illustrate the
 operation of semiconductor products and application examples. You are fully responsible for the incorporation of
 these circuits, software, and information in the design of your equipment. CEL assumes no responsibility for any
 losses incurred by you or third parties arising from the use of these circuits, software, or information.
- CEL has used reasonable care in preparing the information included in this document, but CEL does not warrant that such information is error free. CEL assumes no liability whatsoever for any damages incurred by you resulting from errors in or omissions from the information included herein.
- Although CEL endeavors to improve the quality and reliability of its products, semiconductor products have specific characteristics such as the occurrence of failure at a certain rate and malfunctions under certain use conditions.
- Please be sure to implement safety measures to guard them against the possibility of physical injury, and injury
 or damage caused by fire in the event of the failure of a CEL product, such as safety design for hardware and
 software including but not limited to redundancy, fire control and malfunction prevention, appropriate treatment
 for aging degradation or any other appropriate measures
- Because the evaluation of microcomputer software alone is very difficult, please evaluate the safety of the final products or system manufactured by you.
- Please use CEL products in compliance with all applicable laws and regulations that regulate the inclusion or use of controlled substances, including without limitation, the EU RoHS Directive.
- CEL assumes no liability for damages or losses occurring as a result of your noncompliance with applicable laws and regulations.
- This document may not be reproduced or duplicated, in any form, in whole or in part, without prior written consent of CEL.
- Please contact CEL if you have any questions regarding the information contained in this document or CEL products, or if you have any other inquiries.

DATA SHEET: CL7003C2



[CAUTION]

Although this device is designed to be as robust as possible, ESD (Electrostatic Discharge) can damage this device. This device must be protected at all times from ESD. Static charges may easily produce potentials of several kilovolts on the human body or equipment, which can discharge without detection. Industry-standard ESD precautions should be used at all times.

[A CAUTION : Eye Safety Guidelines]

- LEDs emit very strong UV radiation.
- Do not expose to the human body and eyes during the LED light emitting because UV(UVC) light can be bad for humans.
- To prevent even inadequate exposure, wear protective eyewear.
- If LEDs are embedded in devices, please indicate warning labels against the UV light LED used.
- Keep out of reach of children.

CEL Headquarters • 4590 Patrick Henry Drive • Santa Clara, CA 95054 • Tel: (408) 919-2500 • www.cel.com

For a complete list of sales offices, representatives and distributors,

Please visit our website: www.cel.com/contactus For inquiries email us at rfw@cel.com





DATA SHEET: CL7003C2 ULTRAVIOLET C LIGHT EMITTING DIODE

Revision History

Version	Change to current version	Page(s)
CDS-0054-03	Preliminary data sheet	N/A
Nov 2018		
CDS-0054-04	Removed "Preliminary" from title	All
Jan 2019	Added Reel Quantity information	1
	Changed Electrical and Optical Characteristics	2
	Added Measurement Tolerance	2
	Changed the Radiation Pattern	3
CDS-0054-05	Updated "Ordering" and "Applications" information	1
Jan 2019		
CDS-0054-06	Updated Features List	1
April 2019	Added "Radiant Flux vs. Forward Current" table	2