### HDM120 SERIES

### AC-DC MEDICAL SWITCHING PSU - 120 WATT



dP) Digita

(877) 634-0982 www.digipwr.com

### **KEY FEATURES**

Digital Power's HDM120 Series are switching power supplies that produce superior output wattages with natural convection. The series include enclosed, open fame and U bracket format with output voltage options of 12V, 24V and 48V. Featured with compact, low profile footprint, and best-in-class performance, HDM120 Series are optimal for Medical Applications.

Designed with energy saving in mind, Digital Power's HDM120 Series boasts not only high operating efficiency up to 91%, but also high-power density with full input range of 90-264Vac.

HDM120 operates over wide temperature range from -30°C to +70°C with complete protections and certified to UL / IEC / EN 60601 3.1 Edition Safety Approvals.



# PRODUCT SPECIFICATION

Enclosed, Open Frame, U Bracket Switching Power Supply

- Universal Input Range 90-264VAC, 47-63 Hz
- Cooling by Free Air Convection
- 100 Watts and 120 Watt with 10CFM Forced Air
- Ultra Compact Size
  - HDM120O: 3.04 x 2.0 x 1.2 Inches HDM120U: 3.15 x 2.35 x 1.7 Inches HDM120E: 3.15 x 2.35 x 1.7 Inches
- 4000VAC Input to Output 2MOPP Insulation
- High Efficiency up to 91%
- With P.F.C. Function >0.9
- <0.3W No Load Input Power
- EMI for Both Class I (with PE) and Class II (without PE) Configuration
- Suitable for BF Application with Appropriate System Consideration
- Safety Approvals: UL / IEC / EN 60601
   3.1 Edition

HDM120 Series



i.

0

### **ELECTRICAL SPECIFICATION - HDM1200 SERIES**

Model No.		HDM1200-112	HDM1200-124	HDM120O-148	
Max Output Wattage (with 10CFM FAN) (W)		120 W			
Max Output Wattage (Free air Convection) (W)		100 W			
	Voltage (Note 3)	90-264 VAC			
Input	Frequency (Hz)	47-63 Hz			
	Current (Full load)	< 2.0 A max. (115 VAC) / < 1.0 A max. (230 VAC)			
	Inrush Current (<2ms)	< 40 A max. (115 VAC) / < 70 A max. (230 VAC)			
	Leakage Current	< 0.1mA / 264 VAC (Touch Current)			
	Power Factor (at 230 VAC)	PF>0.9 at Full Load			
	No Load	< 0.3W (115 / 230 VAC)			
	Voltage (V.DC.)				
	Voltage Adj Range (V.DC.)	±10% Output Voltage			
	Voltage Accuracy	±2%			
	Current (with 10CFM FAN) (A) max	10	5	2.5	
	Current (Free air Convection) (A) max	8.333	4.167	2.083	
	Line Regulation	±1%		1	
	Load Regulation (10–100%)	±1%			
Output	Minimum Load	0%			
	Maximum Capacitive Load	3000µF	1500µF	500µF	
	Ripple & Noise (max.) (Note 1)	160mV	1% Vout		
	Efficiency (at 230VAC)	90%	90%	91%	
	Hold-up Time (at 115 VAC) (Note 2)	10 ms min.			
	Over Power Protection	Auto recovery, Hiccup mode			
	Over Voltage Protection	Latch off			
	Overt Temperature Protection	Latch off			
Protection		Protection level 1 (nominal) : Continuous, Auto recovery		to recovery	
	Short Circuit Protection	Protection level 2 (instantaneous high current) : Latch			
	Input-Output	4000VAC or 5656VDC			
	Input-FG	2000VAC or 2828VDC			
Isolation	Output-FG	1500VAC or 2121VDC			
		Z0°C	, dounting)		
	Operating Temperature Storage Temperature	-30°C+70°C (with derating)			
	Temperature Coefficient	-30°C+85°C			
		±0.05%/°C			
	Altitude During Operation Humidity	5000m 20 <sup>~</sup> 90% RH			
Environment	/				
	Atmospheric Pressure	56 kPa to 106 kPa			
	MTBF	>250,000 h @ 25°C (MIL-HDBK-217F, Notice 1)			
	Vibration	IEC60068-2-6 (10~500Hz, 2G 10min./1cycle, 60min. each along X, Y, Z			
_		axes)			
	Shock	IEC60068-2-27			
Physical	Dimensions (L x W x H)	3.04 x 2.0 x 1.2 Inches (77.2 x 50.8 x 30.7 mm) Tolerance ±0.5 mm			
·	Weight	172 g			
Safety	Cooling Method	Free convection / 10 CFM FAN			
	Approval	UL / IEC / EN 60601 3.1rd Edition			
EMC	Conducted EMI (Note 5)	EN55011 Conducted Class B			
	Radiated EMI (Note 5)	EN55011 Class I class B / Class II class A			

All specifications valid at normal input voltage, full load and +25°C after warm-up time unless otherwise stated.





The used only in an environment where tem

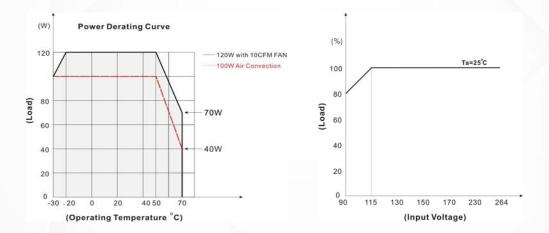
# **ELECTRICAL SPECIFICATION - HDM1200 SERIES**

#### NOTE

- 1. Ripple & Noise are measured at 20MHz of bandwidth with 0.1uF & 47uF parallel capacitor.
- 2. Hold-up Time measured at 90% Vout.
- 3. Please check the derating curve for more details.
- 4. Strongly recommend to conduct this test with AC Voltage. If customer wishes to test with DC Voltage, please disconnect all Y-Capacitors from Digital Power power supply.
- 5. Please secure the power supply unit to your metal case by using the four screw holes in the corners for either Class I or Class II equipment
- 6. CAUTION: Double pole, neutral fusing. Disconnect mains before servicing.

#### DERATING

If the input voltage is below 99VAC, the product can be used only in an environment where temperature is higher than -10 degrees Celsius.

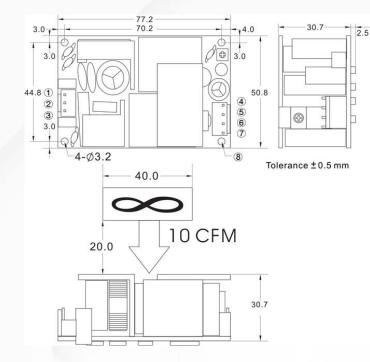






(877) 634-0982 www.digipwr.com

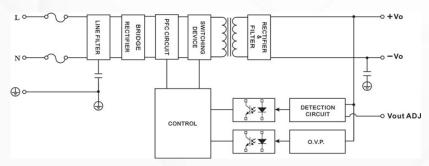
### **MECHANICAL DIMENSIONS- HDM1200 SERIES**





Brands		Alex		JST	
PIN#	Single	Mating	Terminal	Mating	Terminal
1	AC IN (N)	Housing		Housing	
2	NO PIN	9396-3	96T series	VHR-3N	SVH-41T-P1.1
3	AC IN (L)	9390-3	701 series	VIR-JN	3VN-411-F1.1
4~5	+DC OUT				
6~7	-DC OUT	9396-4	96T series	VHR-4N	SVH-41T-P1.1
8	Р	_	-	_	_
	E				

#### **BLOCK DIAGRAM**







i.

0

# **ELECTRICAL SPECIFICATION - HDM120U SERIES**

Model No.		HDM120U-112	HDM120U-124	HDM120U-148	
Max Output Wattage (with 10CFM FAN) (W)		120 W			
Max Output Wattage (Free air Convection) (W)		90 W			
Voltage (Note 3)		90-264 VAC			
	Frequency (Hz)	47-63 Hz			
	Current (Full load)	< 2.0 A max. (115 VAC) / < 1.0 A max. (230 VAC)			
	Inrush Current (<2ms)	< 40 A max. (115 VAC) / < 70 A max. (230 VAC)			
Input	Leakage Current	< 0.1mA / 264 VAC (Touch Current)			
	Power Factor (at 230 VAC)	PF>0.9 at Full Load			
	No Load	< 0.3W (115 / 230 VAC)			
	Voltage (V.DC.)	12V	24V	48V	
	Voltage Adj Range (V.DC.)	±10% Output Voltage			
	Voltage Accuracy	±2%			
	Current (with 10CFM FAN) (A) max	10	5	2.5	
	Current (Free air Convection) (A) max	7.5	3.75	1.875	
	Line Regulation	±1%	0.70	1.070	
	Load Regulation (10-100%)	±1%			
Output	Minimum Load	0%			
Oulpui	Maximum Capacitive Load	3000μF	1500µF	500µF	
	Ripple & Noise (max.) (Note 1)	160mV	1% Vout	500μι	
	Efficiency (at 230VAC)	90%	90%	91%	
	Hold-up Time (at 115 VAC (Note 2)		90%	71/0	
	Over Power Protection	10 ms min.			
		Auto recovery, Hiccup mode			
	Over Voltage Protection	Latch off Latch off			
Protection	Overt Temperature Protection				
	Short Circuit Protection	Protection level 1 (nominal) : Continuous, Auto recovery			
_		Protection level 2 (instantaneous high current) : Latch			
	Input-Output	4000VAC or 5656VDC			
Isolation	Input-FG	2000VAC or 2828VDC			
_	Output-FG	1500VAC or 2121VDC			
	Operating Temperature	_30°C+70°C (with c	lerating)		
	Storage Temperature	-30°C+85°C			
	Temperature Coefficient	±0.05%/°C			
	Altitude During Operation	5000m			
	Humidity	20 <sup>~</sup> 90% RH			
	Atmospheric Pressure	56 kPa to 106 kPa			
Environment	MTBF				
		>250,000 h @ 25°C (MIL-HDBK-217F, Notice 1)			
	Vibration	IEC60068-2-6 (10 <sup>~</sup> 500Hz, 2G 10min./1cycle, 60min. each along X, Y, Z axes			
Shock IEC60068-2-27				0.5	
	Dimensions (L x W x H)	3.15 x 2.35 x 1.5 Inches (80.0 x 59.7 x 38.0 mm) Tolerance 0.5 mm			
Physical	Weight	246 g			
Cooling Method Free convection / 10 CFM FAN					
Safety	Approval	UL / IEC / EN 60601 3.1rd Edition			
	Conducted EMI (Note 5)	EN55011 Conducted Class B			
EMC	Radiated EMI (Note 5)	EN55011 Class I class B / Class II class A			
	EMS	EN60601-1-2 4th edition			

All specifications valid at normal input voltage, full load and +25°C after warm-up time unless otherwise stated.



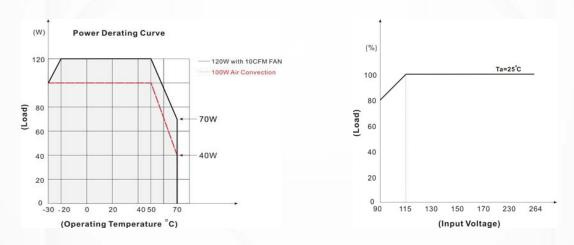
# **ELECTRICAL SPECIFICATION - HDM120U SERIES**

#### NOTE

- 1. Ripple & Noise are measured at 20MHz of bandwidth with 0.1uF & 47uF parallel capacitor.
- 2. Hold-up Time measured at 90% Vout.
- 3. Please check the derating curve for more details.
- 4. Strongly recommend to conduct this test with AC Voltage. If customer wishes to test with DC Voltage, please disconnect all Y-Capacitors from Digital Power power supply.
- 5. Please secure the power supply unit to your metal case by using the four screw holes in the corners for either Class I or Class II equipment
- 6. CAUTION: Double pole, neutral fusing. Disconnect mains before servicing.

#### DERATING

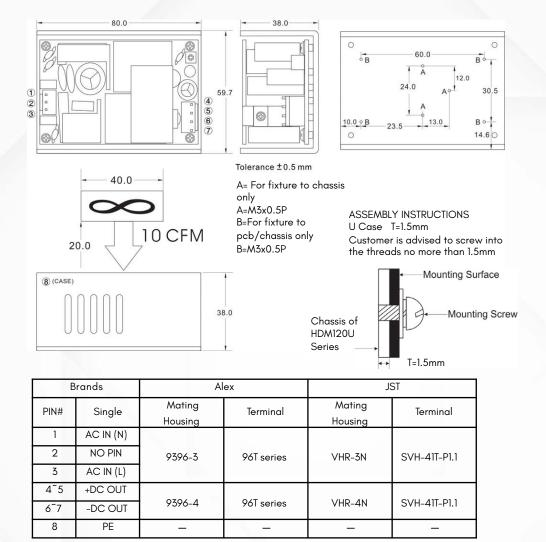
If the input voltage is below 99VAC, the product can be used only in an environment where temperature is higher than -10 degrees Celsius.





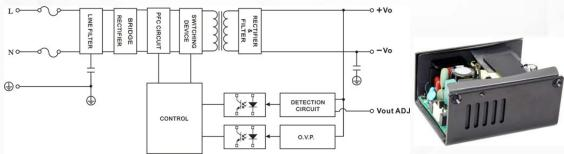
# Digital Power Flexible Power Solutions

### **MECHANICAL DIMENSIONS - HDM120U SERIES**



#### **BLOCK DIAGRAM**

i.







i.

0

# **ELECTRICAL SPECIFICATION - HDM120E SERIES**

Model No.		HDM120E-112	HDM120E-124	HDM120E-148	
Max Output Wattage (with 10CFM FAN) (W)		120 W			
	e (Free air Convection) (W)	85 W			
	Voltage (Note 3)	90-264 VAC			
	Frequency (Hz)	47-63 Hz			
	Current (Full load)	< 2.0 A max. (115 VAC) / < 1.0 A max. (230 VAC)			
Input	Inrush Current (<2ms)	< 40 A max. (115 VAC) / < 70 A max. (230 VAC)			
	Leakage Current	< 0.1mA / 264 VAC (Touch Current)			
	Power Factor (at 230 VAC)	PF>0.9 at Full Load			
	No Load	< 0.3W (115 / 230 VAC)			
	Voltage (V.DC.)	12V	24V	48V	
	Voltage Adj Range (V.DC.)	±10% Output Volte			
	Voltage Accuracy	±2%	Ŭ		
	Current (with 10CFM FAN) (A) max	10	5	2.5	
	Current (Free air Convection) (A) max	7.083	3.542	1.771	
	Line Regulation	±1%	5.542	1.771	
	Load Regulation (10-100%)	±1%			
Output	Minimum Load	0%			
	Maximum Capacitive Load	3000μF	1500µF	500µF	
	Ripple & Noise (max.) (Note 1)	160mV	1% Vout		
	Efficiency (at 230VAC)	90%	90%	91%	
	Hold-up Time (at 115 VAC (Note 2)	10 ms min.	7010	7170	
	Over Power Protection	Auto recovery, Hiccup mode			
	Over Voltage Protection	Latch off			
	Overt Temperature Protection	Latch off			
Protection		Protection level 1 (nominal) : Continuous, Auto recovery Protection level 2 (instantaneous high current) : Latch			
	Short Circuit Protection				
	Input-Output	4000VAC or 5656VDC			
	Input-FG	2000VAC or 2828VDC			
Isolation	Output-FG	1500VAC or 2121VDC			
	Operating Temperature	-30°C+70°C (with derating)			
	Storage Temperature	-30°C+85°C			
	Temperature Coefficient	±0.05%/°C			
	Altitude During Operation	5000m			
	Humidity	20~90% RH			
Environment	Atmospheric Pressure	56 kPa to 106 kPa			
	MTBF	>250,000 h @ 25°C (MIL-HDBK-217F, Notice 1)			
	Vibration	IEC60068-2-6 (10~500Hz, 2G 10min./1cycle, 60min. each along 2			
		Y, Z axes)			
	Shock	IEC60068-2-27			
	Dimensions (L x W x H)	3.15 x 2.35 x 1.7 Inches (80.0 x 59.7 x 43.2) Tolerance 0.5 mm			
Physical	Weight	258 g			
Safety	Approval	UL / IEC / EN 60601 3.1 Edition			
EMC	Conducted EMI (Note 5)	EN55011 Conducted Class B			
	Radiated EMI (Note 5)	EN55011 Class I class B / Class II class A			
	EMS	EN60601-1-2 4th edition			

All specifications valid at normal input voltage, full load and +25°C after warm-up time unless otherwise stated.





# **ELECTRICAL SPECIFICATION - HDM120E SERIES**

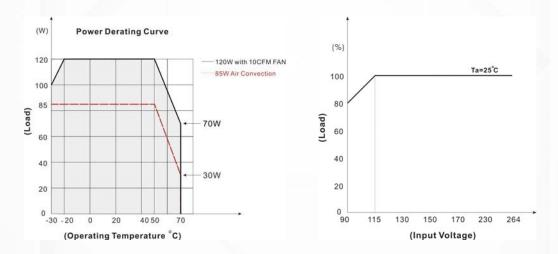
#### NOTE

- 1. Ripple & Noise are measured at 20MHz of bandwidth with 0.1uF & 47uF parallel capacitor.
- 2. Hold-up Time measured at 90% Vout.
- 3. Please check the derating curve for more details.
- 4. Strongly recommend to conduct this test with AC Voltage. If customer wishes to test with DC Voltage, please disconnect all Y-Capacitors from Digital Power power supply.
- 5. Please secure the power supply unit to your metal case by using the four screw holes in the corners for either Class I or Class II equipment
- 6. CAUTION: Double pole, neutral fusing. Disconnect mains before servicing.

#### DERATING

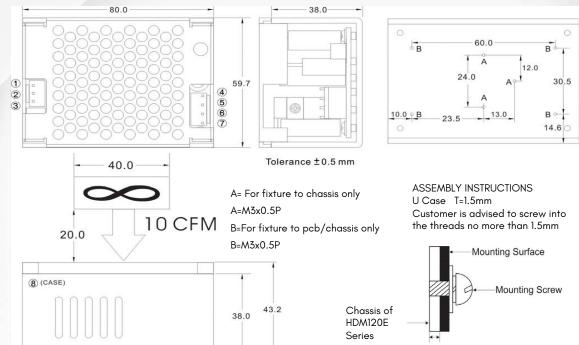
0

If the input voltage is below 99VAC, the product can be used only in an environment where temperature is higher than -10 degrees Celsius.





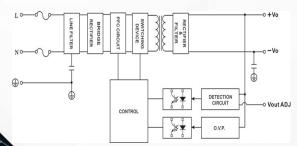
### **MECHANICAL DIMENSIONS - HDM120E SERIES**



	l.5mm

Brands		Alex		JST		
PIN#	Single	Mating Housing	Terminal	Mating Housing	Terminal	
1	AC IN (N)					
2	NO PIN	9396-3	96T series	VHR-3N	SVH-41T-P1.1	
3	AC IN (L)					
4~5	+DC OUT	070 ( 1		o./T .		
6~7	-DC OUT	9396-4	96T series	VHR-4N	SVH-41T-P1.1	
8	PE	_	_	_		

#### **BLOCK DIAGRAM**



### **Digital Power Corporation**

Digital

1635 S Main Street. Milpitas, CA 95035 USA T: (877) 634-0982 salesedigipwr.com F: (510) 657-6634 www.digipwr.com

Powe

exible Power Solutions

COOLISYS COMPANY

Digital Power Corporation designs and manufactures full custom, value added and standard comprehensive power solutions for the most demanding applications in the defense, healthcare, telecom, and industrial markets.



### HDM120 Series