

# **TMR40xx Series**

## TMR Geartooth Sensor





#### **DESCRIPTION**

The TMR40xx series of geartooth sensor adopts a unique push-pull Wheatstone bridge design. This design includes a single-channel or dual-channel Wheatstone full bridge composed of four or eight unshielded high-sensitivity tunneling magnetoresistance (TMR) sensing elements. The Wheatstone bridge provides a differential voltage output along the gradient of the applied magnetic field along the sensor's sensing direction.

The dual-channel Wheatstone full bridge generates two orthogonal sine/cosine voltage output signals to measure the position of the gear rotation and detect the direction of rotation. The high-sensitivity performance of the TMR40xx series enables detection of small magnetic field changes, and its output signal has good temperature stability.

TMR40xx series provides multiple configuration of TMR sensing element spacing: 0.25mm, 0.4mm, 0.5mm, 0.6mm, 0.75mm, 0.8mm,1.0mm,1.2mm,1.4mm, 1.6mm, 2.0mm, and 3.0mm. It is available in two compact LGA packages with dimensions of 3mm×3mm×0.9mm and 3mm×6mm×0.9mm.

### **FEATURES AND BENEFITS**

- Tunneling magnetoresistance (TMR) technology
- High saturation field allows operation in large DC magnetic field
- High sensitivity to magnetic gradient
- Compatible to small pitch gear measurement
- Sine/cosine signal output with accurate phase difference
- Excellent resistance to external magnetic field interference

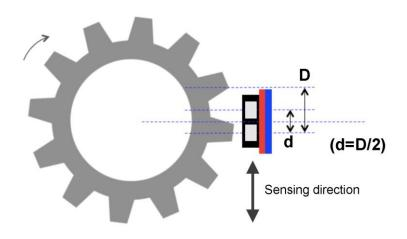
- Wide air gap tolerance
- DC (zero speed) operation
- Excellent thermal stability
- Compact package



### **APPLICATIONS**

- · Gear speed and direction measurement
- Linear and angular speed sensing
- Linear displacement sensing
- · Angular displacement sensing
- Magnetic scale
- Magnetic encoder

### **APPLICATION SCHEMATICS**



### **SELECTION GUIDE**

Part Number	Bridge Channel	TMR Element Spacing d (mm)	Gear Pitch D (mm)	Package (mm)	
TMR4001	Single	0.25	0.5	LGA6L (3×3×0.9)	
TMR4002	Single	0.5	1.0	LGA6L (3×3×0.9)	
TMR4003	Single	0.75	1.5	LGA6L (3×3×0.9)	
TMR4004	Dual	0.5	1.0	LGA6L (3×3×0.9)	
TMR4005	Dual	1	2.0	LGA6L (3x3x0.9)	
TMR4006	Dual	2	4.0	LGA6L (3×6×0.9)	
TMR4007	Dual	3	6.0	LGA6L (3×6×0.9)	
TMR4011	Dual	0.4	0.8	LGA6L (3×3×0.9)	
TMR4012	Dual	0.6	1.2	LGA6L (3×3×0.9)	
TMR4013	Dual	0.8	1.6	LGA6L (3x3x0.9)	
TMR4015	Dual	1.2	2.4	LGA6L (3×6×0.9)	
TMR4016	Dual	1.4	2.8	LGA6L (3×6×0.9)	
TMR4017	Dual	1.6	3.2	LGA6L (3×6×0.9)	



### **ABSOLUTE MAXIMUM RATINGS**

Parameters	Symbol	Min.	Max.	Unit	
Supply voltage	Vcc	-	7	V	
Reverse supply voltage	V <sub>RCC</sub>	-	-7	V	
External magnetic field	Н	-	1500	Oe (1)	
ESD performance (HBM)	V <sub>ESD</sub>	-	4000	V	
Operating ambient temperature	TA	-40	125	°C	
Storage ambient temperature	T <sub>STG</sub>	-50	150	°C	

# **ELECTRICAL AND MAGNETIC SPECIFICATIONS** $V_{CC} = 3.0 \text{ V}, T_A = 25 \text{ °C}, \text{ differential output}$

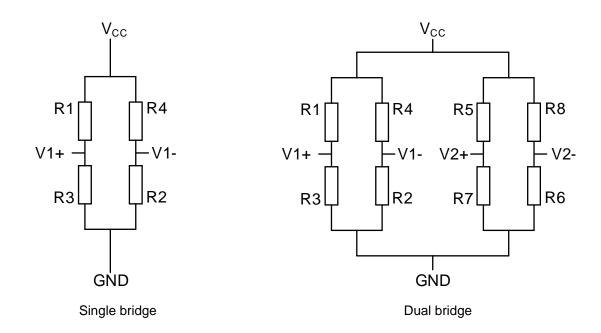
Parameter		Symbol	Condition	Min	Тур.	Max	Unit	
Supply voltage		Vcc	operating	-	3	7	V	
Bridge resistance (2)  Single bridge  Dual bridge		В	Н 0.00		9		kΩ	
		Dual bridge	- R	H=0 Oe		4.5		K12
Saturation magnetic field (3)		H <sub>SAT</sub>			±70		Oe	
Non-linearity of resistance		NONLR	fit in ±15 Oe		5		%FS	
Offset	TMR40	001 ~ TMR4005	V		-20		20	mV/V
	TMR40	006 ~ TMR4017	Voffset		-35		35	mV/V
Hysteresis		Hys	sweep in ±200 Oe		1		%FS	
Typical differential output		V <sub>OUT_TYP</sub>			650		mV/V	
Resistance temperature coefficient		TCR	H=0 Oe		-0.10		%/°C	
Sensitivity temperature coefficient		TCS			-0.18		%/°C	

### Notes:

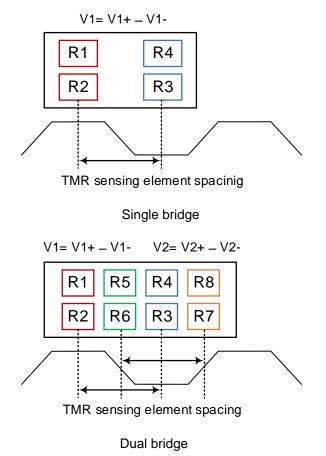
- (1) 1 Oe (Oersted) = 1 Gauss in air = 0.1 milliTesla = 79.8 A/m
- (2) Bridge resistance (resistance between  $V_{CC}$  and GND) is can be custom designed. Please contact MultiDimension Technology for details.
- (3) Sensor may saturate beyond the range of this magnetic field. Saturation magnetic field can be custom designed. Please contact MultiDimension Technology for details.



### **FUNCTIONAL BLOCK DIAGRAM**

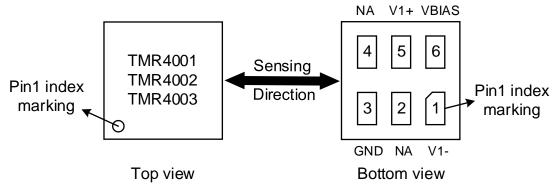


### TMR SENSING ELEMENT SPACING SCHEMATICS

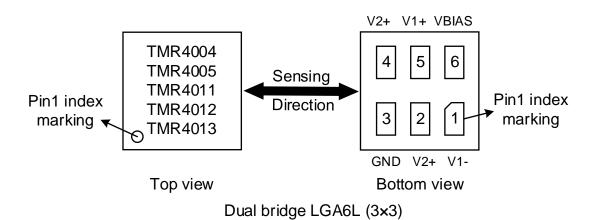


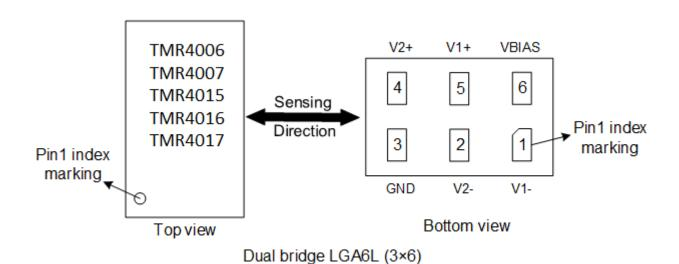


### PIN CONFIGURATION AND SENSING DIRECTION



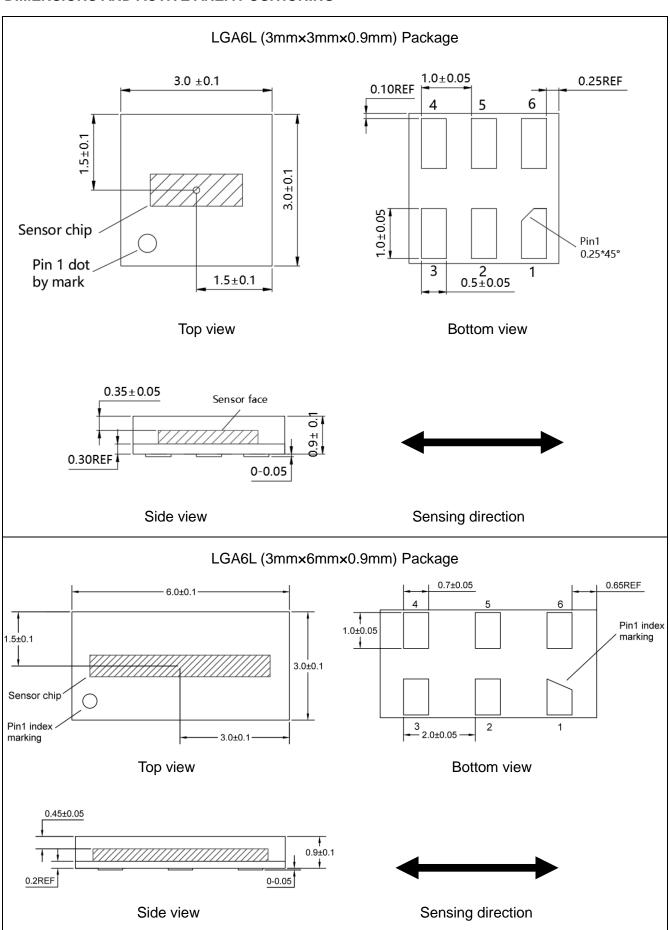
Single bridge LGA6L (3×3)







### **DIMENSIONS AND ACTIVE AREA POSITIONING**



### **TMR40xx Series**

TMR Geartooth Sensor



#### IMPORTANT NOTICE

Information furnished herein by MultiDimension Technology Co., Ltd. (hereinafter MDT) is believed to be accurate and reliable. However, MDT disclaims any and all warranties and liabilities of any kind, with respect to any examples, hints or any performance or use of technical data as described herein and/or any information regarding the application of the product, including without limitation warranties of non-infringement of intellectual property rights of any third party. This document neither conveys nor implies any license under patent or other industrial or intellectual property rights. Customer or any third-party must further determine the suitability of the MDT products for its applications to avoid the applications default of customer or third-party. MDT accept no liability in this respect.

MDT does not assume any liabilities of any indirect, incidental, punitive, special or consequential damages (including without limitation of lost profits, lost savings, business interruption, costs related to the removal or replacement of any products or rework charges) whether or not such damages are based on tort (including negligence), warranty, breach of contract or any other legal theory. Notwithstanding any damages that customer might incur for any reason whatsoever, MDT' aggregate and cumulative liability towards customer for the products described herein shall be limited in accordance with the terms and conditions of commercial sale of MDT.

Absolute maximum ratings are the extreme limits the device will withstand without damage to the MDT product. However, the electrical and mechanical characteristics are not guaranteed as the maximum limits (above recommended operating conditions) are approached. MDT disclaims any and all warranties and liabilities of the MDT product will operate at absolute maximum ratings.

Specifications may change without notice. Please download latest document from our official website www.dowaytech.com/en .

MultiDimension Technology Co., Ltd.

No.2 Guangdong Road, Zhangjiagang Free Trade Zone
Jiangsu, 215634, China

www.dowaytech.com/en
info@dowaytech.com

