## M-12 Series – Premium performance, 12mm diameter AC LVDT



• Premium performance at competitive price

- Low 100ppm/°C temperature coefficient
- Low phase shift
- Metric 12mm housing diameter
- Stroke ranges from ±10 to ±100mm
- Stainless steel housing
- Magnetically shielded
- Imperial or metric threaded core

#### DESCRIPTION

**The M-12 Series** of layer-wound LVDTs offer premium performance at standard LVDT pricing. The M-12 series are wound with state-of-the art, computerized winding machines on a ribless bobbin, resulting in the smooth transfer function required for the most demanding materials testing and position feedback applications. Precision distribution and tapering of the layer windings provide an excellent stroke to length ratio, without sacrificing sensor linearity.

A constant sum of the secondary output voltages throughout the linear range insures compatibility with ratiometric signal conditioning schemes for even lower temperature coefficients (refer to MEAS application note "Principles of the LVDT" in our online: resource library).

The M-12 Series coil designs have been optimized to provide the lowest possible temperature coefficient of sensitivity, while maintaining suitability for operation with extended cable lengths. An internal high-permeability magnetic shield provides protection in the noisiest electromagnetic environments, while the high-quality AISI 304 Series stainless steel housing protects the LVDT from corrosion in aggressive environments.

Like in most of our LVDTs, the M-12 windings are vacuum impregnated with a specially formulated, high temperature, flexible resin, and the coil assembly is potted inside its housing with a two-component epoxy. This provides excellent protection against hostile environments such as high humidity, vibration and shock.

Measurement Specialties, Inc. (NASDAQ MEAS) offers many other types of sensors and signal conditioners. Data sheets can be downloaded from our web site at: <u>http://www.meas-spec.com/datasheets.aspx</u>

MEAS acquired Schaevitz Sensors and the **Schaevitz<sup>™</sup>** trademark in 2000.

### **FEATURES**

- Small 12mm diameter case
- Low temperature coefficient of sensitivity
- Excellent stroke to length ratio
- Smooth transfer function
- Constant sum of secondary output voltages
- Electromagnetic shielding
- AISI 304 Series stainless steel case

#### APPLICATIONS

- Materials testing extensometers
- Cylinder position feedback
- Hydraulic spool valve position feedback
- Roller gap positioning
- Automotive suspension testing
- Flight simulators
- Aircraft flight control feedback



## PERFORMANCE SPECIFICATIONS

ELECTRICAL SPECIFICATIONS						
Parameter	M-12 10	M-12 20	M-12 30	M-12 50	M-12 65	M-12 100
Stroke range, inch [mm]	±0.39 [±10]	±0.79 [±20]	±1.18 [±30]	±1.97 [±50]	±2.56 [±65]	±3.94 [±100]
Sensitivity, V/V/inch [mV/V/mm]	1.07 [42.0]	0.54 [21.2]	0.25 [10.0]	0.25 [9.9]	0.22 [8.8]	0.18 [7.1]
Output at stroke ends (*)	420mV/V	424mV/V	300mV/V	495mV/V	573mV/V	710mV/V
Sum of secondary outputs (**)	1.44 V/V	1.0 V/V	0.6 V/V	0.8 V/V	0.94 V/V	0.7 V/V
Phase shift, degree	+3°	+2°	+2°	+3°	-2°	-3°
Input impedance (PRIMARY)	570Ω	1100Ω	1540Ω	780Ω	1200Ω	1000Ω
Output impedance (SECONDARY)	540Ω	400Ω	600Ω	825Ω	1100Ω	1700Ω
Non-linearity	±0.25% of FR, maximum					
Input (excitation) voltage	3 VRMS sine wave					
Input (excitation) frequency	500Hz to 10kHz					
Test frequency	2.5kHz					
Null voltage	0.5% of FRO, maximum					

<b>ENVIRONMENTAL SPECIFICATIONS &amp; MATERIALS</b>				
Operating temperature	-65°F to +300°F [-55°C to 150°C]			
Temperature coefficient of sensitivity (***)	0.018% per degree F [0.01% per degree C]			
Shock survival	500 g (11ms half-sine)			
Vibration tolerance	20 g up to 2KHz			
Housing material	AISI 304 Series stainless steel			
Electrical connection	Six lead-wires, 26 AWG, PTFE insulated, 1 foot [0.3m] long (longer wires optional)			
IEC 60529 rating	IP61			

<u>Notes</u>:

Dimensions are in inch [mm]

All values are nominal unless otherwise noted

Electrical specifications are for the test frequency indicated in the table

FR: Full Range is the stroke range, end to end; FR=2xS for  $\pm$ S stroke range

FRO (Full Range Output): Algebraic difference in outputs measured at the ends of the range

(\*): Unit for output at stroke ends is millivolt out, per volt of excitation (RMS)

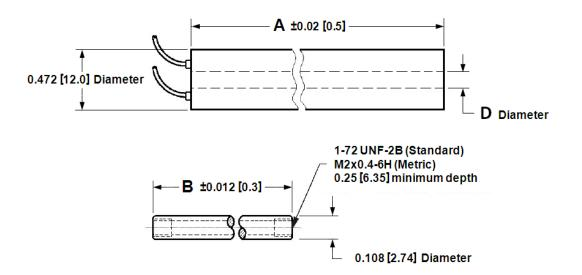
(\*\*): Unit for Sum of secondary outputs is volt out, per volt of excitation (RMS)

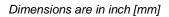
(\*\*\*): Excitation frequency dependent (Call factory for additional information)



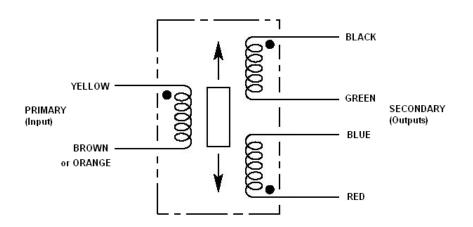
## **MECHANICAL SPECIFICATIONS**

Parameter	M-12 10	M-12 20	M-12 30	M-12 50	M-12 65	M-12 100
Main body length "A"	2.64 [67]	3.82 [97]	4.61 [117]	6.10 [155]	7.87 [200]	11.22 [285]
Core length "B"	1.42 [36]	1.81 [46]	1.81 [46]	1.81 [46]	2.36 [60]	2.95 [75]
Bore diameter "D"	0.122 [3.1]	0.122 [3.1]	0.122 [3.1]	0.122 [3.1]	0.134 [3.4]	0.134 [3.4]





## WIRING INFORMATION



Connect Green to Blue for differential output



# M-12 Series – Premium performance, 12mm diameter AC LVDT

## **ORDERING INFORMATION**

Description	Model	Part Number			
±10mm LVDT	M-12 10	02561036-000			
±20mm LVDT	M-12 20	02561037-000			
±30mm LVDT	M-12 30	02561038-000			
±50mm LVDT	M-12 50	02561039-000			
±65mm LVDT	M-12 65	02561043-000			
±100mm LVDT	M-12 100	02561040-000			
OPTIONS					
5.0 KHz calibration		xxxxxxx-002			
Metric threaded core option (M2x0.4-6H threads)		XXXXXXXX-006			
5.0 KHz calibration AND metric threaded core option		XXXXXXXX-008			
10 foot long lead-wires	Consult factory	xxxxxxx-040			
ACCESSORIES					
Core connecting rod, 6 inches long, 1-72 threads	05282945-006				
Core connecting rod, 12 inches long, 1-72 threads	05282945-012				
Core connecting rod, 24 inches long, 1-72 threads	05282945-024				
Core connecting rod, 36 inches long, 1-72 threads	05282945-036				
Core connecting rod, 6 inches long, M2x0.4 metric thread	05282976-006				
Core connecting rod, 12 inches long, M2x0.4 metric threa	05282976-012				
Mounting block	04560956-000				

Refer to our "Accessories for LVDTs" data sheet for our LVDT signal conditioning instrumentation and other accessories.

## **TECHNICAL CONTACT INFORMATION**

	ASIA		
MEAS Deutschland GmbH Hauert 13	Measurement Specialties China Ltd. No. 26, Langshan Road		
D-44227 Dortmund	High-tech Park (North)		
Germany	Nanshan District, Shenzhen 518057		
Phone: +49-(0)231-9740-0	China		
Fax: +49-(0)231-9740-20	Phone: +86-755-33305088		
Email: <u>info.de@meas-spec.com</u>	Fax: +86-755-33305099		
Web: www.meas-spec.com	Email: <u>info.cn@meas-spec.com</u> Web: www.meas-spec.com		
	Hauert 13 D-44227 Dortmund Germany Phone: +49-(0)231-9740-0 Fax: +49-(0)231-9740-20 Email: info.de@meas-spec.com		

The information in this sheet has been carefully reviewed and is believed to be accurate; however, no responsibility is assumed for inaccuracies. Furthermore, this information does not convey to the purchaser of such devices any license under the patent rights to the manufacturer. Measurement Specialties, Inc. reserves the right to make changes without further notice to any product herein. Measurement Specialties, Inc. makes no warranty, representation or guarantee regarding the suitability of its product for any particular purpose, nor does Measurement Specialties, Inc. assume any liability arising out of the application or use of any product or circuit and specifically disclaims any and all liability, including without limitation consequential or incidental damages. Typical parameters can and do vary in different applications. All operating parameters must be validated for each customer application by customer's technical experts. Measurement Specialties, Inc. does not convey any license under its patent rights nor the rights of others.