

FIG 1 TEM-110-02-03.0-XX-D SHOWN

© REPRESENTS A CRITICAL DIMENSION.

2. MINIMUM PUSHOUT FORCE FOR TERMINAL, LOCKING CLIP AND WELD TAB: 2.22N [0.50LBF]. 3. MAXIMUM POST HEIGHT VARIATION BETWEEN ANY TWO PINS: 0.13 [.005]

4. TEM PARTS TO BE PACKAGED IN TRAYS UNLESS OTHERWISE SPECIFIED.

TEMS PARTS TO BE PACKAGED IN TAPE & REEL 5. POSITIONS -05 THRU -20 WILL HAVE ONLY ONE SLOT PER SIDE. POSITIONS -25 THRU -40 WILL HAVE TWO SLOTS PER SIDE. POSITIONS -45 THRU -50 WILL HAVE THREE SLOTS PER SIDE.

6. SLOTS ONLY AVAILABLE IN -03.0 LEAD STYLE.

NOTE DELETED.

8. NOTE DELETED.

9. ORDERS WILL BE PACKAGED ACCORDING TO THE SAMTEC PACKAGING EFFICIENCY STANDARDS (SPES) FOUND ON WWW.SAMTEC.COM.

10. ATTACH LABEL -4X2 TO EACH REEL.

TABLE 1				
STACK HEIGHT	"A"	"B"	"C"	"D"
-03.0	5.375 [.2116]	5.610 [.2209]	5.742 [.2261]	2.200 [.0866]
-04.0	6.375 [.2510]	6.610 [.2602]	6.742 [.2654]	3.200 [.1260]
-07.0	9.375 [.3690]	9.610 [.3783]	9.472 [.3729]	6.200 [.2441]

UNLESS OTHERWISE SPECIFIED, DIMENSIONS ARE IN MILLIMETERS. TOLERANCES ARE: DECIMALS ANGLES

INSULATOR: LCP, COLOR: BLACK

-L OPTION ONLY: LCP, COLOR: NATURAL

TERMINAL AND LOCKING CLIP: PHOS BRONZE 510 WELD TAB: BRASS ALLOY 260, FULL HARD

DO NOT SCALE DRAWING

X.X: ±0.3 [.01] X.XX: ±0.13 [.005] X.XXX: ±0.051 [.0020] THIS DOCUMENT CONTAINS CONFIDENTIAL AND PROPRIETARY INFORMATION AND ALL DESIGN. MANUFACTURING, REPRODUCTION, USE, PATENT RIGHTS AND SALES RIGHTS ARE EXPRESSLY RESERVED BY SAMTEC INC. THIS DOCUMENT SHALL NOT BE DISCLOSED, IN WHOLE OR PART. TO ANY LINAUTHORIZED PERSON OR ENTITY NOR REPRODUCED, TRANSFERRED OR INCORPORATED IN ANY OTHER PROJECT IN ANY MANNER WITHOUT THE EXPRESS WRITTEN CONSENT OF SAMTEC, INC.

PROPRIETARY NOTE

SHEET SCALE: 4:1

DESCRIPTION

0.8 mm TIGER EYE MICRO TERMINAL

FAX: 812-948-5047

520 PARK EAST BLVD, NEW ALBANY, IN 47150

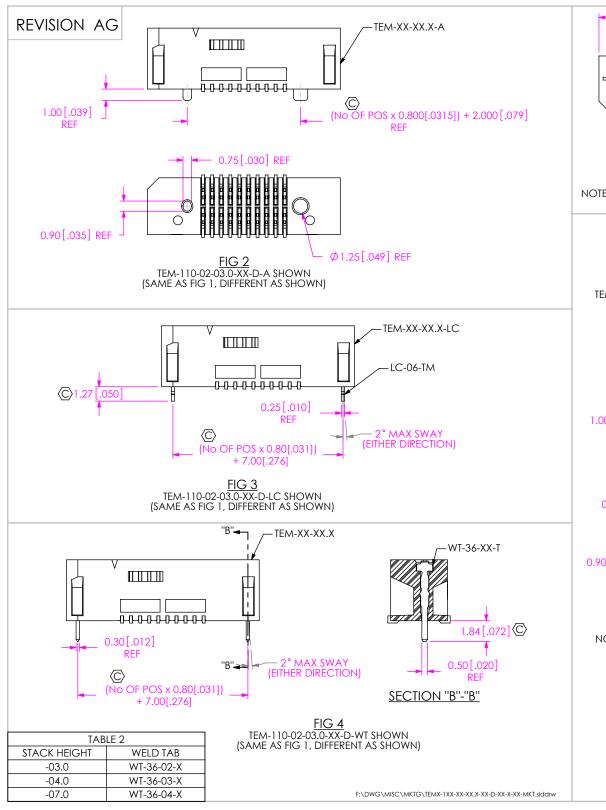
DWG. NO TEMX-1XX-XX-XX.X-XX-D-XX-XX

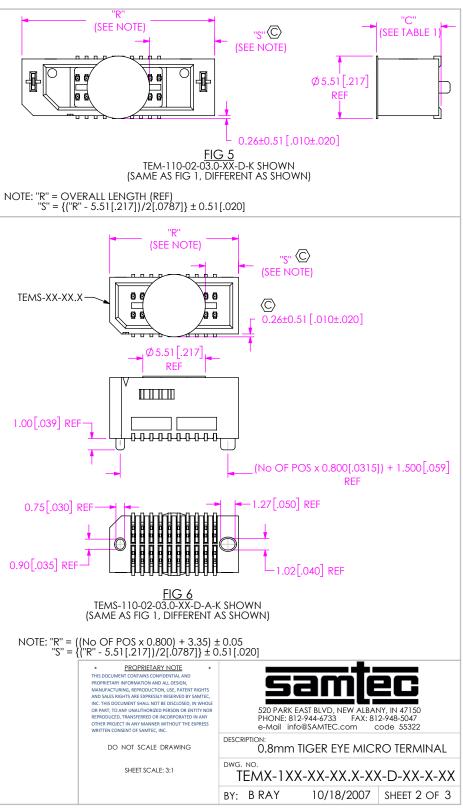
BY: BRAY 10/18/2007 | SHEET 1 OF 3

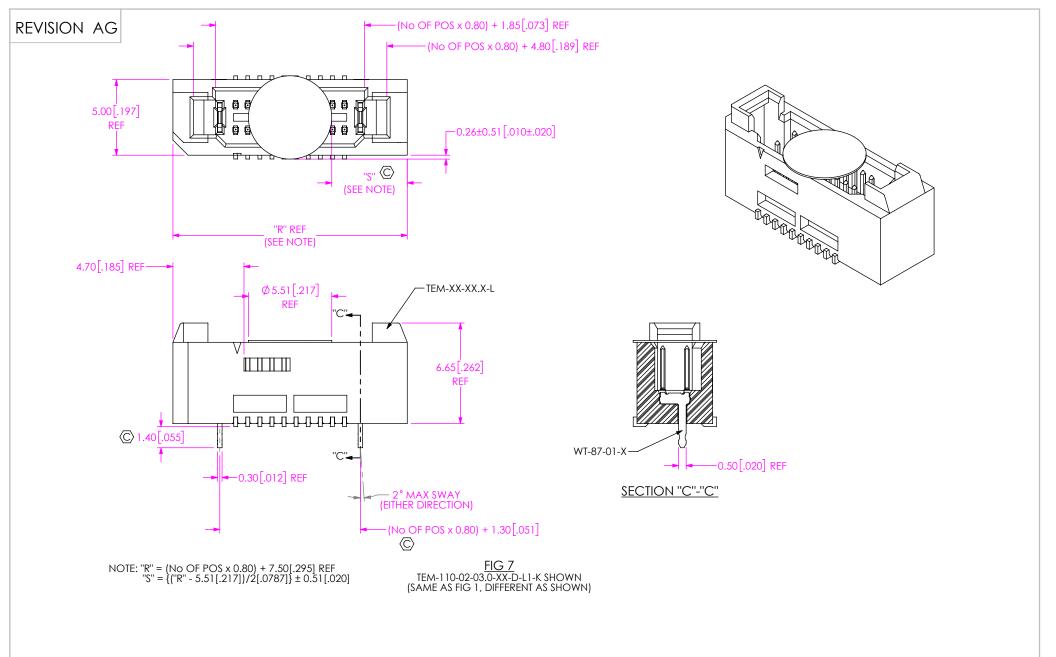
PHONE: 812-944-6733

e-Mail info@SAMTEC.com

F:\DWG\MISC\MKTG\TFMX-1XX-XX-XX-XX-D-XX-X-XX-MKT.slddrw







PROPRIETARY NOTE

THIS DOCUMENT CONTANS CONFIDENTIAL AND PROPRIETARY INFORMATION AND ALL DESIGN, MANUFACTURING, REPRODUCTION, USE, PATENT RIGHTS AND SALES RIGHTS ARE EXPRESSLY RESERVED BY SAMITEC, NC. THIS DOCUMENT SHALL NOT BE DISCLOSED, IN WHOLE OR PART, TO ANY UNAUTHORIZED PERSON OR ENTITY NOR REPRODUCED, TRANSFERRED OR INCORPORATED IN ANY OTHER PROJECT IN ANY MANNER WITHOUT THE EXPRESS WRITTEN CONSENT OF SAMITEC, IN

DO NOT SCALE DRAWING

SHEET SCALE: 4:1



520 PARK EAST BLVD, NEW ALBANY, IN 47150 PHONE: 812-944-6733 FAX: 812-948-5047 e-Mail info@SAMTEC.com code 55322

DESCRIPTION:

0.8mm TIGER EYE MICRO TERMINAL

DWG. NO.

TEMX-1XX-XX-XX.X-XX-D-XX-XX

BY: B RAY 10/18/2007 SHEET 3 OF 3