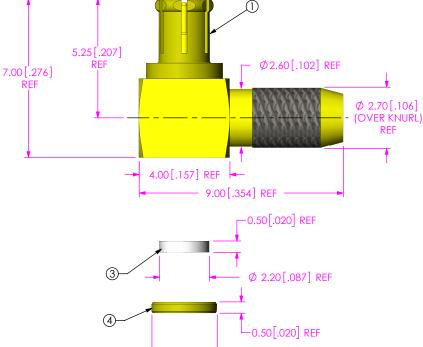


BY: ALVIN W 10/08/2011 SHEET 1 OF 3

DESIGNED & DIMENSIONED IN MILLIMETERS[INCHES]

	TABLE 1			
	ITEM	COMPONENT	-HF	-GF
	1	SUB ASSEMBLY	SUB-GRF7V-P-C-HF-RA-CA3	SUB-GRF7V-P-C-GF-RA-CA3
	2	FERRULE	MCX-FER-001-F	MCX-FER-001-N
	3	INSULATOR	MMCX-INS-001	
	4	CAP	MMCX-CAP-001-F	MMCX-CAP-001-N



REVISION G

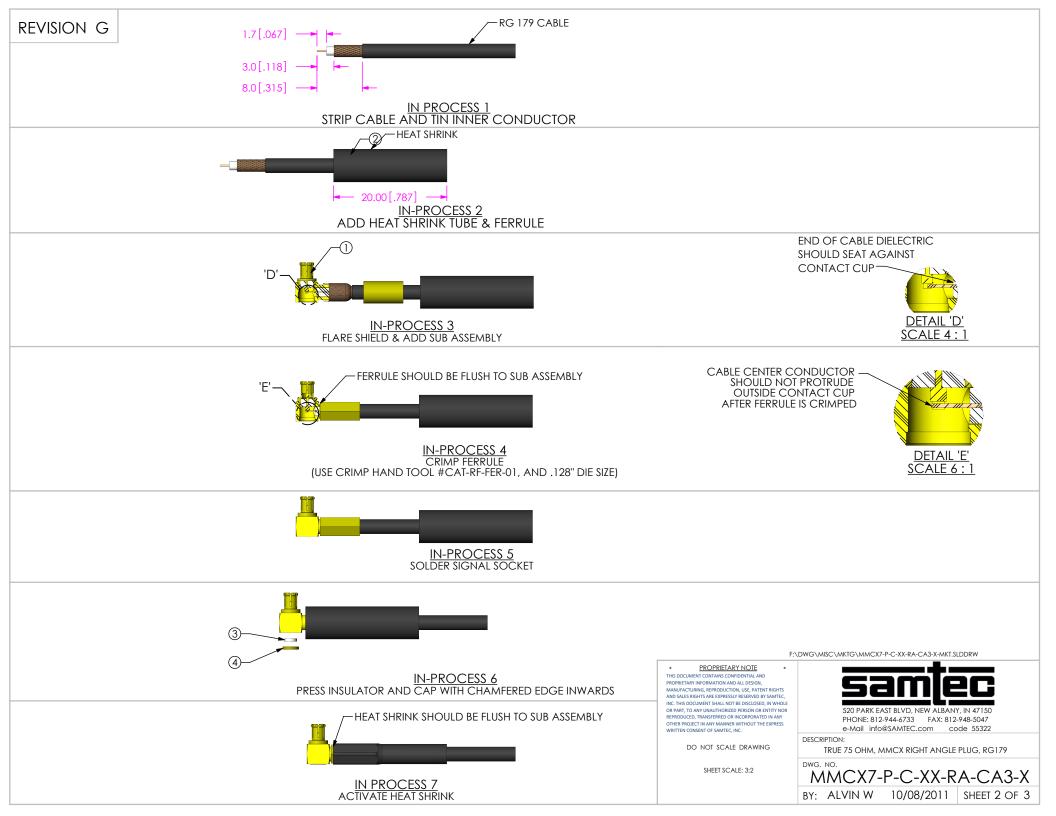
DO NOT SCALE FROM

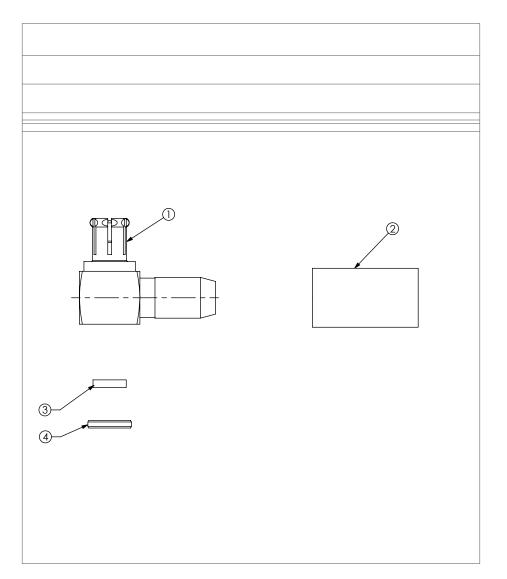
THIS PRINT

NOTES:

1. NOTE DELETED.

2. PRODUCT TO BE PACKAGED PER PRECISION RF SECTION OF PACKAGING MANUAL. 3. NOTE DELETED. Ø 2.88[.113] REF





PACKAGING VIEW MMCX7-P-C-XX-RA-CA3 SHOWN



PROPRIETARY NOTE

SHEET SCALE: 3:2

*